

Separation Distance to Phantom (mm)

DUT

0


Antenna

0




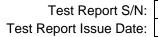
APPENDIX C - SETUP PHOTOS

Figure: 1							
Setup Photo - Body Configuration(Back Side)							
Accessories Shown							
Antenna	Battery	Body	Audio				
n/a	n/a	B1	n/a				
Plot			//	•			
B1-B4			W.				
DUT		BI /	-	4			
A03568							
Phantom							



SAM





45461459 R2.0 21 March 2019

Celltech
Testing and Engineering Services Lab

Figure: 2						
Setup Photo - Body Configuration(Back Side)					Separation Distance	
Accessories Shown					to Phantom (mm)	
Antenna	Battery	Body	Audio	Antenna	DUT	
n/a	n/a	B1	n/a	0	0	
Diet						

Plot
B5
DUT
A03568
Phantom
ELI



Normal View



Close-Up View