



APPENDIX C - SETUP PHOTOS

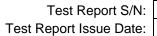
Figure: 1					
Setup Photo - BODY Configuration				Separation Distance to Phantom (mm)	
Plot	DUT Position	Accessory	Phantom	DUT	Antenna
B1	Back	B1	SAM	0	0



Normal View



Close-Up View




45461508 R1.0 22 May 2019



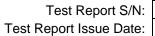
Figure: 2						
Setup Photo - BODY Configuration					Separation Distance to Phantom (mm)	
Plot	DUT Position	Accessory	Phantom	DUT	Antenna	
B2	Back	B2	SAM	0	0	



Normal View



Close-Up View



45461508 R1.0 22 May 2019



Figure: 3						
Setup Photo - BODY Configuration					Separation Distance to	
					Phantom (mm)	
Plot	DUT Position	Accessory	Phantom	DUT	Antenna	
B3,B4	Front	B2	SAM	0	0	



Normal View



Close-Up View