

Test Report S/N: Test Report Issue Date: 45461415 R1.0

18 January 2018

APPENDIX E - PROBE CALIBRATION

Calibration Laboratory of Schmid & Partner Engineering AG Zeughausstrasse 43, 8004 Zurich, Switzerland





S Schweizerischer Kalibrierdienst
C Service suisse d'étalonnage
Servizio svizzero di taratura
Swiss Calibration Service

Accreditation No.: SCS 0108

Certificate No: EX3-3600_Apr17/2

Accredited by the Swiss Accreditation Service (SAS)

The Swiss Accreditation Service is one of the signatories to the EA

Multilateral Agreement for the recognition of calibration certificates

Client Celltech

CALIBRATION CERTIFICATE (Replacement of No: EX3-3600_Apr17)

Object EX3DV4 - SN:3600

Calibration procedure(s) QA CAL-01.v9, QA CAL-12.v9, QA CAL-14.v4, QA CAL-23.v5.

QA CAL-25.v6

Calibration procedure for dosimetric E-field probes

Calibration date: April 27, 2017

This calibration certificate documents the traceability to national standards, which realize the physical units of measurements (SI). The measurements and the uncertainties with confidence probability are given on the following pages and are part of the certificate.

All calibrations have been conducted in the closed laboratory facility: environment temperature (22 ± 3)°C and humidity < 70%.

Calibration Equipment used (M&TE critical for calibration)

Primary Standards	ID	Cal Date (Certificate No.)	Scheduled Calibration
Power meter NRP	SN: 104778	04-Apr-17 (No. 217-02521/02522)	Apr-18
Power sensor NRP-Z91	SN: 103244	04-Apr-17 (No. 217-02521)	Apr-18
Power sensor NRP-Z91	SN: 103245	04-Apr-17 (No. 217-02525)	Apr-18
Reference 20 dB Attenuator	SN: S5277 (20x)	07-Apr-17 (No. 217-02528)	Apr-18
Reference Probe ES3DV2	SN: 3013	31-Dec-16 (No. ES3-3013_Dec16)	Dec-17
DAE4	SN: 660	7-Dec-16 (No. DAE4-660_Dec16)	Dec-17
Secondary Standards	ID	Check Date (in house)	Scheduled Check
Power meter E4419B	SN: GB41293874	06-Apr-16 (in house check Jun-16)	In house check: Jun-18
Power sensor E4412A	SN: MY41498087	06-Apr-16 (in house check Jun-16)	In house check: Jun-18
Power sensor E4412A	SN: 000110210	06-Apr-16 (in house check Jun-16)	In house check: Jun-18
RF generator HP 8648C	SN: US3642U01700	04-Aug-99 (in house check Jun-16)	In house check: Jun-18
Network Analyzer HP 8753E	SN: US37390585	18-Oct-01 (in house check Oct-16)	In house check: Oct-17

Name Function Signature
Calibrated by: Laboratory Technician

Approved by: Katja Pokovic Technical Manager

Issued: October 12, 2017

This calibration certificate shall not be reproduced except in full without written approval of the laboratory.

Certificate No: EX3-3600_Apr17/2

Page 1 of 38

Calibration Laboratory of

Schmid & Partner
Engineering AG
Zeughausstrasse 43, 8004 Zurich, Switzerland





S Schweizerischer Kalibrierdienst
C Service suisse d'étalonnage
Servizio svizzero di taratura
Swiss Calibration Service

Accreditation No.: SCS 0108

Accredited by the Swiss Accreditation Service (SAS)

The Swiss Accreditation Service is one of the signatories to the EA

Multilateral Agreement for the recognition of calibration certificates

Glossary:

TSL tissue simulating liquid NORMx,y,z sensitivity in free space

ConvF sensitivity in TSL / NORMx,y,z
DCP diode compression point

CF crest factor (1/duty_cycle) of the RF signal modulation dependent linearization parameters

Polarization φ φ rotation around probe axis

Polarization 9 9 rotation around an axis that is in the plane normal to probe axis (at measurement center),

i.e., 9 = 0 is normal to probe axis

Connector Angle information used in DASY system to align probe sensor X to the robot coordinate system

Calibration is Performed According to the Following Standards:

 a) IEEE Std 1528-2013, "IEEE Recommended Practice for Determining the Peak Spatial-Averaged Specific Absorption Rate (SAR) in the Human Head from Wireless Communications Devices: Measurement Techniques", June 2013

 b) IEC 62209-1, "Procedure to measure the Specific Absorption Rate (SAR) for hand-held devices used in close proximity to the ear (frequency range of 300 MHz to 3 GHz)", February 2005

c) IEC 62209-2, "Procedure to determine the Specific Absorption Rate (SAR) for wireless communication devices used in close proximity to the human body (frequency range of 30 MHz to 6 GHz)", March 2010

d) KDB 865664, "SAR Measurement Requirements for 100 MHz to 6 GHz"

Methods Applied and Interpretation of Parameters:

- NORMx,y,z: Assessed for E-field polarization θ = 0 (f ≤ 900 MHz in TEM-cell; f > 1800 MHz: R22 waveguide). NORMx,y,z are only intermediate values, i.e., the uncertainties of NORMx,y,z does not affect the E²-field uncertainty inside TSL (see below ConvF).
- NORM(f)x,y,z = NORMx,y,z * frequency_response (see Frequency Response Chart). This linearization is
 implemented in DASY4 software versions later than 4.2. The uncertainty of the frequency response is included
 in the stated uncertainty of ConvF.
- DCPx,y,z: DCP are numerical linearization parameters assessed based on the data of power sweep with CW signal (no uncertainty required). DCP does not depend on frequency nor media.
- PAR: PAR is the Peak to Average Ratio that is not calibrated but determined based on the signal characteristics
- Ax,y,z; Bx,y,z; Cx,y,z; Dx,y,z; VRx,y,z: A, B, C, D are numerical linearization parameters assessed based on the data of power sweep for specific modulation signal. The parameters do not depend on frequency nor media. VR is the maximum calibration range expressed in RMS voltage across the diode.
- ConvF and Boundary Effect Parameters: Assessed in flat phantom using E-field (or Temperature Transfer Standard for f ≤ 800 MHz) and inside waveguide using analytical field distributions based on power measurements for f > 800 MHz. The same setups are used for assessment of the parameters applied for boundary compensation (alpha, depth) of which typical uncertainty values are given. These parameters are used in DASY4 software to improve probe accuracy close to the boundary. The sensitivity in TSL corresponds to NORMx,y,z * ConvF whereby the uncertainty corresponds to that given for ConvF. A frequency dependent ConvF is used in DASY version 4.4 and higher which allows extending the validity from ± 50 MHz to ± 100 MHz.
- Spherical isotropy (3D deviation from isotropy): in a field of low gradients realized using a flat phantom exposed by a patch antenna.
- Sensor Offset: The sensor offset corresponds to the offset of virtual measurement center from the probe tip (on probe axis). No tolerance required.
- Connector Angle: The angle is assessed using the information gained by determining the NORMx (no uncertainty required).

Certificate No: EX3-3600_Apr17/2 Page 2 of 38

Probe EX3DV4

SN:3600

Manufactured:

January 10, 2007

Calibrated:

April 27, 2017

Calibrated for DASY/EASY Systems

(Note: non-compatible with DASY2 system!)

DASY/EASY - Parameters of Probe: EX3DV4 - SN:3600

Basic Calibration Parameters

	Sensor X	Sensor Y	Sensor Z	Unc (k=2)
Norm (μV/(V/m) ²) ^A	0.51	0.49	0.38	± 10.1 %
DCP (mV) ^B	98.2	96.9	98.6	

Modulation Calibration Parameters

UID	Communication System Name		A dB	B dB√μV	С	D dB	VR mV	Unc ^E (k=2)
0	CW	Х	0.0	0.0	1.0	0.00	128.6	±3.3 %
		Υ	0.0	0.0	1.0	_	128.2	
		Z	0.0	0.0	1.0		146.4	

Note: For details on UID parameters see Appendix.

Sensor Model Parameters

	C1	C2	α	T1	T2	Т3	T4	T5	T6
	fF	fF	V ⁻¹	ms.V ⁻²	ms.V⁻¹	ms	V⁻²	V-1	
X	49.47	372.4	36.05	22.00	0.168	5.100	0.000	0.570	1.008
Y	54.90	416.1	36.34	21.28	0.857	5.095	0.049	0.644	1.010
Z	48.84	366.8	35.84	23.15	0.560	5.100	0.322	0.525	1.008

The reported uncertainty of measurement is stated as the standard uncertainty of measurement multiplied by the coverage factor k=2, which for a normal distribution corresponds to a coverage probability of approximately 95%.

^B Numerical linearization parameter: uncertainty not required.

A The uncertainties of Norm X,Y,Z do not affect the E2-field uncertainty inside TSL (see Pages 5 and 6).

E Uncertainty is determined using the max. deviation from linear response applying rectangular distribution and is expressed for the square of the field value.

DASY/EASY - Parameters of Probe: EX3DV4 - SN:3600

Calibration Parameter Determined in Head Tissue Simulating Media

	Relative	Conductivity				Г	Depth ^G	Unc
f (MHz) ^C	Permittivity ^F	(S/m) ^F	ConvF X	ConvF Y	ConvF Z	Alpha ^G	(mm)	(k=2)
150	52.3	0.76	9.58	9.58	9.58	0.00	1.00	± 13.3 %
450	43.5	0.87	9.49	9.49	9.49	0.15	1.20	± 13.3 %
835	41.5	0.90	8.39	8.39	8.39	0.54	0.80	± 12.0 %
900	41.5	0.97	8.25	8.25	8.25	0.47	0.80	± 12.0 %
1640	40.2	1.31	7.34	7.34	7.34	0.29	0.80	± 12.0 %
1810	40.0	1.40	7.08	7.08	7.08	0.31	0.86	± 12.0 %
2450	39.2	1.80	6.44	6.44	6.44	0.31	0.84	± 12.0 %
5250	35.9	4.71	4.55	4.55	4.55	0.35	1.80	± 13.1 %
5600	35.5	5.07	4.25	4.25	4.25	0.40	1.80	± 13.1 %
5750	35.4	5.22	4.31	4.31	4.31	0.40	1.80	± 13.1 %

^c Frequency validity above 300 MHz of \pm 100 MHz only applies for DASY v4.4 and higher (see Page 2), else it is restricted to \pm 50 MHz. The uncertainty is the RSS of the ConvF uncertainty at calibration frequency and the uncertainty for the indicated frequency band. Frequency validity below 300 MHz is \pm 10, 25, 40, 50 and 70 MHz for ConvF assessments at 30, 64, 128, 150 and 220 MHz respectively. Above 5 GHz frequency validity can be extended to \pm 110 MHz.

F At frequencies below 3 GHz, the validity of tissue parameters (ε and σ) can be relaxed to ± 10% if liquid compensation formula is applied to measured SAR values. At frequencies above 3 GHz, the validity of tissue parameters (ε and σ) is restricted to ± 5%. The uncertainty is the RSS of the ConvF uncertainty for indicated target tissue parameters.

^G Alpha/Depth are determined during calibration. SPEAG warrants that the remaining deviation due to the boundary effect after compensation is always less than ± 1% for frequencies below 3 GHz and below ± 2% for frequencies between 3-6 GHz at any distance larger than half the probe tip diameter from the boundary.

DASY/EASY - Parameters of Probe: EX3DV4 - SN:3600

Calibration Parameter Determined in Body Tissue Simulating Media

f (MHz) ^C	Relative Permittivity ^F	Conductivity (S/m) F	ConvF X	ConvF Y	ConvF Z	Alpha ^G	Depth ^G (mm)	Unc (k=2)
150	61.9	0.80	9.25	9.25	9.25	0.00	1.00	± 13.3 %
450	56.7	0.94	9.22	9.22	9.22	0.08	1.20	± 13.3 %
835	55.2	0.97	8.22	8.22	8.22	0.49	0.80	± 12.0 %
900	55.0	1.05	8.13	8.13	8.13	0.45	0.80	± 12.0 %
1640	53.7	1.42	7.33	7.33	7.33	0.33	0.95	± 12.0 %
1810	53.3	1.52	6.83	6.83	6.83	0.45	0.80	± 12.0 %
2450	52.7	1.95	6.56	6.56	6.56	0.31	0.93	± 12.0 %
5250	48.9	5.36	4.18	4.18	4.18	0.40	1.90	± 13.1 %
5600	48.5	5.77	3.55	3.55	3.55	0.45	1.90	± 13.1 %
5750	48.3	5.94	3.72	3.72	3.72	0.50	1.90	± 13.1 %

 $^{^{\}rm C}$ Frequency validity above 300 MHz of \pm 100 MHz only applies for DASY v4.4 and higher (see Page 2), else it is restricted to \pm 50 MHz. The uncertainty is the RSS of the ConvF uncertainty at calibration frequency and the uncertainty for the indicated frequency band. Frequency validity below 300 MHz is \pm 10, 25, 40, 50 and 70 MHz for ConvF assessments at 30, 64, 128, 150 and 220 MHz respectively. Above 5 GHz frequency validity can be extended to \pm 110 MHz.

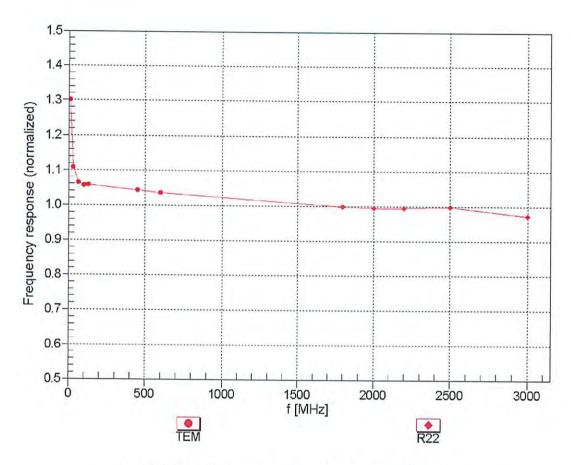
yalidity can be extended to ± 110 MHz.

F At frequencies below 3 GHz, the validity of tissue parameters (ε and σ) can be relaxed to ± 10% if liquid compensation formula is applied to measured SAR values. At frequencies above 3 GHz, the validity of tissue parameters (ε and σ) is restricted to ± 5%. The uncertainty is the RSS of the ConvF uncertainty for indicated target tissue parameters.

the ConvF uncertainty for indicated target tissue parameters.

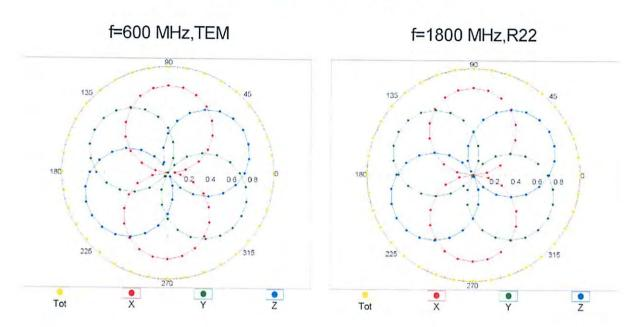
Galpha/Depth are determined during calibration. SPEAG warrants that the remaining deviation due to the boundary effect after compensation is always less than ± 1% for frequencies below 3 GHz and below ± 2% for frequencies between 3-6 GHz at any distance larger than half the probe tip diameter from the boundary.

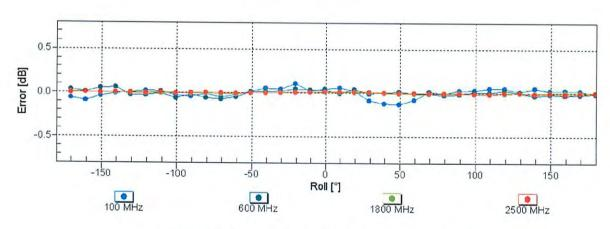
Frequency Response of E-Field (TEM-Cell:ifi110 EXX, Waveguide: R22)



Uncertainty of Frequency Response of E-field: ± 6.3% (k=2)

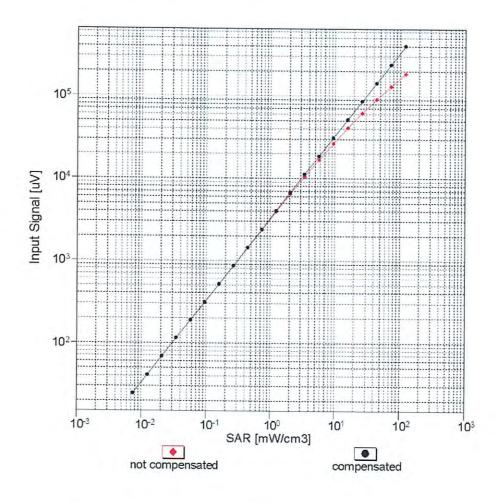
Receiving Pattern (ϕ), $\vartheta = 0^{\circ}$

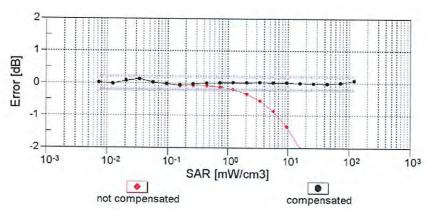




Uncertainty of Axial Isotropy Assessment: ± 0.5% (k=2)

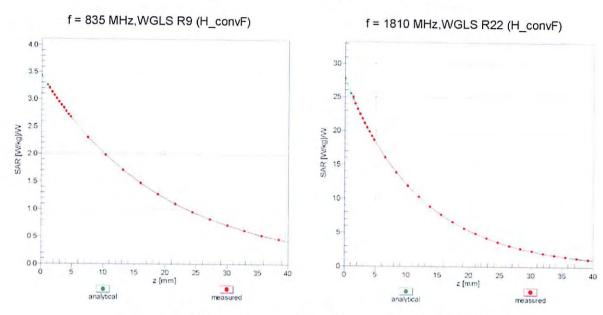
Dynamic Range f(SAR_{head}) (TEM cell , f_{eval}= 1900 MHz)



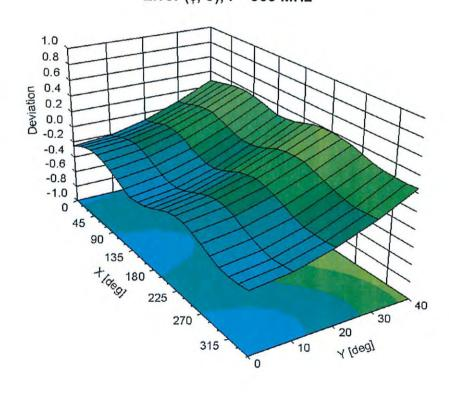


Uncertainty of Linearity Assessment: ± 0.6% (k=2)

Conversion Factor Assessment



Deviation from Isotropy in Liquid Error (φ, θ), f = 900 MHz



EX3DV4- SN:3600 April 27, 2017

DASY/EASY - Parameters of Probe: EX3DV4 - SN:3600

Other Probe Parameters

Sensor Arrangement	Triangular
Connector Angle (°)	69.2
Mechanical Surface Detection Mode	enabled
Optical Surface Detection Mode	disabled
Probe Overall Length	337 mm
Probe Body Diameter	10 mm
Tip Length	9 mm
Tip Diameter	2.5 mm
Probe Tip to Sensor X Calibration Point	1 mm
Probe Tip to Sensor Y Calibration Point	1 mm
Probe Tip to Sensor Z Calibration Point	1 mm
Recommended Measurement Distance from Surface	1.4 mm

Certificate No: EX3-3600_Apr17/2 Page 11 of 38

EX3DV4- SN:3600

April 27, 2017

Appendix: Modulation Calibration Parameters

ÚÍĎ	ix: Modulation Calibration Paral Communication System Name		A	В	С	D	VR	B# and
0.5	Communication System Number		dB	dB√μV		dB	mV	Max Unc ^E (k=2)
0	CW	X	0.00	0.00	1.00	0.00	128.6	± 3.3 %
		Y	0.00	0.00	1.00		128.2	
		Z	0.00	0.00	1.00		146.4	
10010- CAA	SAR Validation (Square, 100ms, 10ms)	Х	4.34	73.25	13.43	10.00	20.0	± 9.6 %
		Υ	6.79	78.69	16.76		20.0	
		Z	10.12	82.86	17.73		20.0	
10011- CAB	UMTS-FDD (WCDMA)	Х	0.98	66.15	14.48	0.00	150.0	± 9.6 %
		<u> Y</u>	0.89	63.71	12.76		150.0	
10010	1555 000 441 100510 4 044 45000 4	Z	0.93	64.83	13.60		150.0	
10012- CAB	IEEE 802.11b WiFi 2.4 GHz (DSSS, 1 Mbps)	X	1.19	63.82	15.12	0.41	150.0	± 9.6 %
		Y	1.16	62.58	13.99		150.0	
40040	1555 000 44 14051 0 1 1005	Z	1.19	63.36	14.64	<u> </u>	150.0	
10013- CAB	IEEE 802.11g WiFi 2.4 GHz (DSSS- OFDM, 6 Mbps)	X	4.92	66.70	17.15	1.46	150.0	± 9.6 %
		Υ	4.96	66.40	16.87		150.0	
10001		Z	4.93	66.65	17.05		150.0	
10021- DAC	GSM-FDD (TDMA, GMSK)	X	100.00	115.56	27.91	9.39	50.0	± 9.6 %
		Y	100.00	119.60	30.60		50.0	
		Z	100.00	118.33	29.81		50.0	
10023- DAC	GPRS-FDD (TDMA, GMSK, TN 0)	Х	100.00	115.20	27.77	9.57	50.0	± 9.6 %
		Υ	100.00	119.42	30.56		50.0	
10001		Z	100.00	118.06	29.73		50.0	
10024- DAC	GPRS-FDD (TDMA, GMSK, TN 0-1)	X	100.00	114.21	26.60	6.56	60.0	± 9.6 %
		Y	100.00	116.79	28.33		60.0	
		Z	100.00	116.13	27.94		60.0	
10025- DAC	EDGE-FDD (TDMA, 8PSK, TN 0)	X	9.92	101.04	41.89	12.57	50.0	± 9.6 %
	· · · · · · · · · · · · · · · · · · ·	Y	4.05	66.92	23.91	<u> </u>	50.0	
40000	EDOE EDD (TDMA ODOK TMO ()	Z	6.25	81.89	32.38		50.0	
10026- DAC	EDGE-FDD (TDMA, 8PSK, TN 0-1)	X	21.43	115.06	41.26	9.56	60.0	± 9.6 %
	<u> </u>	Y	10.93	93.58	32.84		60.0	<u> </u>
40007	ODDO EDD (TDMA OMOK THE 4 6)	Z	16.09	104.92	37.31	4.00	60.0	
10027- DAC	GPRS-FDD (TDMA, GMSK, TN 0-1-2)	X	100.00	114.76	26.24	4.80	80.0	± 9.6 %
		Y	100.00	115.97	27.21		80.0	
10028- DAC	GPRS-FDD (TDMA, GMSK, TN 0-1-2-3)	X	100.00 100.00	116.00 116.29	27.19 26.31	3.55	80.0 100.0	± 9.6 %
<u> </u>	<u> </u>	Y	100.00	116.00	26.54	<u> </u>	100.0	
	<u> </u>	Z	100.00	116.87	26.93	 	100.0	
10029-	EDGE-FDD (TDMA, 8PSK, TN 0-1-2)	X	9.51	93.33	32.37	7.80	80.0	± 9.6 %
DAC	2552 1 55 (1510), (10 51), (10 5-1-2)	Y	7.35	84.46	28.18	7.00	80.0	1 3.0 /0
		Ż	8.87	89.90	30.64		80.0	
10030- CAA	IEEE 802.15.1 Bluetooth (GFSK, DH1)	X	100.00	112.79	25.62	5.30	70.0	± 9.6 %
		Y	100.00	114.82	27.00		70.0	
		Z	100.00	114.42	26.76		70.0	
10031- CAA	IEEE 802.15.1 Bluetooth (GFSK, DH3)	X	100.00	115.72	24.80	1.88	100.0	± 9.6 %
		Y	100.00	113.38	24.09		100.0	
		Z	100.00	115.89	25.18		100.0	

10032-	IEEE 802.15.1 Bluetooth (GFSK, DH5)	Х	100.00	120.41	25.79	1.17	100.0	± 9.6 %
CAA								
		Y	100.00	114.16	23.51		100.0	
40000	IFFE 000 45 4 PL + H /PV4 P 0 POV	Z	100.00	119.12	25.59		100.0	
10033- CAA	IEEE 802.15.1 Bluetooth (PI/4-DQPSK, DH1)	Х	100.00	129.47	35.05	5.30	70.0	± 9.6 %
		Y	18.38	101.08	27.98		70.0	
10024	IEEE 000 45 4 Physical Physics POPON	Z	81.90	124.60	33.79		70.0	
10034- CAA	IEEE 802.15.1 Bluetooth (PI/4-DQPSK, DH3)	X	6.64	87.84	22.13	1.88	100.0	± 9.6 %
		Y	3.00	75.57	17.88		100.0	
10035-	IEEE 802.15.1 Bluetooth (PI/4-DQPSK,	Z	4.74	82.07	20.06	4.4-	100.0	
CAA	DH5)		2.97	77.58	18.32	1.17	100.0	± 9.6 %
		Z	1.90	70.39	15.43		100.0	
10036-	IEEE 802.15.1 Bluetooth (8-DPSK, DH1)	<u>~</u>	2.48	74.29	16.88	5.00	100.0	
CAA	ille ooz. 13.1 Bidelootti (8-DPSK, DR1)		100.00	129.89	35.25	5.30	70.0	± 9.6 %
		Y	27.68	108.02	30.00		70.0	
10037-	IEEE 802.15.1 Bluetooth (8-DPSK, DH3)	Z	100.00	128.17	34.71	4.00	70.0	1000
CAA	ILLE 002.13.1 Diuelouii (6-DPSK, DH3)	X	6.03	86.58	21.70	1.88	100.0	± 9.6 %
		Y	2.87	75.04	17.64		100.0	
10038-	IEEE 802.15.1 Bluetooth (8-DPSK, DH5)	Z	4.39	81.10	19.69		100.0	
CAA	TEEE 802. 13.1 Bluetootti (8-DFSK, DHS)	X	3.02	78.09	18.62	1.17	100.0	± 9.6 %
		Y	1.91	70.64	15.63		100.0	
10039-	CDMA2000 (1xRTT, RC1)	Z	2.51	74.67	17.13		100.0	
CAB	CDIVIAZUUU (TXRTT, RCT)	Х	1.60	69.78	14.71	0.00	150.0	± 9.6 %
		Y	1.37	66.49	13.17		150.0	
10040	10 54 / 10 400 500 / 70144 / 5014 514	Z	1.42	67.90	13.72		150.0	
10042- CAB	IS-54 / IS-136 FDD (TDMA/FDM, PI/4- DQPSK, Halfrate)	Х	100.00	111.15	25.33	7.78	50.0	± 9.6 %
		Υ	100.00	114.74	27.58		50.0	
40044	10.04/514/514 550 500 (50)	Z	100.00	113.75	27.01		50.0	
10044- CAA	IS-91/EIA/TIA-553 FDD (FDMA, FM)	X	0.00	95.22	3.63	0.00	150.0	± 9.6 %
		Υ	0.04	107.19	11.02		150.0	
10010		Z	0.00	92.83	6.31		150.0	
10048- CAA	DECT (TDD, TDMA/FDM, GFSK, Full Slot, 24)	×	184.96	127.11	31.97	13.80	25.0	± 9.6 %
		Υ	100.00	122.15	33.13		25.0	
10010	DECT (TDD TDLLL CTC)	<u> Z</u>	100.00	121.24	32.28		25.0	
10049- CAA	DECT (TDD, TDMA/FDM, GFSK, Double Slot, 12)	×	100.00	114.31	27.52	10.79	40.0	± 9.6 %
		Υ	100.00	119.49	30.89		40.0	
10056-	LIMTS TOD (TO CODIAL 1001)	Z	100.00	117.79	29.83		40.0	
CAA	UMTS-TDD (TD-SCDMA, 1.28 Mcps)	×	100.00	126.62	34.76	9.03	50.0	± 9.6 %
		Y	32.10	107.16	30.32		50.0	
10058-	EDGE EDD (TDMA ODOK THE COS	Z	100.00	125.89	34.80		50.0	
DAC	EDGE-FDD (TDMA, 8PSK, TN 0-1-2-3)	Х	6.41	84.14	27.94	6.55	100.0	± 9.6 %
		Y	5.65	79.23	25.29		100.0	
10059-	IEEE 902 44h WEE: 0 4 OU 12000 5	Z	6.33	82.53	26.93		100.0	
CAB	IEEE 802.11b WiFi 2.4 GHz (DSSS, 2 Mbps)	Х	1.27	65.30	15.95	0.61	110.0	± 9.6 %
		Y	1.22	63.72	14.64		110.0	
10060-	IEEE 900 44h MIEI C 4 OU (DOOR T	Z	1.27	64.75	15.42		110.0	
CAB	IEEE 802.11b WiFi 2.4 GHz (DSSS, 5.5 Mbps)	×	100.00	135.81	35.03	1.30	110.0	± 9.6 %
		_	3.70	84.73	21.19		110.0	
		Z	17.78	108.23	28.29		110.0	

10061- CAB	IEEE 802.11b WiFi 2.4 GHz (DSSS, 11 Mbps)	X	5.86	91.71	26.23	2.04	110.0	± 9.6 %
		Y	3.09	78.72	21.07		110.0	
		Z	4.57	85.89	23.93		110.0	
10062- CAB	IEEE 802.11a/h WiFi 5 GHz (OFDM, 6 Mbps)	X	4.70	66.60	16.49	0.49	100.0	± 9.6 %
		Υ	4.73	66.26	16.20		100.0	
		Z	4.70	66.51	16.37		100.0	
10063- CAB	IEEE 802.11a/h WiFi 5 GHz (OFDM, 9 Mbps)	X	4.73	66.72	16.61	0.72	100.0	± 9.6 %
		Υ	4.76	66.38	16.32		100.0	
		Z	4.72	66.63	16.49		100.0	
10064- CAB	IEEE 802.11a/h WiFi 5 GHz (OFDM, 12 Mbps)	×	5.02	67.01	16.87	0.86	100.0	± 9.6 %
		Y	5.08	66.72	16.60		100.0	
		Z	5.02	66.93	16.75		100.0	
10065- CAB	IEEE 802.11a/h WiFi 5 GHz (OFDM, 18 Mbps)	X	4.90	66.95	17.00	1.21	100.0	± 9.6 %
		Y	4.95	66.67	16.73		100.0	
		Z	4.90	66.88	16.89		100.0	
10066- CAB	IEEE 802.11a/h WiFi 5 GHz (OFDM, 24 Mbps)	X	4.92	67.00	17.19	1.46	100.0	± 9.6 %
		Υ	4.98	66.73	16.92		100.0	
		Z	4.93	66.94	17.09		100.0	
10067- CAB	IEEE 802.11a/h WiFi 5 GHz (OFDM, 36 Mbps)	X	5.22	67.17	17.66	2.04	100.0	± 9.6 %
		Y	5.28	66.89	17.39		100.0	
		Z	5.24	67.15	17.57		100.0	
10068- CAB	IEEE 802.11a/h WiFi 5 GHz (OFDM, 48 Mbps)	X	5.28	67.30	17.94	2.55	100.0	± 9.6 %
		Y	5.37	67.09	17.69		100.0	
		Z	5.30	67.28	17.85		100.0	
10069- CAB	IEEE 802.11a/h WiFi 5 GHz (OFDM, 54 Mbps)	X	5.36	67.28	18.12	2.67	100.0	± 9.6 %
		Y	5.45	67.04	17.86		100.0	
		Ż	5.39	67.27	18.04		100.0	
10071- CAB	IEEE 802.11g WiFi 2.4 GHz (DSSS/OFDM, 9 Mbps)	X	5.02	66.82	17.49	1.99	100.0	± 9.6 %
	(2000:0:2:::,0:::::50)	TY	5.07	66.54	17.22		100.0	
		Ż	5.04	66.80	17.40		100.0	<u> </u>
10072- CAB	IEEE 802.11g WiFi 2.4 GHz (DSSS/OFDM, 12 Mbps)	X	5.01	67.20	17.75	2.30	100.0	± 9.6 %
	(3000.0.0.0.0.0.0.0.0.0.0.0.0.0.0.0.0.0.	Y	5.08	66.93	17.47		100.0	
		Ż	5.04	67.19	17.66		100.0	
10073- CAB	IEEE 802.11g WiFi 2.4 GHz (DSSS/OFDM, 18 Mbps)	X	5.08	67.40	18.12	2.83	100.0	± 9.6 %
		Υ	5.15	67.13	17.83		100.0	
		Z	5.12	67.41	18.04		100.0	
10074- CAB	IEEE 802.11g WiFi 2.4 GHz (DSSS/OFDM, 24 Mbps)	Х	5.06	67.32	18.30	3.30	100.0	± 9.6 %
		Y	5.14	67.07	18.03		100.0	<u> </u>
		Z	5.12	67.36	18.24		100.0	
10075- CAB	IEEE 802.11g WiFi 2.4 GHz (DSSS/OFDM, 36 Mbps)	Х	5.11	67.49	18.67	3.82	90.0	± 9.6 %
		Y	5.21	67.31	18.42		90.0	
-		Z	5.18	67.57	18.61		90.0	
10076- CAB	IEEE 802.11g WiFi 2.4 GHz (DSSS/OFDM, 48 Mbps)	Х	5.11	67.25	18.78	4.15	90.0	± 9.6 %
		Y	5.21	67.06	18.51		90.0	İ
		Z	5.19	67.36	18.74		90.0	
	IEEE 000 44~ \MIE: 0 4 CH-	X	5.13	67.31	18.88	4.30	90.0	± 9.6 %
10077- CAB	IEEE 802.11g WiFi 2.4 GHz (DSSS/OFDM, 54 Mbps)	^						
10077- CAB	(DSSS/OFDM, 54 Mbps)	Y	5.23	67.11	18.60	-	90.0	

EX3DV4- SN:3600 April 27, 2017

10081- CAB	CDMA2000 (1xRTT, RC3)	Х	0.79	64.69	11.87	0.00	150.0	± 9.6 %
		Y	0.74	62.88	10.84		150.0	
		Z	0.74	63.63	11.17	<u> </u>	150.0	
10082- CAB	IS-54 / IS-136 FDD (TDMA/FDM, PI/4- DQPSK, Fulirate)	Х	0.87	60.00	4.88	4.77	80.0	± 9.6 %
		ΙÝ	0.98	60.00	5.43		80.0	
		Z	0.98	60.00	5.33		80.0	
10090- DAC	GPRS-FDD (TDMA, GMSK, TN 0-4)	Х	100.00	114.25	26.64	6.56	60.0	± 9.6 %
		Y	100.00	116.84	28.38		60.0	
		Z	100.00	116.18	27.98		60.0	
10097- CAB	UMTS-FDD (HSDPA)	X	1.77	66.86	15.19	0.00	150.0	± 9.6 %
		Y	1.66	65.10	14.06		150.0	
		Z	1.72	66.07	14.64		150.0	
10098- CAB	UMTS-FDD (HSUPA, Subtest 2)	Х	1.74	66.81	15.15	0.00	150.0	± 9.6 %
		Y	1.62	65.02	14.00		150.0	
		Z	1.68	66.00	14.60		150.0	
10099- DAC	EDGE-FDD (TDMA, 8PSK, TN 0-4)	X	21.77	115.42	41.36	9.56	60.0	± 9.6 %
		Y	10.99	93.70	32.88		60.0	
		Z	16.24	105.11	37.37		60.0	
10100- CAD	LTE-FDD (SC-FDMA, 100% RB, 20 MHz, QPSK)	X	3.06	69.68	16.31	0.00	150.0	± 9.6 %
		Y	2.87	68.12	15.32		150.0	
10101		Z	2.94	68.91	15.86		150.0	-
10101- CAD	LTE-FDD (SC-FDMA, 100% RB, 20 MHz, 16-QAM)	X	3.22	67.20	15.71	0.00	150.0	± 9.6 %
		Υ	3.16	66.42	15.11		150.0	
		Z	3.17	66.83	15.43		150.0	
10102- CAD	LTE-FDD (SC-FDMA, 100% RB, 20 MHz, 64-QAM)	Х	3.33	67.18	15.81	0.00	150.0	± 9.6 %
		Y	3.28	66.45	15.25		150.0	
		Z	3.28	66.84	15.55		150.0	
10103- CAD	LTE-TDD (SC-FDMA, 100% RB, 20 MHz, QPSK)	X	7.53	78.63	21.76	3.98	65.0	± 9.6 %
		Y	7.21	76.77	20.79		65.0	
		Z	7.93	78.90	21.74		65.0	
10104- CAD	LTE-TDD (SC-FDMA, 100% RB, 20 MHz, 16-QAM)	Х	7.28	76.36	21.68	3.98	65.0	± 9.6 %
		Υ	7.04	74.69	20.73		65.0	
		z	7.36	75.96	21.36		65.0	
10105- CAD	LTE-TDD (SC-FDMA, 100% RB, 20 MHz, 64-QAM)	X	6.49	74.01	20.98	3.98	65.0	± 9.6 %
	 	Υ	6.79	73.93	20.72		65.0	
40400	LITE EDD (OR THE LITE	Z	7.19	75.46	21.47		65.0	
10108- CAE	LTE-FDD (SC-FDMA, 100% RB, 10 MHz, QPSK)	X	2.67	68.90	16.12	0.00	150.0	± 9.6 %
		Υ	2.54	67.35	15.10		150.0	
40465		Z	2.58	68.13	15.65		150.0	
10109- CAE	LTE-FDD (SC-FDMA, 100% RB, 10 MHz, 16-QAM)	X	2.88	66.99	15.58	0.00	150.0	± 9.6 %
		Y	2.83	66.10	14.94		150.0	
40440	LTE FDD (00 TTT)	Z	2.83	66.57	15.27		150.0	·
10110- CAE	LTE-FDD (SC-FDMA, 100% RB, 5 MHz, QPSK)	X	2.17	67.95	15.70	0.00	150.0	± 9.6 %
	1	Y	2.06	66.30	14.62		150.0	
								
40444		Z	2.09	67.13	15.17		150.0	
10111- CAE	LTE-FDD (SC-FDMA, 100% RB, 5 MHz, 16-QAM)	X		67.13 67.58	15.17 15.76	0.00	150.0 150.0	± 9.6 %
	LTE-FDD (SC-FDMA, 100% RB, 5 MHz, 16-QAM)	Z	2.09			0.00		± 9.6 %

10112-	LTE-FDD (SC-FDMA, 100% RB, 10	X	3.00	66.99	15.65	0.00	150.0	+069/
CAE	MHz, 64-QAM)	^	3.00	00.55	15.05	0.00	150.0	± 9.6 %
		Υ	2.96	66.16	15.05		150.0	
		Z	2.96	66.61	15.36		150.0	
10113- CAE	LTE-FDD (SC-FDMA, 100% RB, 5 MHz, 64-QAM)	X	2.72	67.73	15.90	0.00	150.0	± 9.6 %
		Y	2.65	66.58	15.19		150.0	
40444		Z	2.67	67.25	15.55		150.0	
10114- CAB	IEEE 802.11n (HT Greenfield, 13.5 Mbps, BPSK)	Х	5.13	67.06	16.34	0.00	150.0	± 9.6 %
	<u> </u>	Y	5.13 5.11	66.71 66.94	16.03 16.21		150.0	
10115- CAB	IEEE 802.11n (HT Greenfield, 81 Mbps, 16-QAM)	X	5.43	67.23	16.44	0.00	150.0 150.0	± 9.6 %
		Y	5.49	67.04	16.22		150.0	
		Ζ	5.41	67.11	16.31		150.0	
10116- CAB	IEEE 802.11n (HT Greenfield, 135 Mbps, 64-QAM)	Х	5.23	67.27	16.37	0.00	150.0	± 9.6 %
		Υ	5.24	66.95	16.08		150.0	
		Z	5.21	67.13	16.24		150.0	
10117- CAB	IEEE 802.11n (HT Mixed, 13.5 Mbps, BPSK)	X	5.10	66.94	16.30	0.00	150.0	± 9.6 %
		Y	5.12	66.66	16.03		150.0	
40440	1555 000 44= (UTA6:+ 04 Mb 40	Z	5.08	66.82	16.16	0.00	150.0	
10118- CAB	IEEE 802.11n (HT Mixed, 81 Mbps, 16-QAM)	X	5.52	67.44	16.55	0.00	150.0	± 9.6 %
		Y	5.56	67.20	16.31		150.0	
10119-	IEEE 802.11n (HT Mixed, 135 Mbps, 64-	Z	5.49 5.20	67.31 67.20	16.42	0.00	150.0	+06%
CAB	QAM)				16.35	0.00	150.0	± 9.6 %
		Z	5.22 5.18	66.89 67.08	16.06 16.22		150.0 150.0	
10140- CAD	LTE-FDD (SC-FDMA, 100% RB, 15 MHz, 16-QAM)	X	3.36	67.19	15.74	0.00	150.0	± 9.6 %
O/ ND	10 30 117)	Y	3.32	66.47	15.19		150.0	
		Ż	3.32	66.85	15.48		150.0	
10141- CAD	LTE-FDD (SC-FDMA, 100% RB, 15 MHz, 64-QAM)	X	3.49	67.29	15.91	0.00	150.0	± 9.6 %
-		Υ	3.45	66.59	15.38		150.0	
		Z	3.45	66.97	15.66		150.0	
10142- CAD	LTE-FDD (SC-FDMA, 100% RB, 3 MHz, QPSK)	X	1.94	67.79	15.30	0.00	150.0	± 9.6 %
		Υ	1.83	65.97	14.20		150.0	
10143- CAD	LTE-FDD (SC-FDMA, 100% RB, 3 MHz, 16-QAM)	X	1.85 2.40	66.87 68.10	14.71 15.40	0.00	150.0 150.0	± 9.6 %
<u> </u>	15 Sp urij	Y	2.30	66.60	14.59	 	150.0	
		Z	2.32	67.42	14.94		150.0	
10144- CAD	LTE-FDD (SC-FDMA, 100% RB, 3 MHz, 64-QAM)	X	2.22	66.14	13.96	0.00	150.0	± 9.6 %
		Υ	2.18	65.11	13.40		150.0	
		Z	2.16	65.61	13.57		150.0	
10145- CAE	LTE-FDD (SC-FDMA, 100% RB, 1.4 MHz, QPSK)	X	1.20	64.54	11.58	0.00	150.0	± 9.6 %
		Y	1.20	63.64	11.28		150.0	
10146-	LTE-FDD (SC-FDMA, 100% RB, 1.4	X	1.15 2.00	63.81 66.51	11.07 12.15	0.00	150.0 150.0	± 9.6 %
CAE	MHz, 16-QAM)				4	ļ	1====	
		Y	2.20	66.98	12.79		150.0	
10147	LTE EDD (SC EDMA 4009/ PD 4.4	Z	1.94 2.35	65.93 68.52	11.72 13.24	0.00	150.0 150.0	± 9.6 %
10147- CAE	LTE-FDD (SC-FDMA, 100% RB, 1.4 MHz, 64-QAM)					0.00		1 9.0 %
 _	 	Y	2.55	68.94	13.87		150.0	
		Z	2.24	67.67	12.70	L	150.0	l

10149- CAD	LTE-FDD (SC-FDMA, 50% RB, 20 MHz, 16-QAM)	X	2.88	67.04	15.63	0.00	150.0	± 9.6 %
		Y	2.83	66.15	14.98	 	150.0	
		Ż	2.84	66.62	15.31		150.0	<u> </u>
10150- CAD	LTE-FDD (SC-FDMA, 50% RB, 20 MHz, 64-QAM)	X	3.01	67.04	15.69	0.00	150.0	± 9.6 %
		Υ	2.96	66.20	15.08		150.0	
		Z	2.96	66.66	15.40		150.0	
10151- CAD	LTE-TDD (SC-FDMA, 50% RB, 20 MHz, QPSK)	Х	8.73	82.80	23.45	3.98	65.0	± 9.6 %
		Υ	7.53	78.91	21.73		65.0	
		Z	8.49	81.56	22.84		65.0	
10152- CAD	LTE-TDD (SC-FDMA, 50% RB, 20 MHz, 16-QAM)	Х	6.88	76.62	21.52	3.98	65.0	± 9.6 %
		Υ	6.57	74.62	20.46		65.0	
10170		Z	6.93	76.10	21.14		65.0	
10153- CAD	LTE-TDD (SC-FDMA, 50% RB, 20 MHz, 64-QAM)	×	7.30	77.59	22.28	3.98	65.0	± 9.6 %
		Y	6.97	75.60	21.25		65.0	
40451		Z	7.37	77.12	21.93		65.0	
10154- CAE	LTE-FDD (SC-FDMA, 50% RB, 10 MHz, QPSK)	×	2.21	68.31	15.93	0.00	150.0	± 9.6 %
		Υ	2.10	66.64	14.84		150.0	
40455		Z	2.13	67.47	15.39		150.0	
10155- CAE	LTE-FDD (SC-FDMA, 50% RB, 10 MHz, 16-QAM)	×	2.57	67.59	15.77	0.00	150.0	± 9.6 %
		Y	2.50	66.37	15.01		150.0	
10170		Z	2.51	67.06	15.40		150.0	
10156- CAE	LTE-FDD (SC-FDMA, 50% RB, 5 MHz, QPSK)	Х	1.78	67.76	15.05	0.00	150.0	±9.6 %
		Υ	1.67	65.83	13.92		150.0	
		Z	1.69	66.74	14.41		150.0	
10157- CAE	LTE-FDD (SC-FDMA, 50% RB, 5 MHz, 16-QAM)	X	2.04	66.56	13.93	0.00	150.0	± 9.6 %
		Υ	1.98	65.30	13.29	_	150.0	
		Z	1.97	65.89	13.47		150.0	
10158- CAE	LTE-FDD (SC-FDMA, 50% RB, 10 MHz, 64-QAM)	X	2.73	67.79	15.94	0.00	150.0	± 9.6 %
		Υ	2.66	66.63	15.23		150.0	
		Z	2.67	67.30	15.59		150.0	
10159- CAE	LTE-FDD (SC-FDMA, 50% RB, 5 MHz, 64-QAM)	Х	2.14	66.97	14.19	0.00	150.0	± 9.6 %
		Υ	2.08	65.69	13.56		150.0	
40400		Z	2.07	66.29	13.74		150.0	
10160- CAD	LTE-FDD (SC-FDMA, 50% RB, 15 MHz, QPSK)	X	2.70	68.08	15.96	0.00	150.0	± 9.6 %
		Υ	2.59	66.76	15.07		150.0	
40404	LTC CDD (00 TTC)	Z	2.62	67.46	15.55		150.0	
10161- CAD	LTE-FDD (SC-FDMA, 50% RB, 15 MHz, 16-QAM)	Х	2.90	66.96	15.61	0.00	150.0	± 9.6 %
		Υ	2.86	66.09	15.00		150.0	
10100	LTC CDD (00 CD)	Z	2.86	66.57	15.31		150.0	
10162- CAD	LTE-FDD (SC-FDMA, 50% RB, 15 MHz, 64-QAM)	X	3.01	67.11	15.72	0.00	150.0	± 9.6 %
		Y	2.97	66.22	15.11		150.0	
10166-	LITE EDD (SC EDMA 500) DD 4 4 500	Z	2.97	66.73	15.43		150.0	
CAE	LTE-FDD (SC-FDMA, 50% RB, 1.4 MHz, QPSK)	X	3.58 	69.08	18.90	3.01	150.0	± 9.6 %
		Υ	3.66	68.62	18.52		150.0	
10167	LTE EDD (00 ED) (1	Z	3.57	68.93	18.72		150.0	
10167- CAE	LTE-FDD (SC-FDMA, 50% RB, 1.4 MHz, 16-QAM)	Х	4.32	71.62	19.24	3.01	150.0	± 9.6 %
		Υ	4.44	71.05	18.84		150.0	
		Z	4.33					

10168- CAE	LTE-FDD (SC-FDMA, 50% RB, 1.4 MHz, 64-QAM)	Х	4.72	73.57	20.43	3.01	150.0	± 9.6 %
		Y	4.88	73.09	20.10		150.0	
		Z	4.77	73.65	20.36		150.0	
10169- CAD	LTE-FDD (SC-FDMA, 1 RB, 20 MHz, QPSK)	X	2.98	68.46	18.63	3.01	150.0	± 9.6 %
		Υ	3.13	68.48	18.40		150.0	
		Z	2.99	68.40	18.47		150.0	
10170- CAD	LTE-FDD (SC-FDMA, 1 RB, 20 MHz, 16-QAM)	X	3.89	73.35	20.55	3.01	150.0	± 9.6 %
		Y	4.19	73.57	20.42		150.0	
10171	1.75 5DD (00 5D144 4 5D 00 4 1)	Z	3.99	73.62	20.53		150.0	
10171- AAD	LTE-FDD (SC-FDMA, 1 RB, 20 MHz, 64-QAM)	X	3.31	69.97	18.14	3.01	150.0	± 9.6 %
		Y	3.49	69.74	17.80		150.0	
40470	LITE TOD (OO FOLM) A DD COAN	Z	3.34	69.93	17.97		150.0	
10172- CAD	LTE-TDD (SC-FDMA, 1 RB, 20 MHz, QPSK)	X	11.55	97.77	31.19	6.02	65.0	± 9.6 %
		Υ	11.40	94.31	29.41		65.0	<u> </u>
40450	LITE TOD (OO FOLK)	Z	16.01	102.73	32.36	ļ <u>.</u>	65.0	
10173- CAD	LTE-TDD (SC-FDMA, 1 RB, 20 MHz, 16-QAM)	X	32.34	112.09	33.30	6.02	65.0	± 9.6 %
		Υ	19.08	99.88	29.45		65.0	
		Z	28.90	108.74	32.12	_	65.0	
10174- CAD	LTE-TDD (SC-FDMA, 1 RB, 20 MHz, 64-QAM)	×	19.17 	101.17	29.63	6.02	65.0	± 9.6 %
		Υ	12.62	91.53	26.38		65.0	
		Z	23.83	103.74	30.12		65.0	
10175- CAE	LTE-FDD (SC-FDMA, 1 RB, 10 MHz, QPSK)	X	2.95	68.20	18.41	3.01	150.0	± 9.6 %
		Υ	3.09	68.16	18.15		150.0	
		Z	2.96	68.12	18.23		150.0	
10176- CAE	LTE-FDD (SC-FDMA, 1 RB, 10 MHz, 16-QAM)	X	3.90	73.37	20.56	3.01	150.0	± 9.6 %
		~	4.19	73.59	20.43		150.0	
		Z	3.99	73.64	20.54		150.0	
10177- CAG	LTE-FDD (SC-FDMA, 1 RB, 5 MHz, QPSK)	X	2.97	68.33	18.49	3.01	150.0	± 9.6 %
		Υ	3.12	68.32	18.26		150.0	
		Z	2.98	68.26	18.32		150.0	
10178- CAE	LTE-FDD (SC-FDMA, 1 RB, 5 MHz, 16-QAM)	X	3.86	73.19	20.45	3.01	150.0	± 9.6 %
		Υ	4.14	73.34	20.29		150.0	
		Z	3.96	73.44	20.43		150.0	
10179- CAE	LTE-FDD (SC-FDMA, 1 RB, 10 MHz, 64-QAM)	×	3.57	71.58	19.23	3.01	150.0	± 9.6 %
		Y	3.79	71.47	18.95		150.0	
		Z	3.63	71.65	19.12		150.0	
10180- CAE	LTE-FDD (SC-FDMA, 1 RB, 5 MHz, 64-QAM)	×	3.30	69.91	18.10	3.01	150.0	± 9.6 %
		Y	3.48	69.66	17.74		150.0	
		Z	3.33	69.86	17.92		150.0	
10181- CAD	LTE-FDD (SC-FDMA, 1 RB, 15 MHz, QPSK)	×	2.96	68.32	18.49	3.01	150.0	± 9.6 %
		Y	3.11	68.30	18.25		150.0	
		Z	2.98	68.24	18.31		150.0	
10182- CAD	LTE-FDD (SC-FDMA, 1 RB, 15 MHz, 16-QAM)	×	3.86	73.17	20.44	3.01	150.0	± 9.6 %
		Υ	4.14	73.32	20.28		150.0	
		Z	3.95	73.42	20.42		150.0	
10183- AAC	LTE-FDD (SC-FDMA, 1 RB, 15 MHz, 64-QAM)	X	3.29	69.89	18.09	3.01	150.0	± 9.6 %
		Υ	3.47	69.64	17.73		150.0	
		Z	3.32	69.84	17.91		150.0	

10184-	LTE-FDD (SC-FDMA, 1 RB, 3 MHz,	X	2.97	68.36	18.51	3.01	150.0	± 9.6 %
CAD	QPSK)						'55.5	- 5.5 %
		Υ	3.12	68.35	18.27		150.0	
40405		Z	2.99	68.28	18.34		150.0	
10185- CAD	LTE-FDD (SC-FDMA, 1 RB, 3 MHz, 16-QAM)	X	3.87	73.23	20.48	3.01	150.0	± 9.6 %
		Y	4.16	73.38	20.32		150.0	
40400	LTE FDD (OG FD) (A C DD G)	Z	3.97	73.49	20.45		150.0	
10186- AAD	LTE-FDD (SC-FDMA, 1 RB, 3 MHz, 64- QAM)	X	3.31	69.95	18.12	3.01	150.0	± 9.6 %
		Y	3.49	69.69	17.76		150.0	
10187-	LTE-FDD (SC-FDMA, 1 RB, 1.4 MHz,	Z	2.98	69.90	17.95		150.0	
CAE	QPSK)	Y		68.40	18.56	3.01	150.0	± 9.6 %
		Z	3.13 3.00	68.38	18.32	<u> </u>	150.0	
10188-	LTE-FDD (SC-FDMA, 1 RB, 1.4 MHz,	Z	3.97	68.33 73.76	18.40	204	150.0	
CAE	16-QAM)	Y			20.80	3.01	150.0	± 9.6 %
		Z	4.29	74.05	20.71	<u> </u>	150.0	
10189-	LTE-FDD (SC-FDMA, 1 RB, 1.4 MHz,	Z	4.08 3.37	74.08	20.80	2.04	150.0	1000
AAE	64-QAM)	^ Y		70.31	18.37	3.01	150.0	± 9.6 %
		Z	3.56	70.09	18.03	ļ	150.0	
10193-	IEEE 802.11n (HT Greenfield, 6.5 Mbps,	X	3.41 4.53	70.28	18.20	0.00	150.0	
CAB	BPSK)			66.46	16.04	0.00	150.0	± 9.6 %
		Y	4.54	66.08	15.74	ļ	150.0	
10194-	IEEE 802.11n (HT Greenfield, 39 Mbps,	X	4.51	66.32	15.89		150.0	
CAB	16-QAM)		4.70	66.77	16.16	0.00	150.0	± 9.6 %
		Y	4.72	66.42	15.86		150.0	
10195-	IEEE 902 11p /UT Crossfold C5 Mb.	Z	4.68	66.64	16.02		150.0	
CAB	IEEE 802.11n (HT Greenfield, 65 Mbps, 64-QAM)	X	4.74	66.81	16.18	0.00	150.0	± 9.6 %
		Y	4.77	66.45	15.88		150.0	
10196-	IEEE 802.11n (HT Mixed, 6.5 Mbps,	Z	4.72	66.67	16.04		150.0	
CAB	BPSK)	X	4.53	66.52	16.06	0.00	150.0	± 9.6 %
		Y	4.55	66.16	15.76		150.0	
10197-	IEEE 000 445 (UTANICAL COAN)	Z	4.51	66.38	15.91		150.0	
CAB	IEEE 802.11n (HT Mixed, 39 Mbps, 16-QAM)	X	4.71	66.80	16.17	0.00	150.0	± 9.6 %
		Υ	4.74	66.44	15.87		150.0	
10198-	IEEE 802.11n (HT Mixed, 65 Mbps, 64-	<u>Z</u>	4.69	66.66	16.03		150.0	
CAB	QAM)	X	4.74	66.82	16.19	0.00	150.0	± 9.6 %
	 	Y	4.77	66.46	15.89		150.0	
10219-	IEEE 802.11n (HT Mixed, 7.2 Mbps,	Z	4.72	66.69	16.05		150.0	
CAB	BPSK)	X	4.48	66.53	16.01	0.00	150.0	± 9.6 %
		Y	4.50	66.15	15.72		150.0	
10220-	IEEE 802.11n (HT Mixed, 43.3 Mbps, 16-	Z	4.46	66.39	15.87		150.0	
CAB	QAM)	X	4.71	66.77	16.16	0.00	150.0	± 9.6 %
		Y	4.74	66.43	15.87		150.0	
10221-	IEEE 802.11n (HT Mixed, 72.2 Mbps, 64-	X	4.69	66.63	16.02		150.0	
CAB	QAM)		4.75	66.75	16.18	0.00	150.0	± 9.6 %
		Y	4.78	66.41	15.88		150.0	
10222-	IEEE 802.11n (HT Mixed, 15 Mbps,	Z	4.73	66.62	16.04		150.0	
CAB	BPSK)	X	5.08	66.95	16.29	0.00	150.0	± 9.6 %
		Υ	5.10	66.67	16.02		150.0	
	<u> </u>	Ζ	5.06	66.82	16.16		150.0	

10223- CAB	IEEE 802.11n (HT Mixed, 90 Mbps, 16-QAM)	Х	5.38	67.15	16.42	0.00	150.0	± 9.6 %
		Y	5.42	66.92	16.18		150.0	
		Ż	5.36	67.04	16.29		150.0	
10224- CAB	IEEE 802.11n (HT Mixed, 150 Mbps, 64-QAM)	X	5.12	67.06	16.27	0.00	150.0	± 9.6 %
		Y	5.14	66.77	16.00		150.0	
		Z	5.10	66.93	16.14		150.0	i
10225- CAB	UMTS-FDD (HSPA+)	X	2.79	65.81	15.12	0.00	150.0	± 9.6 %
		Υ	2.77	65.08	14.64		150.0	
		Z	2.76	65.50	14.85		150.0	
10226- CAA	LTE-TDD (SC-FDMA, 1 RB, 1.4 MHz, 16-QAM)	X	35.68	114.09	33.94	6.02	65.0	± 9.6 %
		Y	20.60	101.42	30.01		65.0	
40007	LTE TOD (OO FOLM) 4 DD 4 AAA!!	Z	31.84	110.68	32.75		65.0	
10227- CAA	LTE-TDD (SC-FDMA, 1 RB, 1.4 MHz, 64-QAM)	X	31.15	109.62	32.04	6.02	65.0	± 9.6 %
		Y	18.77	98.35	28.54		65.0	
40000	LITE TOD (OO EDIA) A DO A CONTROL	Z	28.39	106.83	31.05		65.0	
10228- CAA	LTE-TDD (SC-FDMA, 1 RB, 1.4 MHz, QPSK)	X	20.06	109.32	34.77	6.02	65.0	± 9.6 %
		Y	13.21	97.68	30.60		65.0	
10000	1	Z	17.58	104.98	33.12		65.0	
10229- CAB	LTE-TDD (SC-FDMA, 1 RB, 3 MHz, 16-QAM)	X	32.55	112.18	33.33	6.02	65.0	± 9.6 %
		_	19.22	99.99	29.50		65.0	
40000	175 TDD (00 50144 4 DD 0144 04	Z	29.11	108.85	32.16		65.0	
10230- CAB	LTE-TDD (SC-FDMA, 1 RB, 3 MHz, 64-QAM)	X	28.53	107.93	31.50	6.02	65.0	± 9.6 %
		Υ	17.56	97.07	28.07		65.0	<u> </u>
		Z	26.03	105.18	30.51		65.0	
10231- CAB	LTE-TDD (SC-FDMA, 1 RB, 3 MHz, QPSK)	X	18.75	107.81	34.25	6.02	65.0	± 9.6 %
		Υ	12.53	96.52	30.15		65.0	
		Z	16.49	103.58	32.61		65.0	
10232- CAD	LTE-TDD (SC-FDMA, 1 RB, 5 MHz, 16-QAM)	X	32.52	112.18	33.33	6.02	65.0	± 9.6 %
		Y	19.19	99.97	29.49		65.0	
		Z	29.08	108.84	32.15		65.0	
10233- CAD	LTE-TDD (SC-FDMA, 1 RB, 5 MHz, 64-QAM)	X	28.47	107.91	31.49	6.02	65.0	± 9.6 %
		Y	17.52	97.05	28.07		65.0	
		Z	25.98	105.16	30.50		65.0	
10234- CAD	LTE-TDD (SC-FDMA, 1 RB, 5 MHz, QPSK)	X	17.68	106.40	33.71	6.02	65.0	± 9.6 %
		Y	11.95	95.43	29.69		65.0	
40007		Z	15.61	102.28	32.10	0.55	65.0	1000
10235- CAD	LTE-TDD (SC-FDMA, 1 RB, 10 MHz, 16-QAM)	X	32.63	112.27	33.36	6.02	65.0	± 9.6 %
		Y	19.21	100.01	29.50		65.0	<u> </u>
40000		Z	29.15	108.90	32.17	0.00	65.0	1000
10236- CAD	LTE-TDD (SC-FDMA, 1 RB, 10 MHz, 64-QAM)	X	28.97	108.18	31.56	6.02	65.0	± 9.6 %
		Y	17.70	97.20	28.11		65.0	
10237-	LTE-TDD (SC-FDMA, 1 RB, 10 MHz,	X	26.35 18.87	105.38 107.98	30.56 34.30	6.02	65.0 65.0	± 9.6 %
CAD	QPSK)	Y	12.55	96.59	30.17		65.0	
		Z	16.56	103.70	32.65		65.0	
10238- CAD	LTE-TDD (SC-FDMA, 1 RB, 15 MHz, 16-QAM)	X	32.49	112.18	33.33	6.02	65.0	± 9.6 %
CAD	I U-G(MIVI)	Y	19.15	99.96	29.48	 	65.0	
	 	Z	29.04					
	<u>.l</u>	<u> </u>	25.04	108.83	32.15		65.0	L

10239-	LTE-TDD (SC-FDMA, 1 RB, 15 MHz,	Ιx	28.40	107.89	24.40	6.00	65.0	1 . 0 0 00
CAD	64-QAM)	^	20.40	107.69	31.49	6.02	65.0	± 9.6 %
		Y	17.48	97.02	28.06		65.0	
		Z	25.91	105.13	30.50		65.0	
10240- CAD	LTE-TDD (SC-FDMA, 1 RB, 15 MHz, QPSK)	X	18.79	107.91	34.28	6.02	65.0	± 9.6 %
		Y	12.51	96.54	30.16		65.0	
10241-	LTE TOD (OC FOMA FOR DO A AND	Z	16.51	103.64	32.64	<u> </u>	65.0	
CAA	LTE-TDD (SC-FDMA, 50% RB, 1.4 MHz, 16-QAM)	X	9.37	84.09	26.88	6.98	65.0	± 9.6 %
		Y	9.00	81.48	25.58		65.0	
10242-	LTE-TDD (SC-FDMA, 50% RB, 1.4 MHz,	Z	9.64	84.05	26.66		65.0	
CAA	64-QAM)	X	8.12	81.00	25.56	6.98	65.0	± 9.6 %
		Y	8.55	80.38	25.06		65.0	
10243-	LTE-TDD (SC-FDMA, 50% RB, 1.4 MHz,	Z	9.37	83.46	26.36		65.0	
CAA	QPSK)	X	6.40	77.14	24.85	6.98	65.0	± 9.6 %
		Y	6.84	76.95	24.45		65.0	<u> </u>
10244-	LTE-TDD (SC-FDMA, 50% RB, 3 MHz,	Z	7.32	79.56	25.70	0.00	65.0	
CAB	16-QAM)	X	8.16	80.65	20.72	3.98	65.0	± 9.6 %
	 	Y	7.84	79.38	20.61		65.0	
10245-	LTE-TDD (SC-FDMA, 50% RB, 3 MHz,	Z	8.14	79.93	20.35		65.0	
CAB	64-QAM)	X	7.83	79.71	20.30	3.98	65.0	± 9.6 %
		Y	7.66	78.75	20.31		65.0	
10246-	LTE-TDD (SC-FDMA, 50% RB, 3 MHz,	Z	7.84	79.07	19.96		65.0	
CAB	QPSK)	Х	9.87	87.16	23.15	3.98	65.0	± 9.6 %
		Y	7.04	80.78	21.05		65.0	
10247-	LTE TOD (CO FDAM 500) DD 5 MIL	Z	8.70	84.28	22.05		65.0	
CAD	LTE-TDD (SC-FDMA, 50% RB, 5 MHz, 16-QAM)	X	6.51	77.88	20.45	3.98	65.0	± 9.6 %
		Y	5.98	75.48	19.58		65.0	
10248-	LITE TOD (CC FDMA 500) DD 5 MIL	Z	6.46	77.04	19.99		65.0	
CAD	LTE-TDD (SC-FDMA, 50% RB, 5 MHz, 64-QAM)	X	6.37	77.00	20.08	3.98	65.0	± 9.6 %
		Y	5.96	74.87	19.30		65.0	
10249-	LTE TOD (CO FDMA 500) DD 5441	Z	6.35	76.24	19.64		65.0	
CAD	LTE-TDD (SC-FDMA, 50% RB, 5 MHz, QPSK)	×	11.72	90.67	25.27	3.98	65.0	± 9.6 %
		Y	7.95	82.86	22.54		65.0	
10250-	LITE TOD (SC FDMA 50% DD 40 AND	Z	10.24	87.46	24.05		65.0	
CAD	LTE-TDD (SC-FDMA, 50% RB, 10 MHz, 16-QAM)	X	7.35	79.99	22.89	3.98	65.0	± 9.6 %
		Y	6.77	77.28	21.67		65.0	
10251-	LTE-TDD (SC-FDMA, 50% RB, 10 MHz,	Z	7.36	79.26	22.43		65.0	
CAD	64-QAM)	X	6.80	77.27	21.44	3.98	65.0	± 9.6 %
		<u> </u>	6.40	74.99	20.37		65.0	
10252-	LTE-TOD (SC EDMA FOR DD 40 M	Z	6.83	76.65	21.02		65.0	
CAD	LTE-TDD (SC-FDMA, 50% RB, 10 MHz, QPSK)	X	10.21	87.88	25.28	3.98	65.0	±9.6 %
		Y	7.87	81.78	22.87		65.0	
10253-	LTE-TDD (SC-FDMA, 50% RB, 15 MHz,	Z	9.51	85.69	24.35		65.0	
CAD	16-QAM)	X	6.68	75.93	21.23	3.98	65.0	± 9.6 %
		Y	6.40	74.02	20.23		65.0	
10254-	LTE-TOD (SC EDMA 500) DD 45 100	Z	6.75	75.48	20.88		65.0	
CAD	LTE-TDD (SC-FDMA, 50% RB, 15 MHz, 64-QAM)	×	7.07	76.85	21.92	3.98	65.0	± 9.6 %
		Υ	6.78	74.95	20.95		65.0	
		Ζ	7.16	76.44	21.59		65.0	

10055	LITE TOD (CO FDIAL SON DO ASAUL	1			·			
10255- CAD	LTE-TDD (SC-FDMA, 50% RB, 15 MHz, QPSK)	X	8.17	81.88	23.35	3.98	65.0	± 9.6 %
		7	7.16	78.19	21.68		65.0	
10050		Z	8.02	80.77	22.77		65.0	
10256- CAA	LTE-TDD (SC-FDMA, 100% RB, 1.4 MHz, 16-QAM)	X	6.36	76.31	17.99	3.98	65.0	± 9.6 %
		Υ	6.65	76.53	18.59		65.0	
		Z	6.39	75.76	17.71		65.0	
10257- CAA	LTE-TDD (SC-FDMA, 100% RB, 1.4 MHz, 64-QAM)	X	6.00	75.09	17.39	3.98	65.0	± 9.6 %
		Υ	6.42	75.61	18.13		65.0	
		Z	6.07	74.65	17.16		65.0	
10258- CAA	LTE-TDD (SC-FDMA, 100% RB, 1.4 MHz, QPSK)	X	6.89	80.77	20.02	3.98	65.0	± 9.6 %
		Υ	5.76	77.33	19.04		65.0	
		Z	6.39	78.86	19.25		65.0	
10259- CAB	LTE-TDD (SC-FDMA, 100% RB, 3 MHz, 16-QAM)	X	6.85	78.66	21.33	3.98	65.0	± 9.6 %
		Υ	6.29	76.08	20.30		65.0	
		Z	6.82	77.85	20.86		65.0	
10260- CAB	LTE-TDD (SC-FDMA, 100% RB, 3 MHz, 64-QAM)	X	6.81	78.20	21.15	3.98	65.0	± 9.6 %
		Υ	6.32	75.84	20.21		65.0	
		Z	6.80	77.46	20.71		65.0	
10261- CAB	LTE-TDD (SC-FDMA, 100% RB, 3 MHz, QPSK)	X	10.08	87.99	24.80	3.98	65.0	± 9.6 %
		Υ	7.48	81.48	22.36		65.0	
		Z	9.21	85.51	23.77		65.0	
10262- CAD	LTE-TDD (SC-FDMA, 100% RB, 5 MHz, 16-QAM)	X	7.34	79.93	22.84	3.98	65.0	± 9.6 %
		Υ	6.76	77.23	21.62		65.0	
		Z	7.35	79.20	22.39		65.0	
10263- CAD	LTE-TDD (SC-FDMA, 100% RB, 5 MHz, 64-QAM)	X	6.79	77.25	21.43	3.98	65.0	± 9.6 %
		Y	6.39	74.98	20.36		65.0	
		Z	6.82	76.63	21.02		65.0	
10264- CAD	LTE-TDD (SC-FDMA, 100% RB, 5 MHz, QPSK)	Х	10.08	87.62	25.17	3.98	65.0	± 9.6 %
		Y	7.79	81.58	22.77		65.0	
		Z	9.40	85.45	24.24		65.0	
10265- CAD	LTE-TDD (SC-FDMA, 100% RB, 10 MHz, 16-QAM)	Х	6.88	76.62	21.52	3.98	65.0	± 9.6 %
		Υ	6.56	74.62	20.47		65.0	
		Z	6.93	76.10	21.15		65.0	
10266- CAD	LTE-TDD (SC-FDMA, 100% RB, 10 MHz, 64-QAM)	X	7.29	77.57	22.27	3.98	65.0	± 9.6 %
		Υ	6.97	75.59	21.24		65.0	
		Z	7.36	77.10	21.92		65.0	
10267- CAD	LTE-TDD (SC-FDMA, 100% RB, 10 MHz, QPSK)	Х	8.71	82.74	23.43	3.98	65.0	± 9.6 %
		Υ	7.52	78.86	21.71		65.0	
		Z	8.47	81.51	22.82		65.0	
10268- CAD	LTE-TDD (SC-FDMA, 100% RB, 15 MHz, 16-QAM)	X	7.37	76.01	21.65	3.98	65.0	± 9.6 %
		Υ	7.17	74.48	20.77		65.0	
		Z	7.47	75.69	21.37		65.0	
10269- CAD	LTE-TDD (SC-FDMA, 100% RB, 15 MHz, 64-QAM)	X	7.29	75.48	21.48	3.98	65.0	± 9.6 %
		Υ	7.12	74.04	20.65		65.0	
		Z	7.40	75.21	21.22		65.0	
10270- CAD	LTE-TDD (SC-FDMA, 100% RB, 15 MHz, QPSK)	Х	7.79	78.59	21.97	3.98	65.0	± 9.6 %
		Y	7.27	76.27	20.81		65.0	
		Z	7.80	77.99	21.60		65.0	

EX3DV4— SN:3600 April 27, 2017

10274- CAB	UMTS-FDD (HSUPA, Subtest 5, 3GPP Rel8.10)	X	2.56	66.09	14.99	0.00	150.0	± 9.6 %
CAB	TReio.10)	T	2.50	GE 10	14.25		450.0	
		Z	2.52	65.10 65.70	14.35 14.67		150.0	
10275- CAB	UMTS-FDD (HSUPA, Subtest 5, 3GPP Rel8.4)	X	1.56	66.99	14.99	0.00	150.0 150.0	± 9.6 %
		Y	1.44	65.00	13.67		150.0	
		Z	1.49	66.00	14.34		150.0	
10277- CAA	PHS (QPSK)	X	2.20	62.12	7.54	9.03	50.0	± 9.6 %
		Υ	2.95	64.23	9.71		50.0	
40070		Z	2.73	63.45	8.82		50.0	
10278- CAA	PHS (QPSK, BW 884MHz, Rolloff 0.5)	X	12.02	86.88	21.32	9.03	50.0	± 9.6 %
	-	Y	9.61	83.75	21.26		50.0	
10279-	PHS (QPSK, BW 884MHz, Rolloff 0.38)	Z	10.08	83.80	20.69		50.0	
CAA	FITS (QFSK, BW 664WINZ, KUIIUII U.36)	X	12.31	87.20	21.50	9.03	50.0	± 9.6 %
		Z	9.76	83.87	21.34		50.0	
10290-	CDMA2000, RC1, SO55, Full Rate	X	10.25 1.34	83.99 67.25	20.81 13.27		50.0	1000
AAB	ODIVIAZOOU, NOT, SOUU, Full Nate	Y				0.00	150.0	± 9.6 %
			1.23	65.06	12.21		150.0	
10291-	CDMA2000, RC3, SO55, Full Rate	X	1.23 0.78	65.94	12.51	0.00	150.0	
AAB		Y		64.52 62.76	11.76	0.00	150.0	± 9.6 %
		Z	0.73		10.76		150.0	
10292-	CDMA2000, RC3, SO32, Full Rate	X	0.73 0.92	63.49 67.57	11.07	0.00	150.0	
AAB	- Colin (2000, 1703, 3002, 1 dii 17ate				13.69	0.00	150.0	± 9.6 %
	 	Y	0.78	64.18	11.87		150.0	
10293-	CDMA2000, RC3, SO3, Full Rate	Z	0.82	65.63	12.57		150.0	
AAB	CDIVIAZO00, RCS, SOS, Full Rate	Y	1.26	71.98	16.14	0.00	150.0	± 9.6 %
		Z	0.91	66.08	13.26		150.0	
10295- AAB	CDMA2000, RC1, SO3, 1/8th Rate 25 fr.	X	1.03 14.84	68.67 95.74	14.48 28.21	9.03	150.0 50.0	± 9.6 %
		Y	8.91	84.62	24.53		50.0	
		Ż	12.81	91.53	26.70		50.0	
10297- AAC	LTE-FDD (SC-FDMA, 50% RB, 20 MHz, QPSK)	X	2.69	68.98	16.18	0.00	150.0	± 9.6 %
		Y _	2.55	67.43	15.16		150.0	
10000		Z	2.59	68.22	15.71		150.0	
10298- AAC	LTE-FDD (SC-FDMA, 50% RB, 3 MHz, QPSK)	X	1.50	66.65	13.59	0.00	150.0	± 9.6 %
	 	Y	1.43	65.00	12.74		150.0	
10299-	LITE EDD (SC EDMA FOX DD CAM)	Z	1.41	65.64	12.95		150.0	
AAC	LTE-FDD (SC-FDMA, 50% RB, 3 MHz, 16-QAM)	X	2.59	69.25	14.37	0.00	150.0	± 9.6 %
	 	Y	2.65	68.80	14.43		150.0	
10300-	LTE-FDD (SC-FDMA, 50% RB, 3 MHz,	Z	2.50	68.57	13.91		150.0	
AAC	64-QAM)	X	1.99	65.10	11.65	0.00	150.0	± 9.6 %
		Y	2.16	65.32	12.07		150.0	
10301- AAA	IEEE 802.16e WiMAX (29:18, 5ms, 10MHz, QPSK, PUSC)	X	1.97 4.92	64.79 65.97	11.37 17.73	4.17	150.0 50.0	± 9.6 %
	7:	Y	4.90	65.12	17.14		FOO	
		z	4.93	65.81	17.14		50.0	
10302- AAA	IEEE 802.16e WiMAX (29:18, 5ms, 10MHz, QPSK, PUSC, 3 CTRL symbols)	X	5.34	66.33	18.31	4.96	50.0 50.0	± 9.6 %
		Y	5.41	6E 00	47.00			
		Z	5.39	65.80	17.88		50.0	
	, L		0.38	66.34	18.19		50.0	

EX3DV4— SN:3600 April 27, 2017

10202	IEEE 000 460 WIMAY /04:45 5	1 2 1	T 00	00.00	40.40	4.00		
10303- AAA	IEEE 802.16e WiMAX (31:15, 5ms, 10MHz, 64QAM, PUSC)	×	5.09	66.00	18.16	4.96	50.0	± 9.6 %
7001	100012, 040000, 1 000)	Y	5.18	65.53	17.76		50.0	<u> </u>
		Ż	5.16	66.05	18.06		50.0	
10304-	IEEE 802.16e WiMAX (29:18, 5ms,	X	4.89	65.81	17.60	4.17	50.0	± 9.6 %
AAA	10MHz, 64QAM, PUSC)	^	4.00	00.01	17.00	7.17	30.0	1 5.0 %
		Y	4.95	65.27	17.18		50.0	
		Z	4.94	65.81	17.48		50.0	
10305-	IEEE 802.16e WiMAX (31:15, 10ms,	x	4.50	67.81	19.84	6.02	35.0	± 9.6 %
AAA	10MHz, 64QAM, PUSC, 15 symbols)					5	55.5	- 5.5 %
		Y	4.79	68.06	19.81		35.0	
		Z	4.79	68.83	20.16		35.0	
10306-	IEEE 802.16e WiMAX (29:18, 10ms,	X	4.81	66.77	19.38	6.02	35.0	±9.6 %
AAA	10MHz, 64QAM, PUSC, 18 symbols)							
		Y	5.03	66.83	19.26		35.0	
		Z	4.99	67.39	19.54		35.0	
10307-	IEEE 802.16e WiMAX (29:18, 10ms,	X	4.71	66.97	19.36	6.02	35.0	± 9.6 %
AAA	10MHz, QPSK, PUSC, 18 symbols)	 						
		Y	4.96	67.13	19.28		35.0	
40000		Z	4.92	67.66	19.55		35.0	
10308-	IEEE 802.16e WiMAX (29:18, 10ms,	X	4.69	67.17	19.50	6.02	35.0	± 9.6 %
AAA	10MHz, 16QAM, PUSC)	+	4.00	67.00	40.40		05.0	
	 	Z	4.93	67.30	19.40		35.0	
40000	1555 000 40a MiMAY (00:40, 40ma		4.91	67.91	19.71	0.00	35.0	
10309-	IEEE 802.16e WiMAX (29:18, 10ms, 10MHz, 16QAM, AMC 2x3, 18 symbols)	X	4.88	67.02	19.54	6.02	35.0	± 9.6 %
AAA	TUMEZ, TOWAM, AMC 2x3, 18 SYMDOIS)	Y	E 10	67.00	19.41		25.0	
		Z	5.10 5.06	67.08 67.62	19.41		35.0 35.0	
10310-	IEEE 802.16e WiMAX (29:18, 10ms,	X	4.76	66.83	19.35	6.02	35.0	± 9.6 %
AAA	10MHz, QPSK, AMC 2x3, 18 symbols)	^	4.70	00.03	19.55	0.02	35.0	19.0%
707	TOWN 12, QT OIX, AWIO 2XO, TO SYMBOIS)	Y	4.98	66.92	19.24		35.0	
		Ż	4.95	67.49	19.53		35.0	
10311-	LTE-FDD (SC-FDMA, 100% RB, 15	X	3.04	68.33	15.87	0.00	150.0	± 9.6 %
AAC	MHz, QPSK)	^	3.04	00.55	13.67	0.00	130.0	1 9.0 %
70.0	100 12, Q1 01 y	Y	2.87	66.87	14.93		150.0	<u> </u>
		Z	2.93	67.62	15.44		150.0	
10313-	iDEN 1:3	-	8.93	84.60	20.34	6.99	70.0	± 9.6 %
AAA		``	0.00	"""		0.00	' ' ' '	20.0 %
		Y	5.29	76.79	17.81		70.0	
		Z	7.61	81.75	19.55		70.0	
10314-	iDEN 1:6	X	16.77	101.33	28.93	10.00	30.0	± 9.6 %
AAA								
		Y	7.37	85.56	23.98		30.0	
		Z	12.54	94.77	26.95		30.0	
10315-	IEEE 802.11b WiFi 2.4 GHz (DSSS, 1	X	1.09	63.49	14.87	0.17	150.0	± 9.6 %
AAB	Mbps, 96pc duty cycle)							
		Υ	1.05	62.22	13.71		150.0	
		Z	1.08	62.99	14.36		150.0	
10316-	IEEE 802.11g WiFi 2.4 GHz (ERP-	X	4.60	66.57	16.23	0.17	150.0	± 9.6 %
AAB	OFDM, 6 Mbps, 96pc duty cycle)	ļ					<u> </u>	
		Υ	4.62	66.21	15.92		150.0	
		Z	4.58	66.45	16.09		150.0	
10317-	IEEE 802.11a WiFi 5 GHz (OFDM, 6	X	4.60	66.57	16.23	0.17	150.0	± 9.6 %
AAB	Mbps, 96pc duty cycle)	 		<u> </u>			1.5.	!
		Y	4.62	66.21	15.92		150.0	
		Z	4.58	66.45	16.09	0.00	150.0	1 0 0 0 0
10400-	IEEE 802.11ac WiFi (20MHz, 64-QAM,	X	4.70	66.84	16.16	0.00	150.0	± 9.6 %
AAC	99pc duty cycle)	4	4	00.10	45.54	ļ	450.0	
	*	Y	4.72	66.46	15.84	ļ	150.0	<u> </u>
		Z	4.67	66.68	16.01		150.0	1000
10401-	IEEE 802.11ac WiFi (40MHz, 64-QAM,	X	5.40	67.06	16.35	0.00	150.0	± 9.6 %
AAC	99pc duty cycle)	1.,	F 40	66.70	40.04	-	450.0	
		Y	5.40	66.70	16.04	 	150.0	
l		Z	5.38	66.94	16.22	l	150.0	

10402-	IEEE 802.11ac WiFi (80MHz, 64-QAM,	X	5.64	67.36	16.36	0.00	150.0	± 9.6 %
AAC	99pc duty cycle)	^	0.04	07.50	10.50	0.00	130.0	± 9.0 %
		Y	5.68	67.15	16.13		150.0	
		Z	5.63	67.25	16.24		150.0	
10403- AAB	CDMA2000 (1xEV-DO, Rev. 0)	Х	1.34	67.25	13.27	0.00	115.0	± 9.6 %
		Y	1.23	65.06	12.21		115.0	
		Z	1.23	65.94	12.51		115.0	
10404- AAB	CDMA2000 (1xEV-DO, Rev. A)	Х	1.34	67.25	13.27	0.00	115.0	± 9.6 %
		Y	1.23	65.06	12.21		115.0	
10406-	CDMA2000 BC2 CO22 COLID Full	Z	1.23	65.94	12.51		115.0	
AAB	CDMA2000, RC3, SO32, SCH0, Full Rate	X	11.88	94.10	24.15	0.00	100.0	± 9.6 %
		I Y	7.20	85.63	21.54		100.0	
10410-	LTE TOD (SC EDMA 1 DD 10 MU)	Z	12.10	93.11	23.46		100.0	
AAC	LTE-TDD (SC-FDMA, 1 RB, 10 MHz, QPSK, UL Subframe=2,3,4,7,8,9)	X	100.00	124.75	31.89	3.23	80.0	± 9.6 %
		Y	100.00	122.93	31.42		80.0	
10415-	IEEE 802.11b WiFi 2.4 GHz (DSSS, 1	Z	100.00	123.26	31.33	0.00	80.0	1
AAA	Mbps, 99pc duty cycle)			62.50	14.18	0.00	150.0	± 9.6 %
		Y	0.97	61.38	13.09		150.0	
10416-	IEEE 802.11g WiFi 2.4 GHz (ERP-	Z	0.99	62.01	13.68	0.00	150.0	
AAA	OFDM, 6 Mbps, 99pc duty cycle)		4.53	66.50	16.10	0.00	150.0	± 9.6 %
		Y	4.55	66.12	15.79		150.0	
10417-	IEEE 802.11a/h WiFi 5 GHz (OFDM, 6	Z	4.51	66.36	15.96		150.0	
AAA	Mbps, 99pc duty cycle)	X	4.53	66.50	16.10	0.00	150.0	± 9.6 %
		Y	4.55	66.12	15.79		150.0	
10418-	IEEE 802.11g WiFi 2.4 GHz (DSSS-	Z	4.51	66.36	15.96		150.0	
AAA	OFDM, 6 Mbps, 99pc duty cycle, Long preambule)	X	4.52	66.65	16.12	0.00	150.0	± 9.6 %
		Υ	4.53	66.24	15.79		150.0	
40440		Z	4.50	66.50	15.97		150.0	
10419- AAA	IEEE 802.11g WiFi 2.4 GHz (DSSS- OFDM, 6 Mbps, 99pc duty cycle, Short preambule)	X	4.54	66.60	16.12	0.00	150.0	± 9.6 %
		Υ	4.55	66.21	15.80		150.0	
10100		Z	4.52	66.46	15.97		150.0	
10422- AAA	IEEE 802.11n (HT Greenfield, 7.2 Mbps, BPSK)	X	4.66	66.61	16.14	0.00	150.0	± 9.6 %
		Y	4.68	66.24	15.84		150.0	
10400	IEEE 000 44- # IE 0	Z	4.64	66.48	16.00		150.0	
10423- _AAA	IEEE 802.11n (HT Greenfield, 43.3 Mbps, 16-QAM)	Х	4.83	66.93	16.26	0.00	150.0	± 9.6 %
		Y	4.86	66.58	15.96		150.0	
10424-	IEEE 902 11p (UT Cooperated 70.0	Z	4.80	66.79	16.11		150.0	
AAA	IEEE 802.11n (HT Greenfield, 72.2 Mbps, 64-QAM)	X	4.75	66.87	16.23	0.00	150.0	± 9.6 %
	 	Y	4.77	66.51	15.92		150.0	
10425-	IEEE 802 11p /UT Oroganist 45 45	Z	4.72	66.73	16.08		150.0	
AAA	IEEE 802.11n (HT Greenfield, 15 Mbps, BPSK)	X	5.35	67.20	16.42	0.00	150.0	± 9.6 %
		Y	5.37	66.92	16.15		150.0	
10426-	IEEE 900 44 - /UT C	Ζ	5.33	67.08	16.29		150.0	
AAA	IEEE 802.11n (HT Greenfield, 90 Mbps, 16-QAM)	X	5.35	67.22	16.43	0.00	150.0	± 9.6 %
		Υ	5.37	66.92	16.15		150.0	
	<u> </u>	Z	5.33	67.10	16.30		150.0	

10427- AAA	IEEE 802.11n (HT Greenfield, 150 Mbps, 64-QAM)	Х	5.36	67.21	16.41	0.00	150.0	± 9.6 %
		Y	5.39	66.92	16.14		150.0	
	· · · · · · · · · · · · · · · · · · ·	Ż	5.34	67.09	16.29		150.0	
10430- AAB	LTE-FDD (OFDMA, 5 MHz, E-TM 3.1)	X	4.16	70.13	17.79	0.00	150.0	± 9.6 %
		Y	4.16	69.45	17.46		150.0	
		Z	4.14	69.98	17.64		150.0	
10431- AAB	LTE-FDD (OFDMA, 10 MHz, E-TM 3.1)	X	4.21	67.00	16.07	0.00	150.0	± 9.6 %
		Y	4.23	66.50	15.72		150.0	
10100		Z	4.18	66.80	15.89		150.0	
10432- AAB	LTE-FDD (OFDMA, 15 MHz, E-TM 3.1)	X	4.51	66.90	16.16	0.00	150.0	± 9.6 %
		Y	4.54	66.49	15.84		150.0	
10422	LITE EDD (OFDMA 20 MUL E TM 2.4)	Z	4.49	66.74	16.00	0.00	150.0	
10433- AAB	LTE-FDD (OFDMA, 20 MHz, E-TM 3.1)	X	4.76	66.91	16.25	0.00	150.0	± 9.6 %
		Z	4.79	66.55	15.95		150.0	
10434-	W-CDMA (BS Test Model 1, 64 DPCH)	X	4.74	66.77	16.10	0.00	150.0	1000
AAA	W-CDIVIA (BS Test Model 1, 64 DPCH)	<u> </u>	4.23	70.87	17.71	0.00	150.0	± 9.6 %
		Z	4.20		17.36		150.0	
10435-	LTE-TDD (SC-FDMA, 1 RB, 20 MHz,	X	4.20	70.67	17.54	2.00	150.0	
AAC	QPSK, UL Subframe=2,3,4,7,8,9)	Y	100.00	124.53 122.74	31.79	3.23	80.0	± 9.6 %
	-	Z	100.00		31.34		80.0	
10447- AAB	LTE-FDD (OFDMA, 5 MHz, E-TM 3.1, Clipping 44%)	X	3.49	123.05 66.90	31.23 15.34	0.00	80.0 150.0	± 9.6 %
		Y	3.49	66.24	14.98		150.0	
		Z	3.44	66.62	15.10		150.0	
10448- AAB	LTE-FDD (OFDMA, 10 MHz, E-TM 3.1, Clippin 44%)	X	4.05	66.77	15.93	0.00	150.0	± 9.6 %
	1	Y	4.06	66.26	15.57		150.0	
		Z	4.02	66.58	15.74		150.0	·
10449- AAB	LTE-FDD (OFDMA, 15 MHz, E-TM 3.1, Cliping 44%)	X	4.32	66.72	16.05	0.00	150.0	± 9.6 %
		Υ	4.33	66.29	15.72		150.0	
		Z	4.30	66.56	15.89		150.0	
10450- AAB	LTE-FDD (OFDMA, 20 MHz, E-TM 3.1, Clipping 44%)	X	4.52	66.67	16.09	0.00	150.0	± 9.6 %
		Υ	4.53	66.28	15.78		150.0	
		Z	4.50	66.52	15.94		150.0	
10451- AAA	W-CDMA (BS Test Model 1, 64 DPCH, Clipping 44%)	×	3.37	67.03	14.94	0.00	150.0	± 9.6 %
		Y	3.38	66.35	14.62		150.0	
10450	IEEE 000 44 or 1485; /4005 #1 04 0455	Z	3.32	66.70	14.68		150.0	
10456- AAA	IEEE 802.11ac WiFi (160MHz, 64-QAM, 99pc duty cycle)	X	6.21	67.77	16.59	0.00	150.0	± 9.6 %
	<u> </u>	Y	6.23	67.56	16.37		150.0	
10457	LIMTS EDD (DO HODDA)	Z	6.19	67.67	16.48	0.00	150.0	
10457- AAA	UMTS-FDD (DC-HSDPA)	X	3.79	65.14	15.80	0.00	150.0	± 9.6 %
		Y	3.78	64.76	15.48		150.0	
10458-	CDMA2000 (1xEV-DO, Rev. B, 2	X	3.78 3.89	65.02 70.15	15.65 17.12	0.00	150.0 150.0	± 9.6 %
	carriers)		I .		 		 	
AAA	carriers)	V	3 82	60 10	1 16 70	1	1 150 0	
	carriers)	Y 7	3.82	69.10	16.70		150.0	
10459-	CDMA2000 (1xEV-DO, Rev. B, 3	Z X	3.82 3.83 5.04	69.10 69.86 67.99	16.70 16.89 17.89	0.00	150.0 150.0 150.0	± 9.6 %
AAA		Z	3.83	69.86	16.89	0.00	150.0	± 9.6 %

10461- LTE-TDD (SC-FDMA, 1 RB, 1.4 MHz, AAA CAM, UL Subframe-2,3.4,7,8,9) Y 100,00 129,32 33,06 3.29 80,0 ± 9.6 % 10462- LTE-TDD (SC-FDMA, 1 RB, 1.4 MHz, AAA CAM, UL Subframe-2,3.4,7,8,9) Y 100,00 125,72 33,23 80,0 ± 9.6 % 10462- LTE-TDD (SC-FDMA, 1 RB, 1.4 MHz, AAA 16-QAM, UL Subframe-2,3.4,7,8,9) Y 17,00 30,25 30,32 80,0 ± 9.6 % 10463- LTE-TDD (SC-FDMA, 1 RB, 1.4 MHz, AAA LTE-TDD (SC-FDMA, 1 RB, 1.4 MHz, AAA LTE-TDD (SC-FDMA, 1 RB, 3 MHz, AAA LTE-TDD (SC-FDMA, 1 RB, 5 MHz, AAA LTE-TDD (SC-FD	10460- AAA	UMTS-FDD (WCDMA, AMR)	Х	0.84	66.49	15.04	0.00	150.0	± 9.6 %
10461- AAA	, , , ,		 	0.74	63.53	12.04	 	150.0	
10461							 		
TIE-TDD (SC-FDMA, 1 RB, 1.4 MHz, AAA 100,00 110,03 25,03 33,23 80,0 ±9.6 % 100,00 100,03 25,03 32,3 80,0 ±9.6 % 100,00 100,03 25,03 32,3 80,0 ±9.6 % 100,00 100							3.29		± 9.6 %
10462- LTE-TDD (SC-FDMA, 1 RB, 1.4 MHz, AAA						32.81		80.0	
AAA			Z	100.00	127.22	33.23		80.0	
LTE-TDD (SC-FDMA, 1 RB, 14 MHz, 84-QAM, UL Subframe=2,3.4,7.8,9)		LTE-TDD (SC-FDMA, 1 RB, 1.4 MHz, 16-QAM, UL Subframe=2,3,4,7,8,9)					3.23	80.0	± 9.6 %
10463- AAA AAA AAA AAA AAA AAA AAA AAA AAA A								80.0	
AAA 64-QAM, UL Subframe=2,3.4,7,8,9)	40462	LITE TOD (OO FOLM) 4 DD 4 4 MI							
LTE-TDD (SC-FDMA, 1 RB, 3 MHz, AAA CPSK, UL Subframe=2,3,4,7,8,9)		64-QAM, UL Subframe=2,3,4,7,8,9)					3.23		± 9.6 %
10464- AAA							<u> </u>		
AAA OPSK, UL Subframe=2,3,4,7,8,9) Y 100.00 123.56 31.65 80.0	10464	LTE TOD (SC EDMA 4 DD 2 MU)							
Total		QPSK, UL Subframe=2,3,4,7,8,9)					3.23		± 9.6 %
10468- AAA AAA AAA AAA AAA AAA AAA AAA AAA A		-							
AAA	10/65	LITE-TOD (SC EDMA 4 DD CAME 40					 		
TE-TDD (SC-FDMA, 1 RB, 3 MHz, 64- AAA		QAM, UL Subframe=2,3,4,7,8,9)					3.23		± 9.6 %
10468- AAA AAA AAA AAA AAA AAA AAA A									
AAA QAM, UL Subframe=2,3,4,7,8,9) Y 4.08 73.16 14.76 80.0	10466	LITE TOD (CC FDMA 4 DD C MILE O4							
10467- AC LTE-TDD (SC-FDMA, 1 RB, 5 MHz, 64- AC AC AC AC AC AC AC A		QAM, UL Subframe=2,3,4,7,8,9)					3.23		± 9.6 %
10467- AC									
AAC QPSK, UL Subframe=2,3,4,7,8,9) Y 100,00 123,80 31,76 80,0 Z 100,00 125,18 32,12 80,0 10468- AAC QAM, UL Subframe=2,3,4,7,8,9) Y 10,65 84,90 19,07 80,0 Z 16,32 89,54 19,98 80,0 10470- AAC QPSK, UL Subframe=2,3,4,7,8,9) Y 10,65 84,90 19,07 80,0 Z 16,32 89,54 19,98 80,0 Y 4,11 73,25 14,79 80,0 Y 4,11 73,25 14,79 80,0 Y 100,00 123,80 31,76 80,0 Y 4,11 73,25 14,79 80,0 10470- AAC QPSK, UL Subframe=2,3,4,7,8,9) Y 100,00 123,83 31,76 80,0 Y 100,00 125,21 32,12 80,0 10471- AAC QAM, UL Subframe=2,3,4,7,8,9) Y 100,00 123,83 31,76 80,0 Y 100,00 125,21 32,12 80,0 10471- AAC QAM, UL Subframe=2,3,4,7,8,9) Y 10,60 84,82 19,03 80,0 10472- AAC QAM, UL Subframe=2,3,4,7,8,9) Y 10,60 84,82 19,03 80,0 10473- AAC QAM, UL Subframe=2,3,4,7,8,9) Y 10,60 84,82 19,03 80,0 10473- AAC QAM, UL Subframe=2,3,4,7,8,9) Y 10,60 84,82 19,03 80,0 10473- AAC QAM, UL Subframe=2,3,4,7,8,9) Y 10,60 84,82 19,03 80,0 10473- AAC QAM, UL Subframe=2,3,4,7,8,9) Y 10,60 84,82 19,03 80,0 10473- AAC QAM, UL Subframe=2,3,4,7,8,9) Y 10,60 84,82 19,03 80,0 10473- AAC QAM, UL Subframe=2,3,4,7,8,9) Y 10,60 84,82 19,03 80,0 10473- AAC QAM, UL Subframe=2,3,4,7,8,9) Y 10,60 84,82 19,03 80,0 10473- AAC QAM, UL Subframe=2,3,4,7,8,9) Y 10,60 84,82 19,03 80,0 10473- AAC QAM, UL Subframe=2,3,4,7,8,9) Y 10,60 84,82 19,03 80,0 10474- AAC QAM, UL Subframe=2,3,4,7,8,9) Y 10,60 84,82 19,03 80,0 10475- AAC QAM, UL Subframe=2,3,4,7,8,9) Y 10,60 84,82 19,03 80,0 10475- BR, 15 MHz, 64- AAC QAM, UL Subframe=2,3,4,7,8,9) Y 10,00 123,80 31,75 80,0 Y 100,00 123,80 31,75 80,0 Y 100,00 125,18 32,11 80,0 10474- AAC QAM, UL Subframe=2,3,4,7,8,9) Y 10,45 84,67 18,99 80,0 10475- AAC QAM, UL Subframe=2,3,4,7,8,9) Y 10,45 84,67 18,99 80,0 10476- AAC QAM, UL Subframe=2,3,4,7,8,9) Y 10,45 84,67 18,99 80,0 10476- AAC QAM, UL Subframe=2,3,4,7,8,9) Y 10,45 84,67 18,99 80,0 10476- AAC QAM, UL Subframe=2,3,4,7,8,9)	10/67-	LITE TOD (SC EDMA 4 DD EMILE							
Tourne		QPSK, UL Subframe=2,3,4,7,8,9)					3.23		± 9.6 %
10468- AAC								80.0	
AAC QAM, UL Subframe=2,3,4,7,8,9) Y 10.65 84.90 19.07 80.0 10469- AAC QAM, UL Subframe=2,3,4,7,8,9) LTE-TDD (SC-FDMA, 1 RB, 5 MHz, 64- X 5.15 76.36 15.50 3.23 80.0 ±9.6 % AC QPSK, UL Subframe=2,3,4,7,8,9) Y 100.00 123.83 31.76 80.0 Z 100.00 125.21 32.12 80.0 LTE-TDD (SC-FDMA, 1 RB, 10 MHz, AC QPSK, UL Subframe=2,3,4,7,8,9) Y 100.00 125.21 32.12 80.0 LTE-TDD (SC-FDMA, 1 RB, 10 MHz, 16- AC QAM, UL Subframe=2,3,4,7,8,9) Y 10.60 84.82 19.03 80.0 LTE-TDD (SC-FDMA, 1 RB, 10 MHz, 64- AC QAM, UL Subframe=2,3,4,7,8,9) Y 10.60 84.82 19.03 80.0 LTE-TDD (SC-FDMA, 1 RB, 10 MHz, 64- AC QAM, UL Subframe=2,3,4,7,8,9) Y 10.60 84.82 19.03 80.0 Z 16.19 89.43 19.93 80.0 Z 16.19 89.43 19.93 80.0 LTE-TDD (SC-FDMA, 1 RB, 10 MHz, 64- AC QAM, UL Subframe=2,3,4,7,8,9) Y 4.09 73.19 14.75 80.0 LTE-TDD (SC-FDMA, 1 RB, 15 MHz, AC QAM, UL Subframe=2,3,4,7,8,9) Y 100.00 127.25 32.91 3.23 80.0 ±9.6 % Y 100.00 127.25 32.91 3.23 80.0 ±9.6 % LTE-TDD (SC-FDMA, 1 RB, 15 MHz, 16- AC QAM, UL Subframe=2,3,4,7,8,9) Y 100.00 123.80 31.75 80.0 LTE-TDD (SC-FDMA, 1 RB, 15 MHz, 16- AC QAM, UL Subframe=2,3,4,7,8,9) Y 100.00 125.18 32.11 80.0 LTE-TDD (SC-FDMA, 1 RB, 15 MHz, 16- AC QAM, UL Subframe=2,3,4,7,8,9) Y 10.45 84.67 18.99 80.0 LTE-TDD (SC-FDMA, 1 RB, 15 MHz, 64- AC QAM, UL Subframe=2,3,4,7,8,9) Y 10.45 84.67 18.99 80.0 LTE-TDD (SC-FDMA, 1 RB, 15 MHz, 64- AC QAM, UL Subframe=2,3,4,7,8,9) Y 4.06 73.11 14.73 80.0	10460	LTE TOD (CO FOLIA A DO 5 MI) AG							
10469- AC CAM, UL Subframe=2,3,4,7,8,9 Y 4.11 73.25 14.79 80.0 ±9.6 %		QAM, UL Subframe=2,3,4,7,8,9)					3.23	80.0	± 9.6 %
TE-TDD (SC-FDMA, 1 RB, 5 MHz, 64- QAM, UL Subframe=2,3,4,7,8,9)								80.0	
AAC QAM, UL Subframe=2,3,4,7,8,9) Y 4.11 73.25 14.79 80.0 I 10470- AAC QPSK, UL Subframe=2,3,4,7,8,9) Y 100.00 127.29 32.93 3.23 80.0 ±9.6 % 10471- AAC QAM, UL Subframe=2,3,4,7,8,9) 10471- AAC QAM, UL Subframe=2,3,4,7,8,9) 10472- AAC QAM, UL Subframe=2,3,4,7,8,9) 10473- AAC QAM, UL Subframe=2,3,4,7,8,9) 10473- AAC QAM, UL Subframe=2,3,4,7,8,9) 10473- AAC QAM, UL Subframe=2,3,4,7,8,9) 10474- AAC QAM, UL Subframe=2,3,4,7,8,9) 10474- AAC QAM, UL Subframe=2,3,4,7,8,9) 10475- AAC QAM, UL Subframe=2,3,4,7,8,9) 10476- AAC QAM, UL Subframe=2,3,4,7,8,9) 104775- AAC QAM, UL Subframe=2,3,4,7,8,9) 10478- AAC QAM, UL Subframe=2,3,4,7,8,9) 10478- AAC QAM, UL Subframe=2,3,4,7,8,9) 10478- AAC QAM, UL Subframe=2,3,4,7,8,9) 10479-	40460	LTE TOD (OO EDITO A DD TANK						80.0	
10470- LTE-TDD (SC-FDMA, 1 RB, 10 MHz, ACC QPSK, UL Subframe=2,3,4,7,8,9)		QAM, UL Subframe=2,3,4,7,8,9)					3.23	80.0	± 9.6 %
10470- AAC Color								80.0	
AAC QPSK, UL Subframe=2,3,4,7,8,9) Y 100.00 123.83 31.76 80.0 Z 100.00 125.21 32.12 80.0 10471- AAC QAM, UL Subframe=2,3,4,7,8,9) Y 10.60 84.82 19.03 80.0 Z 16.19 89.43 19.93 80.0 10472- AAC QAM, UL Subframe=2,3,4,7,8,9) Y 4.09 73.19 14.75 80.0 Z 3.87 73.01 14.33 80.0 10473- AAC QPSK, UL Subframe=2,3,4,7,8,9) Y 100.00 127.25 32.91 3.23 80.0 ±9.6 % X 100.00 127.25 32.91 3.23 80.0 10474- AAC QAM, UL Subframe=2,3,4,7,8,9) Y 100.00 123.80 31.75 80.0 Y 100.00 123.80 31.75 80.0 INVERTIGATION OF SUBFRAME SUBFRAM	40470	LTE TOP (OC EDIA) A DE ANAMA						80.0	
10471- LTE-TDD (SC-FDMA, 1 RB, 10 MHz, 16- X 43.27 100.65 22.81 3.23 80.0 ± 9.6 %		QPSK, UL Subframe=2,3,4,7,8,9)					3.23	80.0	±9.6 %
10471- AAC LTE-TDD (SC-FDMA, 1 RB, 10 MHz, 16- QAM, UL Subframe=2,3,4,7,8,9) Y 10.60 84.82 19.03 80.0 Z 16.19 89.43 19.93 80.0 LTE-TDD (SC-FDMA, 1 RB, 10 MHz, 64- QAM, UL Subframe=2,3,4,7,8,9) Y 4.09 73.19 14.75 80.0 Z 3.87 73.01 14.33 80.0 LTE-TDD (SC-FDMA, 1 RB, 15 MHz, AC QPSK, UL Subframe=2,3,4,7,8,9) Y 100.00 123.80 31.75 80.0 Z 100.00 125.18 32.11 80.0 LTE-TDD (SC-FDMA, 1 RB, 15 MHz, 16- QAM, UL Subframe=2,3,4,7,8,9) Y 100.00 125.18 32.11 80.0 LTE-TDD (SC-FDMA, 1 RB, 15 MHz, 16- QAM, UL Subframe=2,3,4,7,8,9) Y 10.45 84.67 18.99 80.0 LTE-TDD (SC-FDMA, 1 RB, 15 MHz, 64- QAM, UL Subframe=2,3,4,7,8,9) Y 10.45 84.67 18.99 80.0 LTE-TDD (SC-FDMA, 1 RB, 15 MHz, 64- QAM, UL Subframe=2,3,4,7,8,9) Y 4.06 73.11 14.73 80.0								80.0	
AAC QAM, UL Subframe=2,3,4,7,8,9) Y 10.60 84.82 19.03 80.0 Z 16.19 89.43 19.93 80.0 10472- AAC QAM, UL Subframe=2,3,4,7,8,9) Y 4.09 73.19 14.75 80.0 Z 3.87 73.01 14.33 80.0 LTE-TDD (SC-FDMA, 1 RB, 15 MHz, AC QPSK, UL Subframe=2,3,4,7,8,9) Y 100.00 127.25 32.91 3.23 80.0 ±9.6 % Y 100.00 125.18 32.11 80.0 LTE-TDD (SC-FDMA, 1 RB, 15 MHz, 16- AC QAM, UL Subframe=2,3,4,7,8,9) Y 10474- AAC LTE-TDD (SC-FDMA, 1 RB, 15 MHz, 16- AC QAM, UL Subframe=2,3,4,7,8,9) Y 10475- AAC LTE-TDD (SC-FDMA, 1 RB, 15 MHz, 64- AC QAM, UL Subframe=2,3,4,7,8,9) Y 10.45 84.67 18.99 80.0 Z 15.89 89.24 19.88 80.0 LTE-TDD (SC-FDMA, 1 RB, 15 MHz, 64- AC QAM, UL Subframe=2,3,4,7,8,9) Y 4.06 73.11 14.73 80.0	10471	LTE TOD (SC EDMA 4 DD 40 MUL 40							
10472- LTE-TDD (SC-FDMA, 1 RB, 10 MHz, 64- X 5.10 76.27 15.45 3.23 80.0 ± 9.6 %		QAM, UL Subframe=2,3,4,7,8,9)				<u>.</u>	3.23		± 9.6 %
10472- AAC LTE-TDD (SC-FDMA, 1 RB, 10 MHz, 64- QAM, UL Subframe=2,3,4,7,8,9) Y 4.09 73.19 14.75 80.0 Z 3.87 73.01 14.33 80.0 LTE-TDD (SC-FDMA, 1 RB, 15 MHz, AAC QPSK, UL Subframe=2,3,4,7,8,9) Y 100.00 123.80 31.75 80.0 Z 100.00 125.18 32.11 80.0 LTE-TDD (SC-FDMA, 1 RB, 15 MHz, 16- QAM, UL Subframe=2,3,4,7,8,9) Y 10474- AAC LTE-TDD (SC-FDMA, 1 RB, 15 MHz, 16- QAM, UL Subframe=2,3,4,7,8,9) Y 10.45 84.67 18.99 80.0 Z 15.89 89.24 19.88 80.0 LTE-TDD (SC-FDMA, 1 RB, 15 MHz, 64- QAM, UL Subframe=2,3,4,7,8,9) Y 4.06 73.11 14.73 80.0									
AAC QAM, UL Subframe=2,3,4,7,8,9) Y 4.09 73.19 14.75 80.0 I 10473- AAC QPSK, UL Subframe=2,3,4,7,8,9) Y 100.00 123.80 31.75 80.0 Y 100.00 123.80 31.75 80.0 I 10474- AAC QAM, UL Subframe=2,3,4,7,8,9) Y 100.00 125.18 32.11 80.0 I 10474- QAM, UL Subframe=2,3,4,7,8,9) Y 10.45 84.67 18.99 80.0 I 10475- AAC QAM, UL Subframe=2,3,4,7,8,9) Y 10.45 84.67 18.99 80.0 I 10475- AAC QAM, UL Subframe=2,3,4,7,8,9) Y 10.45 84.67 18.99 80.0 I 10475- AAC QAM, UL Subframe=2,3,4,7,8,9) Y 10.45 84.67 18.99 80.0 I 10475- AAC QAM, UL Subframe=2,3,4,7,8,9) Y 4.06 73.11 14.73 80.0	10472-	LTE-TOD (SC-EDMA 4 BB 40 MU- C4							
10473- AAC		QAM, UL Subframe=2,3,4,7,8,9)					3.23		± 9.6 %
10473- AAC									
AAC QPSK, UL Subframe=2,3,4,7,8,9) Y 100.00 123.80 31.75 80.0 Z 100.00 125.18 32.11 80.0 10474- AAC QAM, UL Subframe=2,3,4,7,8,9) Y 10.45 84.67 18.99 80.0 Z 15.89 89.24 19.88 80.0 10475- AAC QAM, UL Subframe=2,3,4,7,8,9) Y 4.06 73.11 14.73 80.0	10473-	TE-TOD (SC-EDMA 1 DR 15 MU-							
10474- AAC							3.23		± 9.6 %
10474- AAC	_						 		
Y 10.45 84.67 18.99 80.0 Z 15.89 89.24 19.88 80.0 10475- AAC QAM, UL Subframe=2,3,4,7,8,9) Y 4.06 73.11 14.73 80.0		LTE-TDD (SC-FDMA, 1 RB, 15 MHz, 16- QAM, UL Subframe=2 3 4 7 8 9)					3.23		± 9.6 %
10475- AAC QAM, UL Subframe=2,3,4,7,8,9)		==, 0 = 000mamo =2,0,4,1,0,0)	V	10.45	84.67	10.00		00.0	
10475- AAC							<u> </u>		
Y 4.06 73.11 14.73 80.0		LTE-TDD (SC-FDMA, 1 RB, 15 MHz, 64- QAM, UL Subframe=2 3 4 7 8 9)					3.23		± 9.6 %
			-	4.06	72 11	14.70		00.0	
			Z	3.84	73.11	14.73		80.0 80.0	

10477- AAC	LTE-TDD (SC-FDMA, 1 RB, 20 MHz, 16- QAM, UL Subframe=2,3,4,7,8,9)	Х	33.66	97.84	22.10	3.23	80.0	± 9.6 %
,,,,,	G W, OL Gubilanie-2,3,4,7,0,3)	Y	9.49	83.54	18.63		80.0	
		Ż	13.79	87.64	19.42		80.0	
10478- AAC	LTE-TDD (SC-FDMA, 1 RB, 20 MHz, 64- QAM, UL Subframe=2,3,4,7,8,9)	X	4.97	75.99	15.35	3.23	80.0	± 9.6 %
		<u>Y</u>	4.02	73.00	14.68		80.0	
		Ζ	3.80	72.80	14.25		80.0	
10479- AAA	LTE-TDD (SC-FDMA, 50% RB, 1.4 MHz, QPSK, UL Subframe=2,3,4,7,8,9)	X	11.23	92.52	25.50	3.23	80.0	± 9.6 %
		Υ	6.79	83.32	22.57		80.0	
		Ζ	9.78	89.56	24.40		80.0	
10480- AAA	LTE-TDD (SC-FDMA, 50% RB, 1.4 MHz, 16-QAM, UL Subframe=2,3,4,7,8,9)	×	12.19	87.96	22.19	3.23	80.0	± 9.6 %
		Υ	8.09	81.55	20.41		80.0	
		Z	10.84	85.79	21.38		80.0	
10481- AAA	LTE-TDD (SC-FDMA, 50% RB, 1.4 MHz, 64-QAM, UL Subframe=2,3,4,7,8,9)	X	9.64	83.93	20.54	3.23	80.0	± 9.6 %
		Υ	7.10	79.15	19.25		80.0	
		Z	8.69	82.06	19.81		80.0	
10482- AAA	LTE-TDD (SC-FDMA, 50% RB, 3 MHz, QPSK, UL Subframe=2,3,4,7,8,9)	×	4.07	76.08	18.57	2.23	80.0	± 9.6 %
		Y	2.93	70.30	16.31		80.0	
10100		Z	3.58	73.62	17.49		80.0	
10483- AAA	LTE-TDD (SC-FDMA, 50% RB, 3 MHz, 16-QAM, UL Subframe=2,3,4,7,8,9)	X	6.17	78.06	18.90	2.23	80.0	± 9.6 %
		_<	5.47	75.83	18.42		80.0	
10101	1 TT TDD (00 5D) (1 TO)	Z	5.76	76.63	18.26	-	80.0	
10484- AAA	LTE-TDD (SC-FDMA, 50% RB, 3 MHz, 64-QAM, UL Subframe=2,3,4,7,8,9)	×	5.57	76.44	18.31	2.23	80.0	± 9.6 %
		Υ	5.15	74.75	18.01		80.0	<u> </u>
		Z	5.28	75.20	17.73		80.0	
10485- AAC	LTE-TDD (SC-FDMA, 50% RB, 5 MHz, QPSK, UL Subframe=2,3,4,7,8,9)	X	4.26	76.87	19.83	2.23	80.0	± 9.6 %
		Υ	3.22	71.33	17.47		80.0	
		Z	3.89	74.79	18.86		80.0	
10486- AAC	LTE-TDD (SC-FDMA, 50% RB, 5 MHz, 16-QAM, UL Subframe=2,3,4,7,8,9)	X	3.73	71.42	17.16	2.23	80.0	± 9.6 %
		Υ	3.29	68.59	15.95		80.0	
		Z	3.60	70.44	16.61		80.0	
10487- AAC	LTE-TDD (SC-FDMA, 50% RB, 5 MHz, 64-QAM, UL Subframe=2,3,4,7,8,9)	×	3.69	70.90	16.93	2.23	80.0	± 9.6 %
		Υ	3.31	68.33	15.84		80.0	
10100		Z	3.59	70.01	16.42		80.0	
10488- AAC	LTE-TDD (SC-FDMA, 50% RB, 10 MHz, QPSK, UL Subframe=2,3,4,7,8,9)	Х	4.26	74.99	19.78	2.23	80.0	± 9.6 %
		Y	3.62	71.15	17.92		80.0	
40400	LTE TOD (CO EDMA 50% DD 40 ML)	Z	4.07	73.67	19.08	0.00	80.0	1000
10489- AAC	LTE-TDD (SC-FDMA, 50% RB, 10 MHz, 16-QAM, UL Subframe=2,3,4,7,8,9)	X	3.84	70.40	17.93	2.23	80.0	± 9.6 %
		Y	3.61	68.41	16.88	ļ	80.0	
10490-	LITE-TOD (SC EDMA 50% DD 40 MILE	Z	3.82	69.88	17.56	0.00	80.0	1000
AAC AAC	LTE-TDD (SC-FDMA, 50% RB, 10 MHz, 64-QAM, UL Subframe=2,3,4,7,8,9)		3.92	70.16	17.84	2.23	80.0	± 9.6 %
	 	Y	3.71	68.30	16.86	<u> </u>	80.0	
10491- AAC	LTE-TDD (SC-FDMA, 50% RB, 15 MHz, QPSK, UL Subframe=2,3,4,7,8,9)	X	3.91 4.31	69.69 72.81	17.50 19.02	2.23	80.0 80.0	± 9.6 %
7770	QFGN, UL SUDITAITIE=2,3,4,7,0,9)	Y	3.91	70.47	17.00		00.0	
		Z	4.23	70.17	17.62		80.0	
10492-	LTE-TDD (SC-FDMA, 50% RB, 15 MHz,	X	4.23	71.98	18.53	2.02	80.0	+000
AAC	16-QAM, UL Subframe=2,3,4,7,8,9)			69.38	17.79	2.23	80.0	± 9.6 %
		1	3.99	67.95	16.95		80.0	<u> </u>
		Z	4.14	69.05	17.51	L	80.0	

April 27, 2017

10400	1. 77 77 70 70 70 70 70 70 70 70 70 70 70							
10493- AAC	LTE-TDD (SC-FDMA, 50% RB, 15 MHz, 64-QAM, UL Subframe=2,3,4,7,8,9)	X	4.19	69.21	17.72	2.23	80.0	± 9.6 %
	04-QAW, OL Subitaine-2,3,4,7,6,9)	Y	4.07	67.86	46.00		00.0	
		Z	4.07	68.91	16.93 17.46	<u> </u>	80.0 80.0	
10494-	LTE-TDD (SC-FDMA, 50% RB, 20 MHz,	X	4.78	74.65	19.59	2.23	80.0	± 9.6 %
AAC	QPSK, UL Subframe=2,3,4,7,8,9)	^	4.70	14.00	15.55	2.23	00.0	1 9.0 %
		Y	4.19	71.48	18.00		80.0	
		Z	4.61	73.56	19.01		80.0	
10495-	LTE-TDD (SC-FDMA, 50% RB, 20 MHz,	X	4.18	69.82	18.00	2.23	80.0	± 9.6 %
AAC	16-QAM, UL Subframe=2,3,4,7,8,9)							
		Y	4.02	68.34	17.12		80.0	
40400	175	Z	4.18	69.45	17.71		80.0	
10496- AAC	LTE-TDD (SC-FDMA, 50% RB, 20 MHz,	X	4.24	69.47	17.88	2.23	80.0	± 9.6 %
AAC	64-QAM, UL Subframe=2,3,4,7,8,9)	V	4.44	00.40	1- 2-			
		Y	4.11	68.12	17.07		80.0	
10497-	LTE-TDD (SC-FDMA, 100% RB, 1.4	X	4.26	69.16	17.62		80.0	
AAA	MHz, QPSK, UL Subframe=2,3,4,7,8,9)	^	2.93	71.34	15.73	2.23	80.0	± 9.6 %
	11112, Q1 011, 02 Odbitaine=2,5,4,7,6,9)	Y	2.32	67.40	44 20			
		Z	2.63	67.42 69.37	14.30 14.82	<u> </u>	80.0	
10498-	LTE-TDD (SC-FDMA, 100% RB, 1.4	X	2.00	63.90	11.38	2.23	80.0 80.0	+060
AAA	MHz, 16-QAM, UL	^	2.00	00.30	11.36	2.23	80.0	± 9.6 %
	Subframe=2,3,4,7,8,9)							
		Υ	2.08	63.63	11.61		80.0	
		Z	1.97	63.35	11.05		80.0	
10499-	LTE-TDD (SC-FDMA, 100% RB, 1.4	Х	1.91	63.18	10.88	2.23	80.0	± 9.6 %
AAA	MHz, 64-QAM, UL							
	Subframe=2,3,4,7,8,9)	 			<u> </u>			
		Y	2.05	63.20	11.27		80.0	
10500-	LTE-TDD (SC-FDMA, 100% RB, 3 MHz,	Z	1.90	62.73	10.60		80.0	
AAA	QPSK, UL Subframe=2,3,4,7,8,9)	Х	4.14	75.62	19.65	2.23	80.0	± 9.6 %
		Υ	3.33	70.97	17.55		80.0	
40504		Z	3.88	73.98	18.83		80.0	
10501- AAA	LTE-TDD (SC-FDMA, 100% RB, 3 MHz, 16-QAM, UL Subframe=2,3,4,7,8,9)	X	3.78	71.02	17.45	2.23	80.0	± 9.6 %
		Υ	3.43	68.51	16.31		80.0	
		Z	3.71	70.25	16.99		80.0	
10502- AAA	LTE-TDD (SC-FDMA, 100% RB, 3 MHz, 64-QAM, UL Subframe=2,3,4,7,8,9)	X	3.83	70.81	17.31	2.23	80.0	± 9.6 %
		Y	3.50	68.43	16.23		80.0	
		Z	3.76	70.08	16.86		80.0	
10503- AAC	LTE-TDD (SC-FDMA, 100% RB, 5 MHz, QPSK, UL Subframe=2,3,4,7,8,9)	Х	4.20	74.78	19.68	2.23	80.0	±9.6 %
		Y	3.57	70.97	17.83		80.0	
		Z	4.02	73.47	18.99		80.0	
10504- AAC	LTE-TDD (SC-FDMA, 100% RB, 5 MHz, 16-QAM, UL Subframe=2,3,4,7,8,9)	X	3.82	70.31	17.88	2.23	80.0	± 9.6 %
	-	Υ	3.59	68.32	16.83		80.0	<u> </u>
		Z	3.81	69.79	17.51		80.0	<u> </u>
10505- AAC	LTE-TDD (SC-FDMA, 100% RB, 5 MHz, 64-QAM, UL Subframe=2,3,4,7,8,9)	X	3.90	70.07	17.79	2.23	80.0	± 9.6 %
		Υ	3.70	68.21	16.81		80.0	
		Z	3.89	69.59	17.44		80.0	
10506- AAC	LTE-TDD (SC-FDMA, 100% RB, 10 MHz, QPSK, UL Subframe=2,3,4,7,8,9)	X	4.74	74.49	19.51	2.23	80.0	± 9.6 %
		Υ	4.16	71.34	17.93		80.0	· -
		Z	4.58	73.41	18.94		80.0	
10507- AAC	LTE-TDD (SC-FDMA, 100% RB, 10 MHz, 16-QAM, UL Subframe=2,3,4,7,8,9)	Х	4.16	69.76	17.96	2.23	80.0	± 9.6 %
		Υ	4.01	68.27	17.08		80.0	
		Z	4.17	69.39	17.67		80.0	

EX3DV4- SN:3600 April 27, 2017

10508- AAC	LTE-TDD (SC-FDMA, 100% RB, 10 MHz, 64-QAM, UL	Х	4.23	69.40	17.84	2.23	80.0	± 9.6 %
	Subframe=2,3,4,7,8,9)							
	10,7,1,70,0	Y	4.10	68.05	17.03		80.0	
		Z	4.24	69.09	17.58	_	80.0	
10509- AAC	LTE-TDD (SC-FDMA, 100% RB, 15 MHz, QPSK, UL Subframe=2,3,4,7,8,9)	X	4.93	72.70	18.79	2.23	80.0	± 9.6 %
		Υ	4.54	70.50	17.61		80.0	
		Z	4.85	72.01	18.38		80.0	
10510- AAC	LTE-TDD (SC-FDMA, 100% RB, 15 MHz, 16-QAM, UL Subframe=2,3,4,7,8,9)	×	4.63	69.33	17.86	2.23	80.0	± 9.6 %
		Υ	4.52	68.21	17.15		80.0	
		Z	4.65	69.07	17.63		80.0	
10511- AAC	LTE-TDD (SC-FDMA, 100% RB, 15 MHz, 64-QAM, UL Subframe=2,3,4,7,8,9)	×	4.66	69.03	17.77	2.23	80.0	± 9.6 %
		Υ	4.58	67.99	17.10		80.0	
		Z	4.69	68.81	17.56		80.0	
10512- AAC	LTE-TDD (SC-FDMA, 100% RB, 20 MHz, QPSK, UL Subframe=2,3,4,7,8,9)	X	5.30	74.65	19.41	2.23	80.0	± 9.6 %
		Y	4.69	71.80	17.99		80.0	
		Z	5.13	73.66	18.90		80.0	
10513- AAC	LTE-TDD (SC-FDMA, 100% RB, 20 MHz, 16-QAM, UL Subframe=2,3,4,7,8,9)	X	4.53	69.68	18.00	2.23	80.0	± 9.6 %
		Y	4.40	68.46	17.23		80.0	
		Z	4.54	69.37	17.75		80.0	
10514- AAC	LTE-TDD (SC-FDMA, 100% RB, 20 MHz, 64-QAM, UL Subframe=2,3,4,7,8,9)	X	4.52	69.18	17.85	2.23	80.0	± 9.6 %
		Y	4.43	68.08	17.14		80.0	
		Z	4.55	68.93	17.62		80.0	
10515- AAA	IEEE 802.11b WiFi 2.4 GHz (DSSS, 2 Mbps, 99pc duty cycle)	×	0.96	62.64	14.21	0.00	150.0	± 9.6 %
		Y	0.93	61.44	13.05		150.0	
40540	1555 000 445 MUSI 0 4 OUT (DOOD 5 5	Z	0.95	62.11	13.67		150.0	
10516- AAA	IEEE 802.11b WiFi 2.4 GHz (DSSS, 5.5 Mbps, 99pc duty cycle)	X	0.52	67.26	15.36	0.00	150.0	± 9.6 %
		Y	0.43	62.99	12.24		150.0	
10517	IEEE 000 445 WIE: 2 4 CH- (DCCC 44	Z	0.47	64.70	13.68	0.00	150.0	1000
10517- AAA	IEEE 802.11b WiFi 2.4 GHz (DSSS, 11 Mbps, 99pc duty cycle)	X	0.80	64.11	14.55	0.00	150.0	± 9.6 %
		Z	0.75 0.78	62.20 63.15	12.91 13.76		150.0 150.0	
10518- AAA	IEEE 802.11a/h WiFi 5 GHz (OFDM, 9 Mbps, 99pc duty cycle)	X	4.52	66.57	16.08	0.00	150.0	± 9.6 %
		Y	4.54	66.18	15.76		150.0	
		Z	4.50	66.43	15.93		150.0	
10519- AAA	IEEE 802.11a/h WiFi 5 GHz (OFDM, 12 Mbps, 99pc duty cycle)	X	4.71	66.81	16.20	0.00	150.0	± 9.6 %
-		Υ	4.74	66.45	15.91		150.0	
		Z	4.69	66.67	16.06		150.0	
10520- AAA	IEEE 802.11a/h WiFi 5 GHz (OFDM, 18 Mbps, 99pc duty cycle)	X	4.56	66.76	16.12	0.00	150.0	± 9.6 %
		Y	4.58	66.39	15.81	<u></u>	150.0	ļ
10521- AAA	IEEE 802.11a/h WiFi 5 GHz (OFDM, 24 Mbps, 99pc duty cycle)	X	4.54 4.49	66.61 66.75	15.96 16.10	0.00	150.0 150.0	± 9.6 %
	pu, cope and ojoio/	Y	4.52	66.37	15.78		150.0	
		ż	4.47	66.59	15.94		150.0	
10522- AAA	IEEE 802.11a/h WiFi 5 GHz (OFDM, 36 Mbps, 99pc duty cycle)	X	4.55	66.84	16.19	0.00	150.0	± 9.6 %
		Y	4.57	66.42	15.85		150.0	
		Z	4.53	66.69	16.03		150.0	

10523-	IEEE 802.11a/h WiFi 5 GHz (OFDM, 48	 V 	1.40	00.70	10.00	0.00	1 450.0	
AAA	Mbps, 99pc duty cycle)	X	4.43	66.70	16.03	0.00	150.0	± 9.6 %
,,,,,	ivibbs, cope daty cycle)	Y	4.44	66.28	15.69	-	150.0	
		Ż	4.41	66.55	15.88		150.0	
10524-	IEEE 802.11a/h WiFi 5 GHz (OFDM, 54	X	4.49	66.76	16.15	0.00	150.0	± 9.6 %
AAA	Mbps, 99pc duty cycle)	^	4.40	00.70	10.13	0.00	130.0	1 9.0 %
		Y	4.52	66.35	15.82		150.0	
		Ż	4.47	66.60	16.00		150.0	
10525-	IEEE 802.11ac WiFi (20MHz, MCS0,	X	4.48	65.81	15.74	0.00	150.0	± 9.6 %
AAA	99pc duty cycle)					3.55		-0.0 %
		Υ	4.48	65.39	15.41		150.0	
		Z	4.46	65.66	15.59		150.0	
10526-	IEEE 802.11ac WiFi (20MHz, MCS1,	X	4.65	66.17	15.89	0.00	150.0	± 9.6 %
AAA	99pc duty cycle)	 					<u> </u>	
		Y	4.66	65.76	15.55		150.0	
10527-	IEEE 000 44 - WEE (OOM) A MOOO	Z	4.62	66.01	15.73		150.0	
AAA	IEEE 802.11ac WiFi (20MHz, MCS2, 99pc duty cycle)	X	4.57	66.12	15.83	0.00	150.0	± 9.6 %
7///	99pc duty cycle)	 , 	4.50	05.74	1-10			
		Z	4.58	65.71	15.49		150.0	
10528-	IEEE 802.11ac WiFi (20MHz, MCS3,	X	4.54	65.96	15.67	0.00	150.0	
AAA	99pc duty cycle)	^	4.58	66.14	15.86	0.00	150.0	± 9.6 %
	Jopo daty dyoic)	Y	4.60	65.73	15.52		450.0	
		Ż	4.56	65.98	15.70		150.0	
10529-	IEEE 802.11ac WiFi (20MHz, MCS4,	X	4.58	66.14	15.86	0.00	150.0 150.0	+ 0 6 0/
AAA	99pc duty cycle)	^	4.00	00.14	13.00	0.00	150.0	± 9.6 %
		Y	4.60	65.73	15.52		150.0	
		Z	4.56	65.98	15.70		150.0	
10531-	IEEE 802.11ac WiFi (20MHz, MCS6,	X	4.57	66.24	15.87	0.00	150.0	± 9.6 %
AAA	99pc duty cycle)					0.00	100.0	1 3.0 %
		Y	4.59	65.83	15.53		150.0	
		Z	4.54	66.07	15.71		150.0	
10532-	IEEE 802.11ac WiFi (20MHz, MCS7,	X	4.43	66.09	15.80	0.00	150.0	± 9.6 %
AAA	99pc duty cycle)							
		Y	4.45	65.67	15.46		150.0	
		Z	4.41	65.92	15.63		150.0	
10533-	IEEE 802.11ac WiFi (20MHz, MCS8,	X	4.59	66.19	15.85	0.00	150.0	± 9.6 %
_AAA	99pc duty cycle)							
		Y	4.60	65.76	15.51		150.0	
40504	1555 000 44 MIS (400 M)	Z	4.57	66.03	15.69		150.0	
10534- AAA	IEEE 802.11ac WiFi (40MHz, MCS0,	X	5.12	66.27	15.94	0.00	150.0	± 9.6 %
	99pc duty cycle)	 -,,- 						
		Y	5.13	65.96	15.65		150.0	
10535-	IEEE 802.11ac WiFi (40MHz, MCS1,	Z	5.10	66.14	15.80		150.0	
AAA	99pc duty cycle)	X	5.19	66.45	16.01	0.00	150.0	± 9.6 %
		T	5.19	66 11	45.74		450.0	
		Z	5.19	66.11 66.31	15.71		150.0	
10536-	IEEE 802.11ac WiFi (40MHz, MCS2,	X	5.05	66.39	15.88	0.00	150.0	1000
AAA	99pc duty cycle)	^	5.05	00.38	15.97	0.00	150.0	± 9.6 %
		Y	5.06	66.05	15.67	 	150.0	
		Z	5.03	66.25	15.83	 	150.0	
10537-	IEEE 802.11ac WiFi (40MHz, MCS3,	$\frac{1}{x}$	5.11	66.36	15.96	0.00	150.0	+060/
AAA	99pc duty cycle)	``	2	33.30	10.30] 0.00	150.0	± 9.6 %
		Y	5.12	66.04	15.66		150.0	
		Z	5.09	66.23	15.82		150.0	
10538-	IEEE 802.11ac WiFi (40MHz, MCS4,	X	5.20	66.39	16.01	0.00	150.0	± 9.6 %
AAA	99pc duty cycle)					5.55	.55.5	± 0.0 /0
		Y	5.23	66.10	15.74		150.0	
40540		Z	5.18	66.26	15.88		150.0	
10540-	IEEE 802.11ac WiFi (40MHz, MCS6,	X	5.14	66.41	16.03	0.00	150.0	± 9.6 %
AAA	99pc duty cycle)	<u> </u>						/0
		Y	5.14	66.07	15.73		150.0	
	1	Z	5.11	66.27	15.89		150.0	

EX3DV4— SN:3600 April 27, 2017

		, ,						
10541-	IEEE 802.11ac WiFi (40MHz, MCS7,	X	5.11	66.27	15.96	0.00	150.0	± 9.6 %
AAA	99pc duty cycle)	Y	5.12	65.00	45.00		450.0	
	-	Z	5.12	65.96 66.14	15.68 15.82		150.0 150.0	
10542-	IEEE 802.11ac WiFi (40MHz, MCS8,	X	5.26	66.35	16.01	0.00	150.0	± 9.6 %
AAA	99pc duty cycle)	^	0.20	00.00	10.01	0.00	100.0	1 3.0 70
	1	Y	5.28	66.05	15.74		150.0	
		Z	5.24	66.23	15.88		150.0	
10543-	IEEE 802.11ac WiFi (40MHz, MCS9,	X	5.34	66.39	16.05	0.00	150.0	± 9.6 %
AAA	99pc duty cycle)	1						
		Y	5.36	66.09	15.78		150.0	
40544	1555 000 44 MUST (000 M I - MOOO	Z	5.32	66.26	15.92	0.00	150.0	1000
10544-	IEEE 802.11ac WiFi (80MHz, MCS0, 99pc duty cycle)	X	5.43	66.40	15.94	0.00	150.0	± 9.6 %
AAA	99pc duty cycle)	1	5.43	66.12	15.68		150.0	•
		Ż	5.41	66.29	15.82	-	150.0	
10545-	IEEE 802.11ac WiFi (80MHz, MCS1,	 	5.62	66.80	16.09	0.00	150.0	± 9.6 %
AAA	99pc duty cycle)							
		Y	5.62	66.50	15.82		150.0	
		Z	5.59	66.67	15.96		150.0	
10546-	IEEE 802.11ac WiFi (80MHz, MCS2,	X	5.49	66.61	16.01	0.00	150.0	± 9.6 %
AAA	99pc duty cycle)	4		0000	4		450.5	ļ
		Y	5.51	66.35	15.75		150.0	
	1777 000 11 1117: (00111 11000	Z	5.47	66.48	15.88	0.00	150.0	1000
10547-	IEEE 802.11ac WiFi (80MHz, MCS3,	X	5.56	66.64	16.02	0.00	150.0	± 9.6 %
AAA	99pc duty cycle)	Y	5.59	66.41	15.78		150.0	
_		Ż	5.54	66.52	15.90		150.0	
10548-	IEEE 802.11ac WiFi (80MHz, MCS4,	$\frac{1}{x}$	5.79	67.52	16.43	0.00	150.0	± 9.6 %
AAA	99pc duty cycle)	^	0.70	01.02		0.00	100.0	20.0 %
,,,,,		Y	5.83	67.28	16.18		150.0	
		Z	5.75	67.34	16.28		150.0	
10550-	IEEE 802.11ac WiFi (80MHz, MCS6,	X	5.52	66.62	16.02	0.00	150.0	± 9.6 %
AAA	99pc duty cycle)							
		Υ	5.53	66.33	15.76		150.0	
		Z	5.50	66.50	15.90	0.00	150.0	1000
10551- AAA	IEEE 802.11ac WiFi (80MHz, MCS7, 99pc duty cycle)	Х	5.53	66.66	16.01	0.00	150.0	± 9.6 %
		Y	5.54	66.38	15.74		150.0	
		Z	5.50	66.54	15.88		150.0	
10552- AAA	IEEE 802.11ac WiFi (80MHz, MCS8, 99pc duty cycle)	X	5.44	66.47	15.92	0.00	150.0	± 9.6 %
		Υ	5.45	66.18	15.65		150.0	
		Z	5.42	66.36	15.80		150.0	
10553- AAA	IEEE 802.11ac WiFi (80MHz, MCS9, 99pc duty cycle)	Х	5.53	66.51	15.97	0.00	150.0	± 9.6 %
		Y	5.54	66.25	15.72		150.0	
		Z	5.51	66.40	15.85		150.0	
10554- AAB	IEEE 802.11ac WiFi (160MHz, MCS0, 99pc duty cycle)	X	5.84	66.77	16.03	0.00	150.0	± 9.6 %
		Y	5.83	66.51	15.79		150.0	
		Z	5.82	66.66	15.92		150.0	
10555- AAB	IEEE 802.11ac WiFi (160MHz, MCS1, 99pc duty cycle)	X	5.96	67.06	16.16	0.00	150.0	± 9.6 %
		Υ	5.96	66.80	15.91		150.0	
		Z	5.94	66.94	16.04		150.0	<u> </u>
10556- AAB	IEEE 802.11ac WiFi (160MHz, MCS2, 99pc duty cycle)	Х	5.98	67.11	16.18	0.00	150.0	± 9.6 %
		Y	5.98	66.84	15.92		150.0	
		Z	5.96	66.99	16.06		150.0	
10557- AAB	IEEE 802.11ac WiFi (160MHz, MCS3, 99pc duty cycle)	X	5.95	67.02	16.15	0.00	150.0	± 9.6 %
		Y	5.96	66.77	15.91		150.0	
		Z	5.93	66.90	16.03		150.0	

10558- AAB	IEEE 802.11ac WiFi (160MHz, MCS4, 99pc duty cycle)	X	6.00	67.17	16.24	0.00	150.0	± 9.6 %
	cope duty dycic)	Y	6.01	66.93	16.04		450.0	
		Z	5.97	67.05	16.01 16.12		150.0	
10560- AAB	IEEE 802.11ac WiFi (160MHz, MCS6, 99pc duty cycle)	X	5.99	67.04	16.12	0.00	150.0 150.0	± 9.6 %
7470		Y	6.04	60.00	45.00		1	
		Z	6.01	66.80	15.98	<u> </u>	150.0	
10561-	IEEE 802.11ac WiFi (160MHz, MCS7,	X	5.97 5.92	66.92	16.10	0.00	150.0	<u> </u>
AAB	99pc duty cycle)			67.00	16.23	0.00	150.0	± 9.6 %
		Y	5.92	66.75	15.99		150.0	
10562-	IEEE 802.11ac WiFi (160MHz, MCS8,	Z	5.89	66.88	16.11		150.0	
AAB	99pc duty cycle)		6.03	67.37	16.42	0.00	150.0	± 9.6 %
		7	6.05	67.15	16.19		150.0	
10563-	IEEE 802.11ac WiFi (160MHz, MCS9,	Z	6.00	67.23	16.29		150.0	
AAB	99pc duty cycle)	X	6.25	67.63	16.51	0.00	150.0	± 9.6 %
·		Υ_	6.38	67.69	16.41		150.0	
10564-	IEEE 200 445 WEE 0 4 OU - (DOOD	Z	6.21	67.45	16.35		150.0	
AAA	IEEE 802.11g WiFi 2.4 GHz (DSSS- OFDM, 9 Mbps, 99pc duty cycle)	X	4.86	66.69	16.27	0.46	150.0	± 9.6 %
		Υ	4.88	66.33	15.98		150.0	
40505		Z	4.84	66.56	16.13		150.0	
10565- AAA	IEEE 802.11g WiFi 2.4 GHz (DSSS- OFDM, 12 Mbps, 99pc duty cycle)	X	5.08	67.12	16.58	0.46	150.0	± 9.6 %
		Υ	5.12	66.81	16.31		150.0	
40500		Z	5.06	67.00	16.45		150.0	
10566- AAA	IEEE 802.11g WiFi 2.4 GHz (DSSS- OFDM, 18 Mbps, 99pc duty cycle)	X	4.92	66.97	16.40	0.46	150.0	± 9.6 %
		Y	4.95	66.64	16.12		150.0	
		Z	4.90	66.84	16.26		150.0	
10567- AAA	IEEE 802.11g WiFi 2.4 GHz (DSSS- OFDM, 24 Mbps, 99pc duty cycle)	X	4.94	67.33	16.73	0.46	150.0	± 9.6 %
		Y	4.97	67.01	16.46		150.0	
		Z	4.92	67.21	16.60		150.0	
10568- AAA	IEEE 802.11g WiFi 2.4 GHz (DSSS- OFDM, 36 Mbps, 99pc duty cycle)	X	4.83	66.77	16.19	0.46	150.0	± 9.6 %
		Y	4.86	66.38	15.87		150.0	
		Z	4.81	66.62	16.04		150.0	
10569- AAA	IEEE 802.11g WiFi 2.4 GHz (DSSS- OFDM, 48 Mbps, 99pc duty cycle)	Х	4.90	67.41	16.79	0.46	150.0	± 9.6 %
		Y	4.92	67.06	16.50		150.0	
		Z	4.88	67.30	16.67		150.0	
10570- AAA	IEEE 802.11g WiFi 2.4 GHz (DSSS- OFDM, 54 Mbps, 99pc duty cycle)	X	4.93	67.27	16.73	0.46	150.0	± 9.6 %
		Y	4.96	66.93	16.44		150.0	
		Z	4.91	67.15	16.60		150.0	
10571- AAA	IEEE 802.11b WiFi 2.4 GHz (DSSS, 1 Mbps, 90pc duty cycle)	Х	1.19	64.39	15.42	0.46	130.0	± 9.6 %
		Y	1.15	62.99	14.19		130.0	
		Z	1.19	63.89	14.90		130.0	
10572- AAA	IEEE 802.11b WiFi 2.4 GHz (DSSS, 2 Mbps, 90pc duty cycle)	X	1.20	64.93	15.75	0.46	130.0	± 9.6 %
		Y	1.16	63.39	14.44		130.0	
		Z	1.20	64.36	15.20		130.0	
10573- AAA	IEEE 802.11b WiFi 2.4 GHz (DSSS, 5.5 Mbps, 90pc duty cycle)	X	1.89	82.87	21.90	0.46	130.0	± 9.6 %
		Y	0.91	69.55	15.77		130.0	
								
		Z	1.25	/5.14	เาะเกา		1 130 O	
10574- AAA	IEEE 802.11b WiFi 2.4 GHz (DSSS, 11 Mbps, 90pc duty cycle)	X	1.25 1.30	75.14 70.12	18.61 18.33	0.46	130.0 130.0	± 9.6 %
	IEEE 802.11b WiFi 2.4 GHz (DSSS, 11 Mbps, 90pc duty cycle)					0.46		± 9.6 %

40575		1 1/1	4.05				T	
10575-	IEEE 802.11g WiFi 2.4 GHz (DSSS-	X	4.65	66.50	16.34	0.46	130.0	± 9.6 %
AAA	OFDM, 6 Mbps, 90pc duty cycle)	Y	4.67	66.15	16.04		120.0	<u> </u>
		Z	4.64	66.39	16.04		130.0 130.0	
10576-	IEEE 802.11g WiFi 2.4 GHz (DSSS-	X	4.67	66.66	16.40	0.46		+06%
AAA	OFDM, 9 Mbps, 90pc duty cycle)					0.46	130.0	± 9.6 %
		Y	4.70	66.30	16.11		130.0	
		Z	4.66	66.55	16.27		130.0	
10577- AAA	IEEE 802.11g WiFi 2.4 GHz (DSSS- OFDM, 12 Mbps, 90pc duty cycle)	X	4.87	66.95	16.57	0.46	130.0	± 9.6 %
		Y	4.91	66.62	16.29		130.0	
		Z	4.86	66.83	16.44		130.0	
10578- AAA	IEEE 802.11g WiFi 2.4 GHz (DSSS- OFDM, 18 Mbps, 90pc duty cycle)	Х	4.77	67.08	16.66	0.46	130.0	± 9.6 %
		Υ	4.81	66.76	16.38		130.0	
		Z	4.76	66.98	16.53		130.0	
10579- AAA	IEEE 802.11g WiFi 2.4 GHz (DSSS- OFDM, 24 Mbps, 90pc duty cycle)	X	4.54	66.42	16.01	0.46	130.0	± 9.6 %
		Y	4.57	66.06	15.69		130.0	
		Z	4.52	66.28	15.85		130.0	
10580- AAA	IEEE 802.11g WiFi 2.4 GHz (DSSS- OFDM, 36 Mbps, 90pc duty cycle)	Х	4.59	66.47	16.04	0.46	130.0	± 9.6 %
		Y	4.62	66.07	15.70		130.0	i
		Z	4.57	66.32	15.88		130.0	
10581- AAA	IEEE 802.11g WiFi 2.4 GHz (DSSS- OFDM, 48 Mbps, 90pc duty cycle)	Х	4.67	67.12	16.60	0.46	130.0	± 9.6 %
		Y	4.70	66.77	16.30		130.0	
		Z	4.65	67.00	16.47		130.0	
10582- AAA	IEEE 802.11g WiFi 2.4 GHz (DSSS- OFDM, 54 Mbps, 90pc duty cycle)	Х	4.49	66.19	15.81	0.46	130.0	± 9.6 %
		Y	4.53	65.83	15.48		130.0	
		Z	4.47	66.05	15.65		130.0	
10583- AAA	IEEE 802.11a/h WiFi 5 GHz (OFDM, 6 Mbps, 90pc duty cycle)	X	4.65	66.50	16.34	0.46	130.0	± 9.6 %
·		Y	4.67	66.15	16.04		130.0	
-		Z	4.64	66.39	16.21		130.0	
10584- AAA	IEEE 802.11a/h WiFi 5 GHz (OFDM, 9 Mbps, 90pc duty cycle)	X	4.67	66.66	16.40	0.46	130.0	± 9.6 %
		Y	4.70	66.30	16.11		130.0	
		Z	4.66	66.55	16.27		130.0	
10585- AAA	IEEE 802.11a/h WiFi 5 GHz (OFDM, 12 Mbps, 90pc duty cycle)	Х	4.87	66.95	16.57	0.46	130.0	± 9.6 %
		Y	4.91	66.62	16.29		130.0	
		Z	4.86	66.83	16.44		130.0	
10586- AAA	IEEE 802.11a/h WiFi 5 GHz (OFDM, 18 Mbps, 90pc duty cycle)	Х	4.77	67.08	16.66	0.46	130.0	± 9.6 %
		Υ	4.81	66.76	16.38		130.0	
		Z	4.76	66.98	16.53		130.0	
10587- AAA	IEEE 802.11a/h WiFi 5 GHz (OFDM, 24 Mbps, 90pc duty cycle)	X	4.54	66.42	16.01	0.46	130.0	± 9.6 %
		Υ	4.57	66.06	15.69		130.0	
		Z	4.52	66.28	15.85		130.0	
10588- AAA	IEEE 802.11a/h WiFi 5 GHz (OFDM, 36 Mbps, 90pc duty cycle)	X	4.59	66.47	16.04	0.46	130.0	± 9.6 %
		Υ	4.62	66.07	15.70		130.0	
		Z	4.57	66.32	15.88		130.0	
10589- AAA	IEEE 802.11a/h WiFi 5 GHz (OFDM, 48 Mbps, 90pc duty cycle)	Х	4.67	67.12	16.60	0.46	130.0	± 9.6 %
		Υ	4.70	66.77	16.30		130.0	
		Z	4.65	67.00	16.47		130.0	
10590- AAA	IEEE 802.11a/h WiFi 5 GHz (OFDM, 54 Mbps, 90pc duty cycle)	Х	4.49	66.19	15.81	0.46	130.0	± 9.6 %
		Y	4.53	65.83	15.48	 	130.0	
		, , ,	4.00	00.00	10.40		1 130.0	

10591-	IEEE 802.11n (HT Mixed, 20MHz,	Тх	4.80	66.56	16.44	0.46	1 420 0	1060
AAA	MCS0, 90pc duty cycle)	^	4.00	00.00	10.44	0.46	130.0	± 9.6 %
		Y	4.83	66.24	16.16		130.0	
		Z	4.79	66.46	16.32		130.0	
10592- AAA	IEEE 802.11n (HT Mixed, 20MHz, MCS1, 90pc duty cycle)	Х	4.95	66.89	16.57	0.46	130.0	± 9.6 %
		Y	4.99	66.58	16.29		130.0	
10502	1555 000 44 - (1574 t) 1 000 t)	Z	4.94	66.79	16.45		130.0	
10593- AAA	IEEE 802.11n (HT Mixed, 20MHz, MCS2, 90pc duty cycle)	X	4.87	66.81	16.46	0.46	130.0	± 9.6 %
		Z	4.91	66.49	16.18		130.0	
10594- AAA	IEEE 802.11n (HT Mixed, 20MHz, MCS3, 90pc duty cycle)	X	4.86 4.93	66.69 66.97	16.33 16.61	0.46	130.0 130.0	± 9.6 %
		Y	4.97	66.65	16.33		130.0	
		Z	4.91	66.86	16.48		130.0	
10595- AAA	IEEE 802.11n (HT Mixed, 20MHz, MCS4, 90pc duty cycle)	Х	4.89	66.92	16.51	0.46	130.0	± 9.6 %
		Y	4.93	66.60	16.22		130.0	
10506	IEEE 902 44- /UT Miles 1 000 11	Z	4.88	66.81	16.38		130.0	
10596- AAA	IEEE 802.11n (HT Mixed, 20MHz, MCS5, 90pc duty cycle)	X	4.83	66.92	16.51	0.46	130.0	± 9.6 %
		Y	4.87	66.58	16.21		130.0	
10597-	IEEE 802.11n (HT Mixed, 20MHz,	Z	4.82 4.78	66.80	16.37	0.10	130.0	
AAA	MCS6, 90pc duty cycle)	Ŷ	4.76	66.83	16.40	0.46	130.0	± 9.6 %
		Z	4.02	66.49 66.70	16.10		130.0	
10598- AAA	IEEE 802.11n (HT Mixed, 20MHz, MCS7, 90pc duty cycle)	X	4.76	67.04	16.26 16.64	0.46	130.0 130.0	± 9.6 %
		Y	4.80	66.73	16.36		130.0	
		Z	4.75	66.92	16.51		130.0	
10599- AAA	IEEE 802.11n (HT Mixed, 40MHz, MCS0, 90pc duty cycle)	X	5.47	67.12	16.66	0.46	130.0	± 9.6 %
		Υ	5.50	66.85	16.41		130.0	
10600-	IEEE 000 44 - (UT Mind A 40MU	Z	5.46	67.03	16.55		130.0	
AAA	IEEE 802.11n (HT Mixed, 40MHz, MCS1, 90pc duty cycle)	X	5.59	67.50	16.83	0.46	130.0	± 9.6 %
	 	<u> </u>	5.65	67.29	16.59		130.0	
10601- AAA	IEEE 802.11n (HT Mixed, 40MHz, MCS2, 90pc duty cycle)	X	5.57 5.49	67.38 67.27	16.70 16.73	0.46	130.0 130.0	± 9.6 %
		Y	5.53	67.02	16.48		130.0	
		Z	5.47	67.16	16.60		130.0	
10602- AAA	IEEE 802.11n (HT Mixed, 40MHz, MCS3, 90pc duty cycle)	X	5.58	67.30	16.67	0.46	130.0	± 9.6 %
		Y	5.61	67.01	16.39		130.0	
10600		Z	5.57	67.20	16.54		130.0	
10603- AAA	IEEE 802.11n (HT Mixed, 40MHz, MCS4, 90pc duty cycle)	X	5.66	67.60	16.94	0.46	130.0	± 9.6 %
	 	Z	5.71	67.36	16.69		130.0	
10604-	IEEE 802.11n (HT Mixed, 40MHz,	X	5.64 5.48	67.49 67.09	16.82	0.40	130.0	. 0 0 0
AAA	MCS5, 90pc duty cycle)	1	5.50	66.81	16.68 16.41	0.46	130.0	± 9.6 %
		Z	5.47	67.01	16.41		130.0 130.0	
10605- AAA	IEEE 802.11n (HT Mixed, 40MHz, MCS6, 90pc duty cycle)	X	5.58	67.41	16.84	0.46	130.0	± 9.6 %
		Y	5.60	67.10	16.55		130.0	
		Z	5.56	67.29	16.71		130.0	
10606- AAA	IEEE 802.11n (HT Mixed, 40MHz, MCS7, 90pc duty cycle)	X	5.34	66.79	16.39	0.46	130.0	± 9.6 %
		Y	5.38	66.58	16.15		130.0	
		Z	5.32	66.67	16.26		130.0	

EX3DV4- SN:3600 April 27, 2017

	1	1 N T						
10607-	IEEE 802.11ac WiFi (20MHz, MCS0,	×	4.63	65.86	16.06	0.46	130.0	± 9.6 %
AAA	90pc duty cycle)	Y	4.65	65.48	15.74		130.0	
		Z	4.62	65.75	15.74		130.0	
10608-	IEEE 802.11ac WiFi (20MHz, MCS1,	 	4.82	66.26	16.22	0.46	130.0	± 9.6 %
AAA	90pc duty cycle)	^	4.02	00.20	10.22	0.40	130.0	1 3.0 %
70.01	Cope daty dyoic)	Y	4.84	65.89	15.91		130.0	
		Ż	4.80	66.14	16.09		130.0	
10609-	IEEE 802.11ac WiFi (20MHz, MCS2,	 	4.71	66.12	16.06	0.46	130.0	± 9.6 %
AAA	90pc duty cycle)	``					''	
		Y	4.73	65.73	15.74		130.0	-
		Z	4.69	65.98	15.92		130.0	
10610-	IEEE 802.11ac WiFi (20MHz, MCS3,	X	4.76	66.27	16.22	0.46	130.0	± 9.6 %
AAA	90pc duty cycle)							
		Y	4.78	65.89	15.91		130.0	
		Z	4.74	66.14	16.08		130.0	
10611-	IEEE 802.11ac WiFi (20MHz, MCS4,	X	4.67	66.08	16.07	0.46	130.0	± 9.6 %
AAA	90pc duty cycle)							
		Υ	4.70	65.71	15.76		130.0	
		Z	4.66	65.95	15.93		130.0	
10612-	IEEE 802.11ac WiFi (20MHz, MCS5,	X	4.68	66.24	16.12	0.46	130.0	± 9.6 %
AAA	90pc duty cycle)	 		07.55	4===		100.5	
		Y	4.71	65.83	15.78	ļ	130.0	
		Z	4.66	66.09	15.97		130.0	
10613-	IEEE 802.11ac WiFi (20MHz, MCS6,	X	4.69	66.12	16.01	0.46	130.0	± 9.6 %
AAA	90pc duty cycle)	- , 	4.70	6F 7F	15.68		130.0	
		Y	4.72 4.67	65.75 65.98	15.86		130.0	
40044	IEEE 000 44 MIEI (20MI MCS7	$\frac{2}{X}$	4.63	66.28	16.22	0.46	130.0	± 9.6 %
10614-	IEEE 802.11ac WiFi (20MHz, MCS7,	^	4.03	00.20	10.22	0.40	130.0	1 9.0 %
AAA	90pc duty cycle)	TY	4.65	65.91	15.91		130.0	
_		Ż	4.61	66.15	16.08		130.0	
10615-	IEEE 802.11ac WiFi (20MHz, MCS8,	X	4.68	65.93	15.87	0.46	130.0	± 9.6 %
AAA	90pc duty cycle)	^	4.00	00.00	10.0.	0.40	100.0	1 20.0 %
7001	Joseph Gary Gyordy	Y	4.70	65.53	15.53		130.0	
		Z	4.66	65.79	15.72		130.0	
10616-	IEEE 802.11ac WiFi (40MHz, MCS0,	X	5.28	66.36	16.26	0.46	130.0	± 9.6 %
AAA	90pc duty cycle)							
		Y	5.31	66.07	16.00		130.0	
		Z	5.27	66.25	16.14		130.0	
10617-	IEEE 802.11ac WiFi (40MHz, MCS1,	Х	5.35	66.53	16.32	0.46	130.0	± 9.6 %
AAA	90pc duty cycle)							
		Υ	5.36	66.19	16.02		130.0	
		Z	5.33	66.41	16.19		130.0	
10618-	IEEE 802.11ac WiFi (40MHz, MCS2,	X	5.23	66.53	16.33	0.46	130.0	± 9.6 %
AAA	90pc duty cycle)							
		Υ	5.25	66.22	16.05		130.0	
		Z	5.22	66.41	16.21		130.0	
10619-	IEEE 802.11ac WiFi (40MHz, MCS3,	X	5.25	66.35	16.18	0.46	130.0	± 9.6 %
AAA	90pc duty cycle)			<u> </u>				
	I	Y	5.28	66.06	15.91	<u> </u>	130.0	
			5.23	66.23	16.06	<u> </u>	130.0	
10000		Z						
10620-	IEEE 802.11ac WiFi (40MHz, MCS4,	X	5.34	66.40	16.26	0.46	130.0	± 9.6 %
10620- AAA	IEEE 802.11ac WiFi (40MHz, MCS4, 90pc duty cycle)	Х	5.34	66.40		0.46	<u> </u>	± 9.6 %
		X	5.34 5.38	66.40 66.14	16.00	0.46	130.0	± 9.6 %
AAA	90pc duty cycle)	X Y Z	5.34 5.38 5.33	66.40 66.14 66.28	16.00 16.13		130.0 130.0	
10621-	90pc duty cycle) IEEE 802.11ac WiFi (40MHz, MCS5,	X	5.34 5.38	66.40 66.14	16.00	0.46	130.0	± 9.6 % ± 9.6 %
AAA	90pc duty cycle)	X Y Z X	5.34 5.38 5.33 5.34	66.40 66.14 66.28 66.50	16.00 16.13 16.42		130.0 130.0 130.0	
10621-	90pc duty cycle) IEEE 802.11ac WiFi (40MHz, MCS5,	X Y Z X	5.34 5.38 5.33 5.34 5.37	66.40 66.14 66.28 66.50 66.24	16.00 16.13 16.42		130.0 130.0 130.0	
10621- AAA	90pc duty cycle) IEEE 802.11ac WiFi (40MHz, MCS5, 90pc duty cycle)	X Y Z X Y	5.34 5.38 5.33 5.34 5.37 5.33	66.40 66.14 66.28 66.50 66.24 66.40	16.00 16.13 16.42 16.17 16.31	0.46	130.0 130.0 130.0 130.0 130.0	± 9.6 %
10621- AAA	90pc duty cycle) IEEE 802.11ac WiFi (40MHz, MCS5, 90pc duty cycle) IEEE 802.11ac WiFi (40MHz, MCS6,	X Y Z X	5.34 5.38 5.33 5.34 5.37	66.40 66.14 66.28 66.50 66.24	16.00 16.13 16.42		130.0 130.0 130.0	
10621- AAA	90pc duty cycle) IEEE 802.11ac WiFi (40MHz, MCS5, 90pc duty cycle)	X Y Z X Y	5.34 5.38 5.33 5.34 5.37 5.33	66.40 66.14 66.28 66.50 66.24 66.40	16.00 16.13 16.42 16.17 16.31	0.46	130.0 130.0 130.0 130.0 130.0	± 9.6 %

10623-	IEEE 802.11ac WiFi (40MHz, MCS7,	Tx	5.23	66.21	16.15	0.46	130.0	± 9.6 %
AAA	90pc duty cycle)		0.20	00.21	10.13	0.40	130.0	19.0%
		Υ	5.25	65.91	15.87		130.0	
10624-	IEEE 200 44 WEE 4404 H. MOOR	Z	5.22	66.10	16.03		130.0	
AAA	IEEE 802.11ac WiFi (40MHz, MCS8, 90pc duty cycle)	X	5.42	66.41	16.31	0.46	130.0	± 9.6 %
		<u> </u>	5.45	66.13	16.05		130.0	
10625-	IEEE 802.11ac WiFi (40MHz, MCS9,	Z	5.41	66.30	16.19	2.42	130.0	
AAA	90pc duty cycle)	Y	5.78 5.83	67.35	16.83	0.46	130.0	± 9.6 %
		Z	5.75	67.13 67.20	16.60		130.0	
10626- AAA	IEEE 802.11ac WiFi (80MHz, MCS0, 90pc duty cycle)	X	5.58	66.43	16.69 16.23	0.46	130.0 130.0	± 9.6 %
		TY	5.59	66.16	15.97		130.0	
		Z	5.56	66.33	16.11		130.0	
10627- AAA	IEEE 802.11ac WiFi (80MHz, MCS1, 90pc duty cycle)	Х	5.81	66.97	16.46	0.46	130.0	± 9.6 %
		Υ	5.82	66.69	16.19		130.0	
40000		Z	5.79	66.85	16.34		130.0	
10628- AAA	IEEE 802.11ac WiFi (80MHz, MCS2, 90pc duty cycle)	X	5.61	66.53	16.18	0.46	130.0	± 9.6 %
		Y	5.63	66.28	15.92		130.0	
10629-	IFFE 000 44 MITH (000 H)	Z	5.59	66.41	16.05		130.0	
AAA	IEEE 802.11ac WiFi (80MHz, MCS3, 90pc duty cycle)	Х	5.69	66.58	16.20	0.46	130.0	± 9.6 %
		<u> </u>	5.72	66.37	15.96		130.0	
10630-	IEEE 802 1100 W/IEI (80ML) - MCCA	Z	5.67	66.46	16.07		130.0	
AAA	IEEE 802.11ac WiFi (80MHz, MCS4, 90pc duty cycle)	X	6.10	68.01	16.91	0.46	130.0	± 9.6 %
		1 <u>Y</u>	6.16	67.84	16.70		130.0	
10631-	IEEE 802.11ac WiFi (80MHz, MCS5,	Z	6.05	67.80	16.74		130.0	
AAA	90pc duty cycle)	X	6.00	67.81	16.99	0.46	130.0	± 9.6 %
		Y	6.07	67.68	16.81		130.0	
10632-	IEEE 802.11ac WiFi (80MHz, MCS6,	Z	5.98	67.68	16.87		130.0	
AAA	90pc duty cycle)	X	5.78	67.01	16.61	0.46	130.0	± 9.6 %
		Y	5.80	66.76	16.37		130.0	
10633-	IEEE 802.11ac WiFi (80MHz, MCS7,	Z	5.76	66.92	16.51		130.0	
AAA	90pc duty cycle)	X	5.67	66.68	16.28	0.46	130.0	± 9.6 %
		Y	5.70	66.45	16.04		130.0	
10634-	IEEE 802.11ac WiFi (80MHz, MCS8,	<u>Z</u>	5.66	66.58	16.17	2.12	130.0	
AAA	90pc duty cycle)	X	5.66	66.70	16.35	0.46	130.0	± 9.6 %
		Z	5.69 5.64	66.48 66.60	16.12		130.0	
10635- AAA	IEEE 802.11ac WiFi (80MHz, MCS9, 90pc duty cycle)	X	5.55	66.09	16.24 15.79	0.46	130.0 130.0	± 9.6 %
		Y	5.58	65.84	15.53		130.0	
		Z	5.53	65.97	15.66		130.0	
10636- AAB	IEEE 802.11ac WiFi (160MHz, MCS0, 90pc duty cycle)	X	5.99	66.80	16.32	0.46	130.0	± 9.6 %
		Υ	6.00	66.57	16.09		130.0	
		Z	5.98	66.70	16.21		130.0	
10637- AAB	IEEE 802.11ac WiFi (160MHz, MCS1, 90pc duty cycle)	X	6.14	67.17	16.49	0.46	130.0	± 9.6 %
		Υ	6.15	66.92	16.24		130.0	
40000	LIEFE 000 14	Z	6.12	67.06	16.37		130.0	
10638- AAB	IEEE 802.11ac WiFi (160MHz, MCS2, 90pc duty cycle)	X	6.14	67.15	16.45	0.46	130.0	± 9.6 %
		Υ	6.15	66.90	16.21		130.0	
		Z	6.13	67.05	16.34		130.0	

EX3DV4- SN:3600 April 27, 2017

10639- AAB	IEEE 802.11ac WiFi (160MHz, MCS3, 90pc duty cycle)	Х	6.12	67.10	16.47	0.46	130.0	± 9.6 %
		_Υ	6.14	66.89	16.25		130.0	
		Z	6.11	67.00	16.36		130.0	
10640- AAB	IEEE 802.11ac WiFi (160MHz, MCS4, 90pc duty cycle)	X	6.13	67.12	16.43	0.46	130.0	± 9.6 %
		Y	6.15	66.91	16.20		130.0	
		Z	6.11	67.01	16.31	_	130.0	
10641- AAB	IEEE 802.11ac WiFi (160MHz, MCS5, 90pc duty cycle)	X	6.17	67.03	16.40	0.46	130.0	± 9.6 %
		Y	6.18	66.76	16.14		130.0	
		Z	6.16	66.92	16.29		130.0	
10642- AAB	IEEE 802.11ac WiFi (160MHz, MCS6, 90pc duty cycle)	Х	6.21	67.26	16.68	0.46	130.0	± 9.6 %
		Y	6.24	67.07	16.47		130.0	
		Z	6.20	67.17	16.58		130.0	
10643- AAB	IEEE 802.11ac WiFi (160MHz, MCS7, 90pc duty cycle)	X	6.05	66.96	16.43	0.46	130.0	± 9.6 %
		Υ	6.06	66.72	16.19		130.0	
		Z	6.03	66.85	16.32		130.0	
10644- AAB	IEEE 802.11ac WiFi (160MHz, MCS8, 90pc duty cycle)	X	6.21	67.45	16.70	0.46	130.0	± 9.6 %
		_	6.25	67.28	16.49		130.0	
		Z	6.18	67.32	16.57		130.0	
10645- AAB	IEEE 802.11ac WiFi (160MHz, MCS9, 90pc duty cycle)	X	6.54	68.03	16.95	0.46	130.0	± 9.6 %
		Y	6.68	68.10	16.85		130.0	
		Z	6.48	67.80	16.77		130.0	
10646- AAD	LTE-TDD (SC-FDMA, 1 RB, 5 MHz, QPSK, UL Subframe=2,7)	X	59.57	139.48	46.58	9.30	60.0	± 9.6 %
		~	18.39	106.30	36.04		60.0	
		Z	35.16	123.96	41.79		60.0	
10647- AAC	LTE-TDD (SC-FDMA, 1 RB, 20 MHz, QPSK, UL Subframe=2,7)	X	46.29	134.28	45.41	9.30	60.0	± 9.6 %
		Υ	16.76	104.82	35.71		60.0	
		Z	29.85	120.92	41.10		60.0	<u> </u>
10648- AAA	CDMA2000 (1x Advanced)	X	0.66	62.71	10.27	0.00	150.0	± 9.6 %
		Υ	0.66	61.73	9.72		150.0	
		Z	0.64	62.11	9.81		150.0	
10652- AAB	LTE-TDD (OFDMA, 5 MHz, E-TM 3.1, Clipping 44%)	X	3.79	67.42	16.85	2.23	80.0	± 9.6 %
		Υ	3.71	66.27	16.18		80.0	
		Z	3.81	67.18	16.62		80.0	
10653- AAB	LTE-TDD (OFDMA, 10 MHz, E-TM 3.1, Clipping 44%)	X	4.30	66.70	16.95	2.23	80.0	± 9.6 %
		Υ	4.27	65.95	16.44		80.0	
		Z	4.33	66.58	16.78		80.0	
10654- AAB	LTE-TDD (OFDMA, 15 MHz, E-TM 3.1, Clipping 44%)	X	4.27	66.34	16.94	2.23	80.0	± 9.6 %
		Υ	4.24	65.67	16.46		80.0	ļ
		Z	4.31	66.25	16.79		80.0	
10655- AAB	LTE-TDD (OFDMA, 20 MHz, E-TM 3.1, Clipping 44%)	X	4.33	66.33	16.98	2.23	80.0	± 9.6 %
		Υ	4.30	65.69	16.50		80.0	
		Z	4.37	66.24	16.83		80.0	

^E Uncertainty is determined using the max. deviation from linear response applying rectangular distribution and is expressed for the square of the field value.



Test Report S/N: Test Report Issue Date: 45461415 R1.0 18 January 2018

APPENDIX F – DIPOLE CALIBRATION

Calibration Laboratory of Schmid & Partner

Engineering AG Zeughausstrasse 43, 8004 Zurich, Switzerland





Schweizerischer Kalibrierdienst Service suisse d'étalonnage Servizio svizzero di taratura S Swiss Calibration Service

Accreditation No.: SCS 0108

Accredited by the Swiss Accreditation Service (SAS)

The Swiss Accreditation Service is one of the signatories to the EA Multilateral Agreement for the recognition of calibration certificates

Client

Celltech

Certificate No: D2450V2-825_Apr15

CALIBRATION CERTIFICATE

D2450V2 - SN: 825 Object

QA CAL-05.v9 Calibration procedure(s)

Calibration procedure for dipole validation kits above 700 MHz

April 22, 2015 Calibration date:

This calibration certificate documents the traceability to national standards, which realize the physical units of measurements (SI). The measurements and the uncertainties with confidence probability are given on the following pages and are part of the certificate.

All calibrations have been conducted in the closed laboratory facility: environment temperature (22 ± 3)°C and humidity < 70%.

Calibration Equipment used (M&TE critical for calibration)

Primary Standards	ID#	Cal Date (Certificate No.)	Scheduled Calibration
Power meter EPM-442A	GB37480704	07-Oct-14 (No. 217-02020)	Oct-15
Power sensor HP 8481A	US37292783	07-Oct-14 (No. 217-02020)	Oct-15
Power sensor HP 8481A	MY41092317	07-Oct-14 (No. 217-02021)	Oct-15
Reference 20 dB Attenuator	SN: 5058 (20k)	01-Apr-15 (No. 217-02131)	Mar-16
Type-N mismatch combination	SN: 5047.2 / 06327	01-Apr-15 (No. 217-02134)	Mar-16
Reference Probe ES3DV3	SN: 3205	30-Dec-14 (No. ES3-3205_Dec14)	Dec-15
DAE4	SN: 601	18-Aug-14 (No. DAE4-601_Aug14)	Aug-15
Secondary Standards	ID#	Check Date (in house)	Scheduled Check
RF generator R&S SMT-06	100005	04-Aug-99 (in house check Oct-13)	In house check: Oct-16
Network Analyzer HP 8753E	US37390585 S4206	18-Oct-01 (in house check Oct-14)	In house check: Oct-15
	Name	Function	Signature
Calibrated by:	Michael Weber	Laboratory Technician	M. Webes

Issued: April 23, 2015

This calibration certificate shall not be reproduced except in full without written approval of the laboratory.

Katja Pokovic

Certificate No: D2450V2-825 Apr15

Approved by:

Technical Manager

Calibration Laboratory of Schmid & Partner Engineering AG Zeughausstrasse 43, 8004 Zurich, Switzerland





S

C

S

Schweizerischer Kalibrierdienst Service suisse d'étalonnage Servizio svizzero di taratura Swiss Calibration Service

Accreditation No.: SCS 0108

Accredited by the Swiss Accreditation Service (SAS)

The Swiss Accreditation Service is one of the signatories to the EA Multilateral Agreement for the recognition of calibration certificates

Glossary:

TSL tissue simulating liquid

ConvF sensitivity in TSL / NORM x,y,z N/A not applicable or not measured

Calibration is Performed According to the Following Standards:

a) IEEE Std 1528-2013, "IEEE Recommended Practice for Determining the Peak Spatial-Averaged Specific Absorption Rate (SAR) in the Human Head from Wireless Communications Devices: Measurement Techniques", June 2013

b) IEC 62209-1, "Procedure to measure the Specific Absorption Rate (SAR) for hand-held devices used in close proximity to the ear (frequency range of 300 MHz to 3 GHz)", February 2005

c) KDB 865664, "SAR Measurement Requirements for 100 MHz to 6 GHz"

Additional Documentation:

d) DASY4/5 System Handbook

Methods Applied and Interpretation of Parameters:

- Measurement Conditions: Further details are available from the Validation Report at the end of the certificate. All figures stated in the certificate are valid at the frequency indicated.
- Antenna Parameters with TSL: The dipole is mounted with the spacer to position its feed point exactly below the center marking of the flat phantom section, with the arms oriented parallel to the body axis.
- Feed Point Impedance and Return Loss: These parameters are measured with the dipole positioned under the liquid filled phantom. The impedance stated is transformed from the measurement at the SMA connector to the feed point. The Return Loss ensures low reflected power. No uncertainty required.
- Electrical Delay: One-way delay between the SMA connector and the antenna feed point. No uncertainty required.
- SAR measured: SAR measured at the stated antenna input power.
- SAR normalized: SAR as measured, normalized to an input power of 1 W at the antenna connector.
- SAR for nominal TSL parameters: The measured TSL parameters are used to calculate the nominal SAR result.

The reported uncertainty of measurement is stated as the standard uncertainty of measurement multiplied by the coverage factor k=2, which for a normal distribution corresponds to a coverage probability of approximately 95%.

Certificate No: D2450V2-825_Apr15 Page 2 of 8

Measurement Conditions

DASY system configuration, as far as not given on page 1.

DASY Version	DASY5	V52.8.8
Extrapolation	Advanced Extrapolation	
Phantom	Modular Flat Phantom	
Distance Dipole Center - TSL	10 mm	with Spacer
Zoom Scan Resolution	dx, dy , $dz = 5 mm$	
Frequency	2450 MHz ± 1 MHz	

Head TSL parameters

The following parameters and calculations were applied.

	Temperature	Permittivity	Conductivity
Nominal Head TSL parameters	22.0 °C	39.2	1.80 mho/m
Measured Head TSL parameters	(22.0 ± 0.2) °C	37.6 ± 6 %	1.82 mho/m ± 6 %
Head TSL temperature change during test	< 0.5 °C		

SAR result with Head TSL

SAR averaged over 1 cm ³ (1 g) of Head TSL	Condition	
SAR measured	250 mW input power	13.1 W/kg
SAR for nominal Head TSL parameters	normalized to 1W	51.6 W/kg ± 17.0 % (k=2)

SAR averaged over 10 cm³ (10 g) of Head TSL	condition	
SAR measured	250 mW input power	6.06 W/kg
SAR for nominal Head TSL parameters	normalized to 1W	24.0 W/kg ± 16.5 % (k=2)

Body TSL parameters

The following parameters and calculations were applied.

	Temperature	Permittivity	Conductivity
Nominal Body TSL parameters	22.0 °C	52.7	1.95 mho/m
Measured Body TSL parameters	(22.0 ± 0.2) °C	50.6 ± 6 %	2.02 mho/m ± 6 %
Body TSL temperature change during test	< 0.5 °C		

SAR result with Body TSL

SAR averaged over 1 cm³ (1 g) of Body TSL	Condition	
SAR measured	250 mW input power	13.0 W/kg
SAR for nominal Body TSL parameters	normalized to 1W	50.7 W/kg ± 17.0 % (k=2)

SAR averaged over 10 cm ³ (10 g) of Body TSL	condition	
SAR measured	250 mW input power	6.05 W/kg
SAR for nominal Body TSL parameters	normalized to 1W	23.8 W/kg ± 16.5 % (k=2)

Certificate No: D2450V2-825_Apr15 Page 3 of 8

Appendix (Additional assessments outside the scope of SCS 0108)

Antenna Parameters with Head TSL

Impedance, transformed to feed point	55.3 Ω + 5.1 jΩ
Return Loss	- 23.1 dB

Antenna Parameters with Body TSL

Impedance, transformed to feed point	$50.7~\Omega + 6.4~\mathrm{j}\Omega$
Return Loss	- 23.9 dB

General Antenna Parameters and Design

Electrical Delay (one direction) 1.158 ns		
	Electrical Delay (one direction)	1.158 ns

After long term use with 100W radiated power, only a slight warming of the dipole near the feedpoint can be measured.

The dipole is made of standard semirigid coaxial cable. The center conductor of the feeding line is directly connected to the second arm of the dipole. The antenna is therefore short-circuited for DC-signals. On some of the dipoles, small end caps are added to the dipole arms in order to improve matching when loaded according to the position as explained in the "Measurement Conditions" paragraph. The SAR data are not affected by this change. The overall dipole length is still according to the Standard.

No excessive force must be applied to the dipole arms, because they might bend or the soldered connections near the feedpoint may be damaged.

Additional EUT Data

Manufactured by	SPEAG	
Manufactured on	December 11, 2008	

Certificate No: D2450V2-825_Apr15 Page 4 of 8

DASY5 Validation Report for Head TSL

Date: 22.04.2015

Test Laboratory: SPEAG, Zurich, Switzerland

DUT: Dipole 2450 MHz; Type: D2450V2; Serial: D2450V2 - SN: 825

Communication System: UID 0 - CW; Frequency: 2450 MHz

Medium parameters used: f = 2450 MHz; $\sigma = 1.82 \text{ S/m}$; $\varepsilon_r = 37.6$; $\rho = 1000 \text{ kg/m}^3$

Phantom section: Flat Section

Measurement Standard: DASY5 (IEEE/IEC/ANSI C63.19-2011)

DASY52 Configuration:

• Probe: ES3DV3 - SN3205; ConvF(4.54, 4.54, 4.54); Calibrated: 30.12.2014;

• Sensor-Surface: 3mm (Mechanical Surface Detection)

Electronics: DAE4 Sn601; Calibrated: 18.08.2014

Phantom: Flat Phantom 5.0 (front); Type: QD000P50AA; Serial: 1001

• DASY52 52.8.8(1222); SEMCAD X 14.6.10(7331)

Dipole Calibration for Head Tissue/Pin=250 mW, d=10mm/Zoom Scan (7x7x7)/Cube 0:


Measurement grid: dx=5mm, dy=5mm, dz=5mm

Reference Value = 101.4 V/m; Power Drift = 0.02 dB

Peak SAR (extrapolated) = 27.4 W/kg

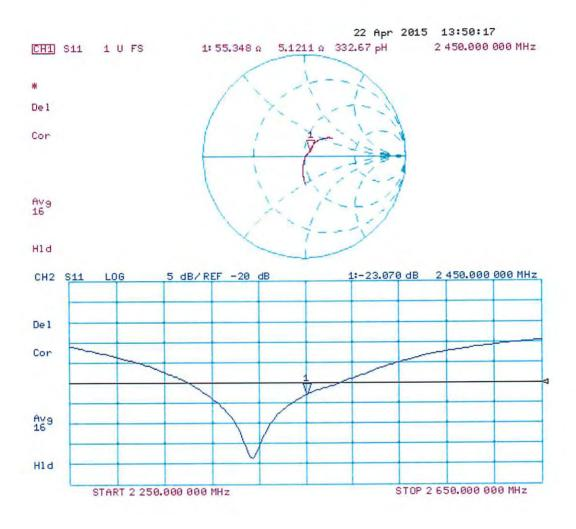
SAR(1 g) = 13.1 W/kg; SAR(10 g) = 6.06 W/kg

Maximum value of SAR (measured) = 17.3 W/kg



0 dB = 17.3 W/kg = 12.38 dBW/kg

Impedance Measurement Plot for Head TSL



DASY5 Validation Report for Body TSL

Date: 22.04.2015

Test Laboratory: SPEAG, Zurich, Switzerland

DUT: Dipole 2450 MHz; Type: D2450V2; Serial: D2450V2 - SN: 825

Communication System: UID 0 - CW; Frequency: 2450 MHz

Medium parameters used: f = 2450 MHz; $\sigma = 2.02 \text{ S/m}$; $\varepsilon_r = 50.6$; $\rho = 1000 \text{ kg/m}^3$

Phantom section: Flat Section

Measurement Standard: DASY5 (IEEE/IEC/ANSI C63.19-2011)

DASY52 Configuration:

Probe: ES3DV3 - SN3205; ConvF(4.32, 4.32, 4.32); Calibrated: 30.12.2014;

Sensor-Surface: 3mm (Mechanical Surface Detection)

Electronics: DAE4 Sn601; Calibrated: 18.08.2014

Phantom: Flat Phantom 5.0 (back); Type: QD000P50AA; Serial: 1002

DASY52 52.8.8(1222); SEMCAD X 14.6.10(7331)

Dipole Calibration for Body Tissue/Pin=250 mW, d=10mm/Zoom Scan (7x7x7)/Cube 0:


Measurement grid: dx=5mm, dy=5mm, dz=5mm

Reference Value = 95.23 V/m; Power Drift = 0.00 dB

Peak SAR (extrapolated) = 27.1 W/kg

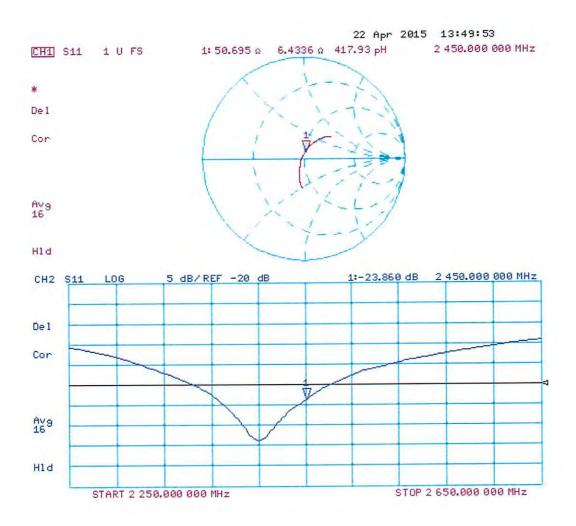
SAR(1 g) = 13 W/kg; SAR(10 g) = 6.05 W/kg

Maximum value of SAR (measured) = 17.3 W/kg



0 dB = 17.3 W/kg = 12.38 dBW/kg

Impedance Measurement Plot for Body TSL





Test Report S/N: Test Report Issue Date: 45461415 R1.0

18 January 2018

APPENDIX G - PHANTOM

Zeughausstrasse 43, 8004 Zurich, Switzerland Phone +41 44 245 9700, Fax +41 44 245 9779 info@speag.com, http://www.speag.com

Certificate of Conformity / First Article Inspection

Item	Oval Flat Phantom ELI 5.0	
Type No	QD OVA 002 A	
Series No	1108 and higher	
Manufacturer	Untersee Composites	
	Knebelstrasse 8, CH-8268 Mannenbach, Switzerland	

Tests

Complete tests were made on the prototype units QD OVA 001 A, pre-series units QD OVA 001 B as well as on some series units QD OVA 001 B. Some tests are made on all series units QD OVA 002 A.

Test	Requirement	Details	Units tested
Shape	Internal dimensions, depth and sagging are compatible with standards	Bottom elliptical 600 x 400 mm, Depth 190 mm, dimension compliant with [1] for f > 375 MHz	Prototypes
Material thickness	Bottom: 2.0mm +/- 0.2mm	dimension compliant with [3] for f > 800 MHz	all
Material parameters	rel. permittivity 2 – 5, loss tangent ≤ 0.05, at f ≤ 6 GHz	rel. permittivity 3.5 +/- 0.5 loss tangent ≤ 0.05	Material samples
Material resistivity	Compatibility with tissue simulating liquids .	Compatible with SPEAG liquids. **	Phantoms, Material sample
Sagging	Sagging of the flat section in tolerance when filled with tissue simulating liquid.	within tolerance for filling height up to 155 mm	Prototypes, samples

Note: Compatibility restrictions apply certain liquid components mentioned in the standard, containing e.g. DGBE, DGMHE or Triton X-100. Observe technical note on material compatibility.

Standards

- [1] OET Bulletin 65, Supplement C, "Evaluating Compliance with FCC Guidelines for Human Exposure to Radiofrequency Electromagnetic Fields", Edition 01-01
- [2] IEEE 1528-2003, "Recommended Practice for Determining the Peak Spatial-Average Specific Absorption Rate (SAR) in the Human Head from Wireless Communications Devices: Measurement Techniques, December 2003
- [3] IEC 62209–1 ed1.0, "Human exposure to radio frequency fields from hand-held and body-mounted wireless communication devices Human models, instrumentation, and procedures Part 1: Procedure to determine the specific absorption rate (SAR) for hand-held devices used in close proximity to the ear (frequency range of 300 MHz to 3 GHz)", 2005-02-18
- [4] IEC 62209–2 ed1.0, "Human exposure to radio frequency fields from hand-held and body-mounted wireless communication devices Human models, instrumentation, and procedures Part 2: Procedure to determine the specific absorption rate (SAR) for wireless communication devices used in close proximity to the human body (frequency range of 30 MHz to 6 GHz)", 2010-03-30

Conformity

Based on the sample tests above, we certify that this item is in compliance with the uncertainty requirements of **body-worn** SAR measurements and system performance checks as specified in [1-4] and further standards.

Date

25.7.2011

Signature / Stamp

Speak a G Schmid & Partner-Engineering AG Zeughavestrasse 43, 8004 Zorich, Switzerland Phone 441 44/245 8708, 464 444 444 5 9779 info@speag.com, http://www.speag.com