

45461383-R1.1 17 May 2017



APPENDIX C - SETUP PHOTOS

Figure: 1					
Plot B1-B3	Setup Photo - Body Configuration			Separation Distance to Phantom (mm)	
	Accessor	to Ph	antom (mm)		
Antenna	Battery	Body	Audio	Antenna	DUT
n/a	n/a	n/a	n/a	0	0
DUT	A03164	Phantom		ELI	





Close-Up



Test Report S/N: Test Report Issue Date:

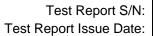
45461383-R1.1 17 May 2017

Figure: 2					
Plot B4	Setup Photo - Body Configuration			Separation Distance to Phantom (mm)	
	Accessor	to Ph	antom (mm)		
Antenna	Battery	Body	Audio	Antenna	DUT
n/a	n/a	n/a	n/a	0	0
DUT	A03164	Phantom		ELI	





ormal View Close-Up



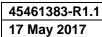





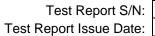
Figure: 3					
Plot B5	Setup Photo - Body Configuration			Separation Distance to Phantom (mm)	
	Accessor		1 to Ph	iantom (mm)	
Antenna	Battery	Body	Audio	Antenna	DUT
n/a	n/a	n/a	n/a	0	0
DUT	A03164	Phantom		ELI	





Normal View


Close-Up



45461383-R1.1 17 May 2017



Figure: 4					
Plot B6	Setup Photo - Body Configuration			Separation Distance to Phantom (mm)	
	Accessori		to Pri	antom (mm)	
Antenna	Battery	Body	Audio	Antenna	DUT
n/a	n/a	n/a	n/a	0	0
DUT	A03164	Phantom		ELI	_





Normal View Close-Up



Test Report S/N: Test Report Issue Date:

45461383-R1.1 17 May 2017

Figure: 5				_	
Plot B7	Setup Photo - Body Configuration			Separation Distance to Phantom (mm)	
Accessories Shown				to Ph	antom (mm)
Antenna	Battery	Body	Audio	Antenna	DUT
n/a	n/a	n/a	n/a	0	0
DUT	A03164	Phantom		ELI	





nal View Close-Up