

No. 1 Workshop, M-10, Middle Section, Science & Technology Park, Shenzhen, China 518057

 Telephone:
 +86 (0) 755 2601 2053

 Fax:
 +86 (0) 755 2671 0594

 Email:
 ee.shenzhen@sgs.com

Report No.: SZEM180200116102 Page: 1 of 27

Human Exposure Report

| Application No.: | SZEM1802001161CR |
|---------------------------|--|
| Applicant: | Scosche Industries Inc |
| Address of Applicant: | 1550 Pacific Ave, Oxnard, California, 93033 United States |
| Manufacturer: | Shenzhen Powerqi Technology Co., Ltd. |
| Address of Manufacturer: | 14F No.12 Building, Zhonghaixin Science and Technology Park, Bulan Road, Buji Street, Longgang District, Shenzhen, China |
| Factory: | Shenzhen Powerqi Technology Co., Ltd. |
| Address of Factory: | 14F No.12 Building, Zhonghaixin Science and Technology Park, Bulan Road, Buji Street, Longgang District, Shenzhen, China |
| Equipment Under Test (EUT | r): |
| EUT Name: | Wireless Car Charger |
| Model No.: | MPQ2 |
| Trade Mark: | SCOSCHE |
| FCC ID: | IKQMPQ2 |
| Standards: | 47 CFR PART 1, Subpart I, Section 1.1310 |
| Date of Receipt: | 2018-02-07 |
| Date of Test: | 2018-02-07 to 2018-02-11 |
| Date of Issue: | 2018-02-12 |
| Test Result : | Pass* |

* This report is just a test result base on the test method and limit requirement shown in the form on the second page. The report must not be used by the client to claim product certification, approval, or endorsement by NVLAP, NIST, or any agency of the federal government.

Moon. Zhang

Moon Zhang Project Engineer

The manufacturer should ensure that all products in series production are in conformity with the product sample detailed in this report. If the product in this report is used in any configuration other than that detailed in the report, the manufacturer must ensure the new system complies with all relevant standards. Any mention of SGS International Electrical Approvals or testing done by SGS International Electrical Approvals in connection with, distribution or use of the product described in this report must be approved by SGS International Electrical Approvals in writing.



Report No.: SZEM180200116102 Page: 2 of 27

2 Contents

| | | Page |
|---|--|--------|
| 1 | COVER PAGE | |
| 2 | CONTENTS | 2 |
| 3 | GENERAL INFORMATION | 3 |
| | 3.1 DETAILS OF E.U.T.3.2 DESCRIPTION OF SUPPORT UNITS | |
| 4 | EQUIPMENTS USED DURING TEST | 3 |
| | 4.1 TEST LOCATION | 4 4 |
| 5 | 5 TEST RESULTS | 5 |
| | 5.1 RF Exposure test | |
| 6 | PHOTOGRAPHS | 24 |
| | 6.1 Test photos | |

This document is issued by the Company subject to its General Conditions of Service printed overleaf, available on request or accessible at www.sgs.com/terms_and_conditions.htm and, for electronic format documents, subject to Terms and Conditions for Electronic Documents at www.sgs.com/terms_e-document.htm. Attention is drawn to the limitation of liability, indemnification and jurisdiction issues defined therein. Any holder of this document is advised that information contained hereon reflects the Company's findings at the time of its intervention only and within the limits of Client's instructions; if any. The Company's sole responsibility is to its Client and this document does not exonerate parties to a transaction from exercising all their rights and obligations under the transaction documents. This document cannot be reproduced except in full, without prior written approval of the Company. Any unauthorized alteration, forgery or falsification of the content or appearance of this document is unlawful and offenders may be prosecuted to the fullest extent of the law. Unless otherwise stated the results shown in this test report refer only to the sample(s) tested and such sample(s)



Report No.: SZEM180200116102 Page: 3 of 27

3 General Information

3.1 Details of E.U.T.

| Power supply: | AC ADAPTOR |
|-------------------|---------------------------------|
| | MODEL:GW-TCQC3-A1 |
| | INPUT:100-240V~50/60Hz 0.8A MAX |
| | OUTPUT:DC 5V 3A |
| | DC 9V 2A |
| | DC 12V 1.5A |
| | CAR CHARGER: |
| | INPUT:DC 12-24V |
| | OUTPUT:DC 5V 2.4A |
| | DC 9V 1.8A |
| | DC 12V 1.4A |
| Cable: | USB CABLE:150CM |
| EUT Function: | wireless charging transmitter |
| Carrier Frequency | 110-205kHz |
| Antenna Type | Loop antenna |
| Modulation type: | Load modulation |
| | |

3.2 Description of Support Units

The EUT has been tested with associated equipment below.

| Description | Manufacturer | Model No. | Serial No. |
|--------------------------|--------------------|-----------|--------------------------|
| Adjustable load receiver | Provided by Client | 0-10W | Adjustable load receiver |
| Samsung phone | Provided by Client | SM-G9500 | Samsung phone |

4 Equipments Used during Test

| lte | em | Test Equipment | Manufacturer | Model No. | Inventory No. | Cal. Due date (yyyy-mm-dd) |
|-----|----|-----------------------------|--------------|-----------|------------------|-------------------------------|
| - | 1 | 3m Semi-Anechoic Chamber | ETS-LINDGREN | N/A | SEL0017 | 2018-06-10 |
| 2 | 2 | Electric Field Meter | Schaffner | EMC20 | EMC068 | 2018-03-27 |

This document is issued by the Company subject to its General Conditions of Service printed overleaf, available on request or accessible at www.sgs.com/terms_and_conditions.htm and, for electronic format documents, subject to Terms and Conditions for Electronic Documents at www.sgs.com/terms_e-document.htm. Attention is drawn to the limitation of liability, indemnification and jurisdiction issues defined therein. Any holder of this document is advised that information contained hereon reflects the Company's findings at the time of its intervention only and within the limits of Clent's instructions, if any. The Company's sole responsibility is to its Clent and this document does not exonerate parties to a transaction from exercising all their rights and obligations under the transaction documents. This document cannot be reproduced except in full, without prior written approval of the Company. Any unauthorized alteration, forgery or falsification of the content or appearance of this document is unlawful and offenders may be prosecuted to the fullest extent of the law. Unless otherwise stated the results shown in this test report refer only to the sample(s) tested and such sample(s)



Report No.: SZEM180200116102 Page: 4 of 27

4.1 Test Location

All tests were performed at:

SGS-CSTC Standards Technical Services Co., Ltd., Shenzhen Branch E&E Lab,

No. 1 Workshop, M-10, Middle section, Science & Technology Park, Shenzhen, Guangdong, China 518057.

Tel: +86 755 2601 2053 Fax: +86 755 2671 0594 No tests were sub-contracted.

4.2 Test Facility

The test facility is recognized, certified, or accredited by the following organizations:

CNAS (No. CNAS L2929)

CNAS has accredited SGS-CSTC Standards Technical Services Co., Ltd. Shenzhen Branch EMC

Lab to ISO/IEC 17025:2005 General Requirements for the Competence of Testing and Calibration Laboratories (CNAS-CL01 Accreditation Criteria for the Competence of Testing and Calibration Laboratories) for the competence in the field of testing.

A2LA (Certificate No. 3816.01)

SGS-CSTC Standards Technical Services Co., Ltd., Shenzhen EMC Laboratory is accredited by the American Association for Laboratory Accreditation(A2LA). Certificate No. 3816.01.

• VCCI

The 3m Fully-anechoic chamber for above 1GHz, 10m Semi-anechoic chamber for below 1GHz, Shielded Room for Mains Port Conducted Interference Measurement and Telecommunication Port Conducted Interference Measurement of SGS-CSTC Standards Technical Services Co., Ltd. have been registered in accordance with the Regulations for Voluntary Control Measures with Registration No.: G-20026, R-14188, C-12383 and T-11153 respectively.

FCC – Designation Number: CN1178

SGS-CSTC Standards Technical Services Co., Ltd., Shenzhen EMC Laboratory has been recognized as an accredited testing laboratory.

Designation Number: CN1178. Test Firm Registration Number: 406779.

Industry Canada (IC)

Two 3m Semi-anechoic chambers and the 10m Semi-anechoic chamber of SGS-CSTC Standards Technical Services Co., Ltd. Shenzhen Branch EMC Lab have been registered by Certification and Engineering Bureau of Industry Canada for radio equipment testing with Registration No.: 4620C-1, 4620C-2, 4620C-3.

4.3 Deviation from Standards

None.

4.4 Abnormalities from Standard Conditions

None.

This document is issued by the Company subject to its General Conditions of Service printed overleaf, available on request or accessible at www.sgs.com/terms_and_conditions.htm and, for electronic format documents, subject to Terms and Conditions for Electronic Documents at www.sgs.com/terms_e-document.htm. Attention is drawn to the limitation of liability, indemnification and jurisdiction issues defined therein. Any holder of this document is advised that information contained hereon reflects the Company's findings at the time of its intervention only and within the limits of Clent's instructions, if any. The Company's sole responsibility is to its Clent and this document does not exonerate parties to a transaction from exercising all their rights and obligations under the transaction documents. This document cannot be reproduced except in full, without prior written approval of the Company. Any unauthorized alteration, forgery or falsification of the content or appearance of this document is unlawful and offenders may be prosecuted to the fullest extent of the law. Unless otherwise stated the results shown in this test report refer only to the sample(s) tested and such sample(s)



Report No.: SZEM180200116102 Page: 5 of 27

5 Test Results

5.1 RF Exposure test

| Test Requirement: | 47 CFR PART 1, Subpart I, Section 1.1310 |
|-----------------------|--|
| Measurement Distance: | 0cm, 2cm, 4cm, 6cm, 8cm, 10cm |

Test voltage:

AC 120V 60Hz

Limit:

| Frequency range (MHz) | Electric field strength (V/m) | Magnetic field strength (A/m) | Power density (mW/cm ²) | Averaging time (minutes) |
|--------------------------|----------------------------------|----------------------------------|--|-----------------------------|
| | (A) Limits for Occ | cupational/Controlled Ex | posures | |
| 0.3-3.0 | 614 | 1.63 | *(100) | 6 |
| 3.0-30 | 1842/f | 4.89/f | *(900/f²) | 6 |
| 30-300 | 61.4 | 0.163 | 1.0 | 6 |
| 300-1500 | / | / | f/300 | 6 |
| 1500-100,000 | / | / | 5 | 6 |
| | (B) Limits for Genera | I Population/Uncontrolle | ed Exposure | |
| 0.3-1.34 | 614 | 1.63 | *(100) | 30 |
| 1.34-30 | 824/f | 2.19/f | *(180/f²) | 30 |
| 30-300 | 27.5 | 0.073 | 0.2 | 30 |
| 300-1500 | / | / | f/1500 | 30 |
| 1500-100,000 | / | / | 1.0 | 30 |

F=frequency in MHz

*=Plane-wave equivalent power density

RF exposure compliance will need to be determined with respect to 1.1307(c) and (d) of the FCC rules. The emissions should be within the limits at 300kHz in Table 1 of 1.1310(use the 300kHz limits for 150kHz:614V/m,1.63A/m).

5.1.1 E.U.T. Operation

Operating Environment:

| Temperature: | 20.0 °C | Humidity: | 52 % RH | Atmospheric Pressure: | 1015 | mbar |
|--------------|---------|-----------|---------|-----------------------|------|------|
|--------------|---------|-----------|---------|-----------------------|------|------|

EUT Operation:

This device has been tested the worst status of full load and the device has been tested with mobile phone at zero charge, intermediate charge, and full charge.

This document is issued by the Company subject to its General Conditions of Service printed overleaf, available on request or accessible at www.sgs.com/terms_and_conditions.htm and, for electronic format documents, subject to Terms and Conditions for Electronic Documents at www.sgs.com/terms_e-document.htm. Attention is drawn to the limitation of liability, indemnification and jurisdiction issues defined therein. Any holder of this document is advised that information contained hereon reflects the Company's findings at the time of its intervention only and within the limits of Client's instructions; if any. The Company's sole responsibility is to its Client and this document does not exonerate parties to a transaction from exercising all their rights and obligations under the transaction documents. This document cannot be reproduced except in full, without prior written approval of the Company. Any unauthorized alteration, forgery or falsification of the content or appearance of this document is and such sample(s) tested and such sample(s) te



Report No.: SZEM180200116102 Page: 6 of 27

5.1.2 Measurement Data

1: Output Voltage=DC 5V; The max output current =1A;Calculation of resistor value=4.0 Ω

Electric Field Emissions

| Test Position | Test Distance (cm) | Frequency (KHz) | Probe Measure Result | Limit (V/m) | 30% Limit (V/m) |
|---------------|--------------------------|--------------------|----------------------------|----------------|--------------------|
| | | | (V/m) | | |
| Side 1 | 0 | 126.5 | 4.26 | 614 | 184.2 |
| Side 2 | 0 | 126.5 | 4.65 | 614 | 184.2 |
| Side 3 | 0 | 126.5 | 5.01 | 614 | 184.2 |
| Side 4 | 0 | 126.5 | 3.26 | 614 | 184.2 |
| Тор | 0 | 126.5 | 4.35 | 614 | 184.2 |
| Bottom | 0 | 126.5 | 4.64 | 614 | 184.2 |

Magnetic Field Emissions

| Test Position | Test Distance (cm) | Frequency (KHz) | Probe Measure Result | Limit (A/m) | 30% Limit (A/m) |
|---------------|--------------------------|--------------------|----------------------------|----------------|--------------------|
| | | | (A/m) | | |
| Side 1 | 0 | 126.5 | 0.0045 | 1.63 | 0.489 |
| Side 2 | 0 | 126.5 | 0.0045 | 1.63 | 0.489 |
| Side 3 | 0 | 126.5 | 0.0024 | 1.63 | 0.489 |
| Side 4 | 0 | 126.5 | 0.0013 | 1.63 | 0.489 |
| Тор | 0 | 126.5 | 0.0041 | 1.63 | 0.489 |
| Bottom | 0 | 126.5 | 0.0022 | 1.63 | 0.489 |

This document is issued by the Company subject to its General Conditions of Service printed overleaf, available on request or accessible at www.sgs.com/terms_and_conditions.htm and, for electronic format documents, subject to Terms and Conditions for Electronic Documents at www.sgs.com/terms_e-document.htm. Attention is drawn to the limitation of liability, indemnification and jurisdiction issues defined therein. Any holder of this document is advised that information contained hereon reflects the Company's findings at the time of its intervention only and within the limits of Clent's instructions, if any. The Company's sole responsibility is to its Clent and this document does not exonerate parties to a transaction from exercising all their rights and obligations under the transaction documents. This document cannot be reproduced except in full, without prior written approval of the Company. Any unauthorized alteration, forgery or falsification of the content or appearance of this document is unlawful and offenders may be prosecuted to the fullest extent of the law. Unless otherwise stated the results shown in this test report refer only to the sample(s) tested and such sample(s)



Report No.: SZEM180200116102 Page: 7 of 27

2: Output Voltage=DC 9V; The max output power =9W;Calculation of resistor value=9 Ω

| Test Position | Test Distance (cm) | Frequency (KHz) | Probe Measure Result | Limit (V/m) | 30% Limit (V/m) |
|---------------|--------------------------|--------------------|----------------------------|----------------|--------------------|
| | | | (V/m) | | |
| Side 1 | 0 | 126.5 | 3.26 | 614 | 184.2 |
| Side 2 | 0 | 126.5 | 4.69 | 614 | 184.2 |
| Side 3 | 0 | 126.5 | 3.26 | 614 | 184.2 |
| Side 4 | 0 | 126.5 | 2.31 | 614 | 184.2 |
| Тор | 0 | 126.5 | 4.59 | 614 | 184.2 |
| Bottom | 0 | 126.5 | 5.21 | 614 | 184.2 |

Electric Field Emissions

Magnetic Field Emissions

| Test Position | Test Distance (cm) | Frequency (KHz) | Probe Measure Result (A/m) | Limit (A/m) | 30% Limit (A/m) |
|---------------|--------------------------|--------------------|-------------------------------------|----------------|--------------------|
| Side 1 | 0 | 126.5 | 0.0028 | 1.63 | 0.489 |
| Side 2 | 0 | 126.5 | 0.0045 | 1.63 | 0.489 |
| Side 3 | 0 | 126.5 | 0.0047 | 1.63 | 0.489 |
| Side 4 | 0 | 126.5 | 0.0088 | 1.63 | 0.489 |
| Тор | 0 | 126.5 | 0.0078 | 1.63 | 0.489 |
| Bottom | 0 | 126.5 | 0.0045 | 1.63 | 0.489 |



Report No.: SZEM180200116102 Page: 8 of 27

3: Output Voltage=DC 5V; The max output current =1A;Calculation of resistor value=4.0 Ω

| Test Position | Test Distance (cm) | Frequency (KHz) | Probe Measure Result | Limit (V/m) | 30% Limit (V/m) |
|---------------|--------------------------|--------------------|----------------------------|----------------|--------------------|
| | | | (V/m) | | |
| Side 1 | 2 | 126.5 | 3.20 | 614 | 184.2 |
| Side 2 | 2 | 126.5 | 4.26 | 614 | 184.2 |
| Side 3 | 2 | 126.5 | 2.65 | 614 | 184.2 |
| Side 4 | 2 | 126.5 | 4.26 | 614 | 184.2 |
| Тор | 2 | 126.5 | 4.36 | 614 | 184.2 |
| Bottom | 2 | 126.5 | 4.35 | 614 | 184.2 |

Electric Field Emissions

Magnetic Field Emissions

| Test Position | Test Distance (cm) | Frequency (KHz) | Probe Measure Result (A/m) | Limit (A/m) | 30% Limit (A/m) |
|---------------|--------------------------|--------------------|-------------------------------------|----------------|--------------------|
| Side 1 | 2 | 126.5 | 0.0015 | 1.63 | 0.489 |
| Side 2 | 2 | 126.5 | 0.0145 | 1.63 | 0.489 |
| Side 3 | 2 | 126.5 | 0.0456 | 1.63 | 0.489 |
| Side 4 | 2 | 126.5 | 0.0159 | 1.63 | 0.489 |
| Тор | 2 | 126.5 | 0.0012 | 1.63 | 0.489 |
| Bottom | 2 | 126.5 | 0.0045 | 1.63 | 0.489 |



Report No.: SZEM180200116102 Page: 9 of 27

4: Output Voltage=DC 9V; The max output power =9W;Calculation of resistor value=9 Ω

| Test Position | Test Distance (cm) | Frequency (KHz) | Probe Measure Result | Limit (V/m) | 30% Limit (V/m) |
|---------------|--------------------------|--------------------|----------------------------|----------------|--------------------|
| | | | (V/m) | | |
| Side 1 | 2 | 126.5 | 6.12 | 614 | 184.2 |
| Side 2 | 2 | 126.5 | 5.21 | 614 | 184.2 |
| Side 3 | 2 | 126.5 | 3.25 | 614 | 184.2 |
| Side 4 | 2 | 126.5 | 4.26 | 614 | 184.2 |
| Тор | 2 | 126.5 | 5.26 | 614 | 184.2 |
| Bottom | 2 | 126.5 | 4.24 | 614 | 184.2 |

Electric Field Emissions

Magnetic Field Emissions

| Test Position | Test Distance (cm) | Frequency (KHz) | Probe Measure Result (A/m) | Limit (A/m) | 30% Limit (A/m) |
|---------------|--------------------------|--------------------|-------------------------------------|----------------|--------------------|
| Side 1 | 2 | 126.5 | 0.0045 | 1.63 | 0.489 |
| Side 2 | 2 | 126.5 | 0.0042 | 1.63 | 0.489 |
| Side 3 | 2 | 126.5 | 0.0012 | 1.63 | 0.489 |
| Side 4 | 2 | 126.5 | 0.0074 | 1.63 | 0.489 |
| Тор | 2 | 126.5 | 0.0015 | 1.63 | 0.489 |
| Bottom | 2 | 126.5 | 0.0089 | 1.63 | 0.489 |



Report No.: SZEM180200116102 Page: 10 of 27

5: Output Voltage=DC 5V; The max output current =1A;Calculation of resistor value=4.0 Ω

| Test Position | Test Distance (cm) | Frequency (KHz) | Probe Measure Result | Limit (V/m) | 30% Limit (V/m) |
|---------------|--------------------------|--------------------|----------------------------|----------------|--------------------|
| | | | (V/m) | | |
| Side 1 | 4 | 126.5 | 4.61 | 614 | 184.2 |
| Side 2 | 4 | 126.5 | 4.36 | 614 | 184.2 |
| Side 3 | 4 | 126.5 | 4.12 | 614 | 184.2 |
| Side 4 | 4 | 126.5 | 2.34 | 614 | 184.2 |
| Тор | 4 | 126.5 | 2.65 | 614 | 184.2 |
| Bottom | 4 | 126.5 | 4.36 | 614 | 184.2 |

Electric Field Emissions

Magnetic Field Emissions

| Test Position | Test Distance (cm) | Frequency (KHz) | Probe Measure Result (A/m) | Limit (A/m) | 30% Limit (A/m) |
|---------------|--------------------------|--------------------|-------------------------------------|----------------|--------------------|
| Side 1 | 4 | 126.5 | 0.0045 | 1.63 | 0.489 |
| Side 2 | 4 | 126.5 | 0.0011 | 1.63 | 0.489 |
| Side 3 | 4 | 126.5 | 0.0056 | 1.63 | 0.489 |
| Side 4 | 4 | 126.5 | 0.0074 | 1.63 | 0.489 |
| Тор | 4 | 126.5 | 0.0015 | 1.63 | 0.489 |
| Bottom | 4 | 126.5 | 0.0085 | 1.63 | 0.489 |



Report No.: SZEM180200116102 Page: 11 of 27

6: Output Voltage=DC 9V; The max output power =9W;Calculation of resistor value=9 Ω

| Test Position | Test Distance (cm) | Frequency (KHz) | Probe Measure Result | Limit (V/m) | 30% Limit (V/m) |
|---------------|--------------------------|--------------------|----------------------------|----------------|--------------------|
| | | | (V/m) | | |
| Side 1 | 4 | 126.5 | 4.36 | 614 | 184.2 |
| Side 2 | 4 | 126.5 | 3.21 | 614 | 184.2 |
| Side 3 | 4 | 126.5 | 3.24 | 614 | 184.2 |
| Side 4 | 4 | 126.5 | 4.26 | 614 | 184.2 |
| Тор | 4 | 126.5 | 5.01 | 614 | 184.2 |
| Bottom | 4 | 126.5 | 4.36 | 614 | 184.2 |

Electric Field Emissions

Magnetic Field Emissions

| Test Position | Test Distance (cm) | Frequency (KHz) | Probe Measure Result (A/m) | Limit (A/m) | 30% Limit (A/m) |
|---------------|--------------------------|--------------------|-------------------------------------|----------------|--------------------|
| Side 1 | 4 | 126.5 | 0.0055 | 1.63 | 0.489 |
| Side 2 | 4 | 126.5 | 0.0071 | 1.63 | 0.489 |
| Side 3 | 4 | 126.5 | 0.0096 | 1.63 | 0.489 |
| Side 4 | 4 | 126.5 | 0.0086 | 1.63 | 0.489 |
| Тор | 4 | 126.5 | 0.0045 | 1.63 | 0.489 |
| Bottom | 4 | 126.5 | 0.0064 | 1.63 | 0.489 |



Report No.: SZEM180200116102 Page: 12 of 27

7: Output Voltage=DC 5V; The max output current =1A;Calculation of resistor value=4.0 Ω

| Test Position | Test Distance (cm) | Frequency (KHz) | Probe Measure Result | Limit (V/m) | 30% Limit (V/m) |
|---------------|--------------------------|--------------------|----------------------------|----------------|--------------------|
| | | | (V/m) | | |
| Side 1 | 6 | 126.5 | 2.36 | 614 | 184.2 |
| Side 2 | 6 | 126.5 | 3.21 | 614 | 184.2 |
| Side 3 | 6 | 126.5 | 5.26 | 614 | 184.2 |
| Side 4 | 6 | 126.5 | 5.12 | 614 | 184.2 |
| Тор | 6 | 126.5 | 2.36 | 614 | 184.2 |
| Bottom | 6 | 126.5 | 4.21 | 614 | 184.2 |

Electric Field Emissions

Magnetic Field Emissions

| Test Position | Test Distance (cm) | Frequency (KHz) | Probe Measure Result | Limit (A/m) | 30% Limit (A/m) |
|---------------|--------------------------|--------------------|----------------------------|----------------|--------------------|
| | | | (A/m) | | |
| Side 1 | 6 | 126.5 | 0.0042 | 1.63 | 0.489 |
| Side 2 | 6 | 126.5 | 0.0047 | 1.63 | 0.489 |
| Side 3 | 6 | 126.5 | 0.0075 | 1.63 | 0.489 |
| Side 4 | 6 | 126.5 | 0.0045 | 1.63 | 0.489 |
| Тор | 6 | 126.5 | 0.0047 | 1.63 | 0.489 |
| Bottom | 6 | 126.5 | 0.0075 | 1.63 | 0.489 |



Report No.: SZEM180200116102 Page: 13 of 27

8: Output Voltage=DC 9V; The max output power =9W;Calculation of resistor value=9 Ω

| Test Position | Test Distance (cm) | Frequency (KHz) | Probe Measure Result | Limit (V/m) | 30% Limit (V/m) |
|---------------|--------------------------|--------------------|----------------------------|----------------|--------------------|
| | | | (V/m) | | |
| Side 1 | 6 | 126.5 | 3.26 | 614 | 184.2 |
| Side 2 | 6 | 126.5 | 4.58 | 614 | 184.2 |
| Side 3 | 6 | 126.5 | 4.69 | 614 | 184.2 |
| Side 4 | 6 | 126.5 | 4.64 | 614 | 184.2 |
| Тор | 6 | 126.5 | 4.25 | 614 | 184.2 |
| Bottom | 6 | 126.5 | 4.35 | 614 | 184.2 |

Electric Field Emissions

Magnetic Field Emissions

| Test Position | Test Distance (cm) | Frequency (KHz) | Probe Measure Result (A/m) | Limit (A/m) | 30% Limit (A/m) |
|---------------|--------------------------|--------------------|-------------------------------------|----------------|--------------------|
| Side 1 | 6 | 126.5 | 0.0045 | 1.63 | 0.489 |
| Side 2 | 6 | 126.5 | 0.0077 | 1.63 | 0.489 |
| Side 3 | 6 | 126.5 | 0.0056 | 1.63 | 0.489 |
| Side 4 | 6 | 126.5 | 0.0075 | 1.63 | 0.489 |
| Тор | 6 | 126.5 | 0.0045 | 1.63 | 0.489 |
| Bottom | 6 | 126.5 | 0.0041 | 1.63 | 0.489 |



Report No.: SZEM180200116102 Page: 14 of 27

9: Output Voltage=DC 5V; The max output current =1A;Calculation of resistor value=4.0 Ω

| Test Position | Test Distance (cm) | Frequency (KHz) | Probe Measure Result | Limit (V/m) | 30% Limit (V/m) |
|---------------|--------------------------|--------------------|----------------------------|----------------|--------------------|
| | | | (V/m) | | |
| Side 1 | 8 | 126.5 | 2.67 | 614 | 184.2 |
| Side 2 | 8 | 126.5 | 4.25 | 614 | 184.2 |
| Side 3 | 8 | 126.5 | 4.36 | 614 | 184.2 |
| Side 4 | 8 | 126.5 | 4.21 | 614 | 184.2 |
| Тор | 8 | 126.5 | 5.31 | 614 | 184.2 |
| Bottom | 8 | 126.5 | 5.21 | 614 | 184.2 |

Electric Field Emissions

Magnetic Field Emissions

| Test Position | Test Distance (cm) | Frequency (KHz) | Probe Measure Result (A/m) | Limit (A/m) | 30% Limit (A/m) |
|---------------|--------------------------|--------------------|-------------------------------------|----------------|--------------------|
| Side 1 | 8 | 126.5 | 0.0025 | 1.63 | 0.489 |
| Side 2 | 8 | 126.5 | 0.0043 | 1.63 | 0.489 |
| Side 3 | 8 | 126.5 | 0.0047 | 1.63 | 0.489 |
| Side 4 | 8 | 126.5 | 0.0074 | 1.63 | 0.489 |
| Тор | 8 | 126.5 | 0.0052 | 1.63 | 0.489 |
| Bottom | 8 | 126.5 | 0.0024 | 1.63 | 0.489 |



Report No.: SZEM180200116102 Page: 15 of 27

10: Output Voltage=DC 9V; The max output power =9W;Calculation of resistor value=9 Ω

| Test Position | Test Distance (cm) | Frequency (KHz) | Probe Measure Result | Limit (V/m) | 30% Limit (V/m) |
|---------------|--------------------------|--------------------|----------------------------|----------------|--------------------|
| | | | (V/m) | | |
| Side 1 | 8 | 126.5 | 4.79 | 614 | 184.2 |
| Side 2 | 8 | 126.5 | 4.61 | 614 | 184.2 |
| Side 3 | 8 | 126.5 | 2.64 | 614 | 184.2 |
| Side 4 | 8 | 126.5 | 4.25 | 614 | 184.2 |
| Тор | 8 | 126.5 | 3.65 | 614 | 184.2 |
| Bottom | 8 | 126.5 | 4.25 | 614 | 184.2 |

Electric Field Emissions

Magnetic Field Emissions

| Test Position | Test Distance (cm) | Frequency (KHz) | Probe Measure Result | Limit (A/m) | 30% Limit (A/m) |
|---------------|--------------------------|--------------------|----------------------------|----------------|--------------------|
| | | | (A /m) | | |
| Side 1 | 8 | 126.5 | 0.0045 | 1.63 | 0.489 |
| Side 2 | 8 | 126.5 | 0.0004 | 1.63 | 0.489 |
| Side 3 | 8 | 126.5 | 0.0075 | 1.63 | 0.489 |
| Side 4 | 8 | 126.5 | 0.0051 | 1.63 | 0.489 |
| Тор | 8 | 126.5 | 0.0064 | 1.63 | 0.489 |
| Bottom | 8 | 126.5 | 0.0059 | 1.63 | 0.489 |



Report No.: SZEM180200116102 Page: 16 of 27

11: Output Voltage=DC 5V; The max output current =1A;Calculation of resistor value=4.0 Ω

| Test Position | Test Distance (cm) | Frequency (KHz) | Probe Measure Result | Limit (V/m) | 30% Limit (V/m) |
|---------------|--------------------------|--------------------|----------------------------|----------------|--------------------|
| | | | (V/m) | | |
| Side 1 | 10 | 126.5 | 5.21 | 614 | 184.2 |
| Side 2 | 10 | 126.5 | 3.61 | 614 | 184.2 |
| Side 3 | 10 | 126.5 | 4.62 | 614 | 184.2 |
| Side 4 | 10 | 126.5 | 4.36 | 614 | 184.2 |
| Тор | 10 | 126.5 | 4.26 | 614 | 184.2 |
| Bottom | 10 | 126.5 | 5.42 | 614 | 184.2 |

Electric Field Emissions

Magnetic Field Emissions

| Test Position | Test Distance (cm) | Frequency (KHz) | Probe Measure Result | Limit (A/m) | 30% Limit (A/m) |
|---------------|--------------------------|--------------------|----------------------------|----------------|--------------------|
| | | | (A/m) | | |
| Side 1 | 10 | 126.5 | 0.0045 | 1.63 | 0.489 |
| Side 2 | 10 | 126.5 | 0.0041 | 1.63 | 0.489 |
| Side 3 | 10 | 126.5 | 0.0040 | 1.63 | 0.489 |
| Side 4 | 10 | 126.5 | 0.0042 | 1.63 | 0.489 |
| Тор | 10 | 126.5 | 0.0015 | 1.63 | 0.489 |
| Bottom | 10 | 126.5 | 0.0047 | 1.63 | 0.489 |



Report No.: SZEM180200116102 Page: 17 of 27

12: Output Voltage=DC 9V; The max output power =9W;Calculation of resistor value=9 Ω

| Test Position | Test Distance (cm) | Frequency (KHz) | Probe Measure Result | Limit (V/m) | 30% Limit (V/m) |
|---------------|--------------------------|--------------------|----------------------------|----------------|--------------------|
| | | | (V/m) | | |
| Side 1 | 10 | 126.5 | 2.63 | 614 | 184.2 |
| Side 2 | 10 | 126.5 | 4.41 | 614 | 184.2 |
| Side 3 | 10 | 126.5 | 4.25 | 614 | 184.2 |
| Side 4 | 10 | 126.5 | 4.26 | 614 | 184.2 |
| Тор | 10 | 126.5 | 4.59 | 614 | 184.2 |
| Bottom | 10 | 126.5 | 5.61 | 614 | 184.2 |

Electric Field Emissions

Magnetic Field Emissions

| Test Position | Test Distance (cm) | Frequency (KHz) | Probe Measure Result (A/m) | Limit (A/m) | 30% Limit (A/m) |
|---------------|--------------------------|--------------------|-------------------------------------|----------------|--------------------|
| Side 1 | 10 | 126.5 | 0.0054 | 1.63 | 0.489 |
| Side 2 | 10 | 126.5 | 0.0052 | 1.63 | 0.489 |
| Side 3 | 10 | 126.5 | 0.0075 | 1.63 | 0.489 |
| Side 4 | 10 | 126.5 | 0.0055 | 1.63 | 0.489 |
| Тор | 10 | 126.5 | 0.0075 | 1.63 | 0.489 |
| Bottom | 10 | 126.5 | 0.0025 | 1.63 | 0.489 |



Report No.: SZEM180200116102 Page: 18 of 27

13:Mobile phone has been charge at zero charge, intermediate charge, and full charge.

| Test | Test | Frequency | Pro | be Measure Result(V/m) | | Limit(V/m)/ |
|----------|------------------|-----------|-------------|------------------------|-------------|---------------|
| Position | Distance (cm) | (KHz) | zero charge | intermediate charge | full charge | 30%Limit(V/m) |
| Side 1 | 0 | 125.6 | 3.25 | 3.12 | 4.26 | 614/184.2 |
| Side 2 | 0 | 125.6 | 4.25 | 4.26 | 5.26 | 614/184.2 |
| Side 3 | 0 | 125.6 | 5.65 | 4.24 | 4.26 | 614/184.2 |
| Side 4 | 0 | 125.6 | 4.26 | 2.36 | 4.32 | 614/184.2 |
| Тор | 0 | 125.6 | 4.65 | 4.26 | 4.26 | 614/184.2 |
| Bottom | 0 | 125.6 | 4.26 | 4.25 | 4.25 | 614/184.2 |

Electric Field Emissions

Magnetic Field Emissions

| Test Position | Test | Frequency | P | Probe Measure Result(A/m) | | | |
|---------------|------------------|-----------|-------------|---------------------------|-------------|---------------|--|
| | Distance (cm) | (KHz) | zero charge | intermediate charge | full charge | 30%Limit(A/m) | |
| Side 1 | 0 | 125.6 | 0.0054 | 0.0045 | 0.0155 | 1.63/0.489 | |
| Side 2 | 0 | 125.6 | 0.0041 | 0.0075 | 0.0054 | 1.63/0.489 | |
| Side 3 | 0 | 125.6 | 0.0061 | 0.00542 | 0.0071 | 1.63/0.489 | |
| Side 4 | 0 | 125.6 | 0.0069 | 0.0274 | 0.0068 | 1.63/0.489 | |
| Тор | 0 | 125.6 | 0.0025 | 0.0075 | 0.0077 | 1.63/0.489 | |
| Bottom | 0 | 125.6 | 0.0047 | 0.0071 | 0.0075 | 1.63/0.489 | |



Report No.: SZEM180200116102 Page: 19 of 27

14:Mobile phone has been charge at zero charge, intermediate charge, and full charge.

| | Test | Frequency | P | Probe Measure Result(V/m |) | |
|---------------|----------|-----------|-------------|--------------------------|-------------|---------------|
| Test Position | Distance | | zero charge | intermediate charge | full charge | Limit(V/m)/ |
| | (cm) | (KHz) | | | | 30%Limit(V/m) |
| Side 1 | 2 | 125.6 | 2.36 | 4.56 | 4.26 | 614/184.2 |
| Side 2 | 2 | 125.6 | 3.25 | 4.26 | 3.25 | 614/184.2 |
| Side 3 | 2 | 125.6 | 4.25 | 1.36 | 4.26 | 614/184.2 |
| Side 4 | 2 | 125.6 | 4.26 | 4.35 | 6.64 | 614/184.2 |
| Тор | 2 | 125.6 | 4.36 | 4.26 | 4.25 | 614/184.2 |
| Bottom | 2 | 125.6 | 4.25 | 2.35 | 5.26 | 614/184.2 |

Electric Field Emissions

Magnetic Field Emissions

| Test Position | Test | Frequency | F | Probe Measure Result(A/m) | | | |
|----------------------|------------------|-----------|-------------|---------------------------|-------------|---------------|--|
| | Distance (cm) | (KHz) | zero charge | intermediate charge | full charge | 30%Limit(A/m) | |
| Side 1 | 2 | 125.6 | 0.0051 | 0.0015 | 0.0054 | 1.63/0.489 | |
| Side 2 | 2 | 125.6 | 0.0042 | 0.0054 | 0.0003 | 1.63/0.489 | |
| Side 3 | 2 | 125.6 | 0.0087 | 0.0087 | 0.0046 | 1.63/0.489 | |
| Side 4 | 2 | 125.6 | 0.0056 | 0.0087 | 0.0071 | 1.63/0.489 | |
| Тор | 2 | 125.6 | 0.0056 | 0.0045 | 0.0045 | 1.63/0.489 | |
| Bottom | 2 | 125.6 | 0.0047 | 0.0056 | 0.0074 | 1.63/0.489 | |



Report No.: SZEM180200116102 Page: 20 of 27

15:Mobile phone has been charge at zero charge, intermediate charge, and full charge. Electric Field Emissions

| Test | Test | Frequency | P | Probe Measure Result(V/m) | | | | |
|----------|------------------|-----------|-------------|---------------------------|-------------|---------------|--|--|
| Position | Distance (cm) | (KHz) | zero charge | intermediate charge | full charge | 30%Limit(V/m) | | |
| Side 1 | 4 | 125.6 | 5.26 | 4.26 | 3.26 | 614/184.2 | | |
| Side 2 | 4 | 125.6 | 2.36 | 3.26 | 4.25 | 614/184.2 | | |
| Side 3 | 4 | 125.6 | 4.35 | 4.25 | 4.23 | 614/184.2 | | |
| Side 4 | 4 | 125.6 | 4.56 | 1.35 | 4.25 | 614/184.2 | | |
| Тор | 4 | 125.6 | 2.36 | 4.26 | 1.26 | 614/184.2 | | |
| Bottom | 4 | 125.6 | 2.65 | 1.65 | 1.35 | 614/184.2 | | |

Magnetic Field Emissions

| Test | Test | Frequency | F |) | Limit(A/m)/ | |
|----------|------------------|-----------|-------------|---------------------|-------------|---------------|
| Position | Distance (cm) | (KHz) | zero charge | intermediate charge | full charge | 30%Limit(A/m) |
| Side 1 | 4 | 125.6 | 0.0025 | 0.0052 | 0.0056 | 1.63/0.489 |
| Side 2 | 4 | 125.6 | 0.0075 | 0.0456 | 0.0014 | 1.63/0.489 |
| Side 3 | 4 | 125.6 | 0.0056 | 0.0454 | 0.0026 | 1.63/0.489 |
| Side 4 | 4 | 125.6 | 0.0045 | 0.0041 | 0.0041 | 1.63/0.489 |
| Тор | 4 | 125.6 | 0.0045 | 0.0045 | 0.0056 | 1.63/0.489 |
| Botto | 4 | 125.6 | 0.0015 | 0.00456 | 0.0086 | 1.63/0.489 |
| m | | | | | | |



Report No.: SZEM180200116102 Page: 21 of 27

16:Mobile phone has been charge at zero charge, intermediate charge, and full charge.

| Test Test Frequenc | | | P |) | Limit(V/m)/ | |
|--------------------|------------------|-------|-------------|---------------------|-------------|---------------|
| Position | Distance (cm) | (KHz) | zero charge | intermediate charge | full charge | 30%Limit(V/m) |
| Side 1 | 6 | 125.6 | 3.25 | 3.26 | 3.26 | 614/184.2 |
| Side 2 | 6 | 125.6 | 1.26 | 3.25 | 1.35 | 614/184.2 |
| Side 3 | 6 | 125.6 | 1.35 | 1.35 | 2.35 | 614/184.2 |
| Side 4 | 6 | 125.6 | 4.54 | 4.26 | 3.36 | 614/184.2 |
| Тор | 6 | 125.6 | 4.26 | 3.25 | 1.26 | 614/184.2 |
| Bottom | 6 | 125.6 | 3.65 | 4.15 | 3.26 | 614/184.2 |

Electric Field Emissions

Magnetic Field Emissions

| Test Test Frequency | | | F | Probe Measure Result(A/m) | | | |
|---------------------|------------------|-------|-------------|---------------------------|-------------|---------------|--|
| Position | Distance (cm) | (KHz) | zero charge | intermediate charge | full charge | 30%Limit(A/m) | |
| Side 1 | 6 | 125.6 | 0.0024 | 0.024 | 0.0074 | 1.63/0.489 | |
| Side 2 | 6 | 125.6 | 0.0057 | 0.0075 | 0.0015 | 1.63/0.489 | |
| Side 3 | 6 | 125.6 | 0.0015 | 0.0455 | 0.0052 | 1.63/0.489 | |
| Side 4 | 6 | 125.6 | 0.0055 | 0.0075 | 0.0023 | 1.63/0.489 | |
| Тор | 6 | 125.6 | 0.0025 | 0.0078 | 0.0041 | 1.63/0.489 | |
| Bottom | 6 | 125.6 | 0.0045 | 0.00487 | 0.0055 | 1.63/0.489 | |



Report No.: SZEM180200116102 Page: 22 of 27

17:Mobile phone has been charge at zero charge, intermediate charge, and full charge.

| Test | Test | Frequency | P | Probe Measure Result(V/m |) | Limit(V/m)/ |
|----------|------------------|-----------|-------------|--------------------------|-------------|---------------|
| Position | Distance (cm) | (KHz) | zero charge | intermediate charge | full charge | 30%Limit(V/m) |
| Side 1 | 8 | 125.6 | 2.36 | 2.54 | 2.65 | 614/184.2 |
| Side 2 | 8 | 125.6 | 2.65 | 2.64 | 1.24 | 614/184.2 |
| Side 3 | 8 | 125.6 | 2.14 | 2.64 | 2.34 | 614/184.2 |
| Side 4 | 8 | 125.6 | 2.15 | 3.25 | 2.26 | 614/184.2 |
| Тор | 8 | 125.6 | 2.22 | 4.21 | 4.25 | 614/184.2 |
| Bottom | 8 | 125.6 | 2.65 | 1.36 | 1.25 | 614/184.2 |

Electric Field Emissions

Magnetic Field Emissions

| Test | Test | Frequency | I | Probe Measure Result(A/m) | | |
|----------|------------------------|-----------|-------------|---------------------------|-------------|---------------|
| Position | Distance (KHz) (cm) | (KHz) | zero charge | intermediate charge | full charge | 30%Limit(A/m) |
| Side 1 | 8 | 125.6 | 0.0054 | 0.0094 | 0.0091 | 1.63/0.489 |
| Side 2 | 8 | 125.6 | 0.0041 | 0.0024 | 0.0086 | 1.63/0.489 |
| Side 3 | 8 | 125.6 | 0.0061 | 0.0064 | 0.0067 | 1.63/0.489 |
| Side 4 | 8 | 125.6 | 0.0069 | 0.0075 | 0.0068 | 1.63/0.489 |
| Тор | 8 | 125.6 | 0.0025 | 0.0035 | 0.0075 | 1.63/0.489 |
| Bottom | 8 | 125.6 | 0.0047 | 0.0061 | 0.0068 | 1.63/0.489 |



Report No.: SZEM180200116102 Page: 23 of 27

18:Mobile phone has been charge at zero charge, intermediate charge, and full charge. Electric Field Emissions

| Test | Test Distance | Frequency | Р | Probe Measure Result(V/m) | | | | |
|----------|------------------|-----------|-------------|---------------------------|-------------|---------------|--|--|
| Position | (cm) | (KHz) | zero charge | intermediate charge | full charge | 30%Limit(V/m) | | |
| Side 1 | 10 | 125.6 | 1.26 | 1.25 | 2.61 | 614/184.2 | | |
| Side 2 | 10 | 125.6 | 1.21 | 1.25 | 2.35 | 614/184.2 | | |
| Side 3 | 10 | 125.6 | 1.26 | 1.54 | 1.35 | 614/184.2 | | |
| Side 4 | 10 | 125.6 | 1.32 | 1.34 | 1.26 | 614/184.2 | | |
| Тор | 10 | 125.6 | 1.26 | 1.64 | 1.25 | 614/184.2 | | |
| Bottom | 10 | 125.6 | 1.26 | 0.98 | 1.26 | 614/184.2 | | |

Magnetic Field Emissions

| | Test | Frequency | Probe Measure Result(A/m) | | | Limit(A/m)/ |
|------------------|------------------|-----------|---------------------------|---------------------|-------------|---------------|
| Test Position | Distance (cm) | (KHz) | zero charge | intermediate charge | full charge | 30%Limit(A/m) |
| Side 1 | 10 | 125.6 | 0.0024 | 0.0045 | 0.0045 | 1.63/0.489 |
| Side 2 | 10 | 125.6 | 0.0010 | 0.0075 | 0.0034 | 1.63/0.489 |
| Side 3 | 10 | 125.6 | 0.0055 | 0.0045 | 0.0015 | 1.63/0.489 |
| Side 4 | 10 | 125.6 | 0.0045 | 0.0075 | 0.0075 | 1.63/0.489 |
| Тор | 10 | 125.6 | 0.0015 | 0.0056 | 0.0036 | 1.63/0.489 |
| Bottom | 10 | 125.6 | 0.0044 | 0.0045 | 0.0075 | 1.63/0.489 |

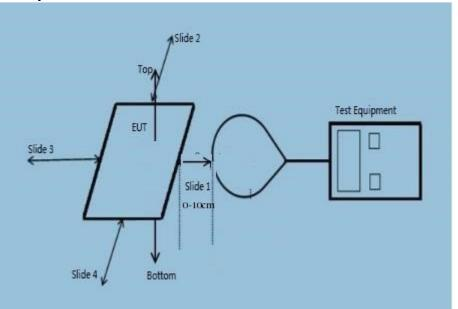
This document is issued by the Company subject to its General Conditions of Service printed overleaf, available on request or accessible at www.sgs.com/terms_and_conditions.htm and, for electronic format documents, subject to Terms and Conditions for Electronic Documents at www.sgs.com/terms_e-document.htm. Attention is drawn to the limitation of liability, indemnification and jurisdiction issues defined therein. Any holder of this document is advised that information contained hereon reflects the Company's findings at the time of its intervention only and within the limits of Clent's instructions, if any. The Company's sole responsibility is to its Client and this document does not exonerate parties to a transaction from exercising all their rights and obligations under the transaction documents. This document cannot be reproduced except in full, without prior written approval of the Company. Any unauthorized alteration, forgery or falsification of the content or appearance of this document is unlawful and offenders may be prosecuted to the fullest extent of the law. Unless otherwise stated the results shown in this test report refer only to the sample(s) tested and such sample(s)




Report No.: SZEM180200116102 Page: 24 of 27

6 Photographs

6.1 Test photos




Test with load (0,2,4,6,8,10) cm






Report No.: SZEM180200116102 Page: 25 of 27





Report No.: SZEM180200116102 Page: 26 of 27





Report No.: SZEM180200116102 Page: 27 of 27

