# DYNAMIC FREQUENCY SELECTION **DFS Test Report**

APPLICANT : Motorola Mobility LLC **EQUIPMENT** : Mobile Cellular Phone

: Motorola **BRAND NAME** MODEL NAME : XT2173-1 **FCC ID** : **IHDT56ZV3** 

STANDARD : FCC Part 15 Subpart E

**CLASSIFICATION** : (NII) Unlicensed National Information Infrastructure

TEST DATE(S) : Jul. 23, 2021 ~ Aug. 11, 2021

We, Sporton International (ShenZhen) Inc., would like to declare that the tested sample has been evaluated in accordance with the procedures and shown to be compliant with the applicable technical standards.

The test results in this report apply exclusively to the tested model / sample. Without written approval of Sporton International (ShenZhen) Inc., the test report shall not be reproduced except in full.

Reviewed by: Derreck Chen / Supervisor

Fire Shih

Dogue Cher

Approved by: Eric Shih / Manager

Sporton International (ShenZhen) Inc.

1/F, 2/F, Bldg 5, Shiling Industrial Zone, Xinwei Village, Xili, Nanshan, Shenzhen, 518055

People's Republic of China

Sporton International (Shenzhen) Inc.

TEL: 86-755-8637-9589 FAX: 86-755-8637-9595 FCC ID: IHDT56ZV3

Page Number : 1 of 22 Report Issued Date: Aug. 24, 2021

**Report No.: FZ162325** 

Report Version : Rev. 01

## **TABLE OF CONTENTS**

RE	VISION	I HISTORY	3
SU	MMAR	Y OF DYNAMIC FREQUENCY SELECTION TEST	4
1	GENE	RAL DESCRIPTION	5
2	1.1 1.2 1.3 1.4 1.5 1.6 1.7 1.8 1.9	Applicant	
_	2.1 2.2 2.3 2.4 2.5	Summary of Dynamic Frequency Selection Test	
3	CALIE	BRATION SETUP AND DFS TEST RESULTS	14
	3.1 3.2	Calibration of Radar Waveform	
4	LIST	OF MEASURING EQUIPMENT	22
ΑP	PENDI	X A. SETUP PHOTOGRAPHS	

TEL: 86-755-8637-9589 FAX: 86-755-8637-9595 FCC ID: IHDT56ZV3

## **REVISION HISTORY**

REPORT NO.	VERSION	DESCRIPTION	ISSUED DATE
FZ162325	Rev. 01	Initial issue of report	Aug. 24, 2021

**Sporton International (Shenzhen) Inc.** TEL: 86-755-8637-9589

FAX: 86-755-8637-9595 FCC ID: IHDT56ZV3 Page Number : 3 of 22
Report Issued Date : Aug. 24, 2021
Report Version : Rev. 01

## SUMMARY OF DYNAMIC FREQUENCY SELECTION TEST

UNII	Bandwidth and Channel	Description	Measured	Limit	Result
		Channel Move Time	0.836428 sec	10 sec	Pass
U-NII-2C 5500-5700MHz	80MHz (CH106) 5530MHz	Channel Closing Transmission time	< 200 ms + 9.6 ms (aggregate)	200 ms + aggregate of 60 ms over remaining 10 s period	Pass
		Non-Occupancy Period and Client Beacon Test	No transmission or Beacons occurred	30 minutes	Pass

Note: Since the product is client without radar detection function, only Channel Move Time, Channel Closing Transmission Time and Non-Occupancy Period Test are required to be performed.

Sporton International (Shenzhen) Inc.

TEL: 86-755-8637-9589 FAX: 86-755-8637-9595 FCC ID: IHDT56ZV3 Page Number : 4 of 22
Report Issued Date : Aug. 24, 2021
Report Version : Rev. 01

## 1 General Description

## 1.1 Applicant

**Motorola Mobility LLC** 

222 W, Merchandise Mart Plaza, Chicago IL 60654 USA

#### 1.2 Manufacturer

**Motorola Mobility LLC** 

222 W, Merchandise Mart Plaza, Chicago IL 60654 USA

### 1.3 Feature of Equipment Under Test

Product Feature			
Equipment	Mobile Cellular Phone		
Brand Name	Motorola		
Model Name	XT2173-1		
FCC ID	IHDT56ZV3		
HW Version	DVT2		
SW Version	RRWB31.Q3-25		
EUT Stage	Identical Prototype		

**Report No.: FZ162325** 

**Remark:** The above EUT's information was declared by manufacturer. Please refer to the specifications or user's manual for more detailed description.

## 1.4 Product Specification of Equipment Under Test

Product Specification subjective to this standard			
DFS Function	Client without radar detection function		
Tx/Rx Channel Frequency Range	5260 MHz ~ 5320 MHz		
13/KX Channel Frequency Kange	5500 MHz ~ 5720 MHz		
	802.11a		
	802.11n HT20		
EUT support WLAN function	802.11n HT40		
EOT Support WEAR function	802.11ac VHT20		
	802.11ac VHT40		
	802.11ac VHT80		
Type of Madulation	802.11a/n: OFDM (BPSK / QPSK / 16QAM / 64QAM)		
Type of Modulation	802.11ac : OFDM (BPSK / QPSK / 16QAM / 64QAM / 256QAM)		

#### 1.5 Modification of EUT

No modifications are made to the EUT during all test items.

 Sporton International (Shenzhen) Inc.
 Page Number
 : 5 of 22

 TEL: 86-755-8637-9589
 Report Issued Date
 : Aug. 24, 2021

 FAX: 86-755-8637-9595
 Report Version
 : Rev. 01

FCC ID: IHDT56ZV3

### 1.6 Testing Site

Sporton International (Shenzhen) Inc. is accredited to ISO/IEC 17025:2017 by American Association for Laboratory Accreditation with Certificate Number 5145.01.

**Report No.: FZ162325** 

Test Firm	Sporton International (Shenzhen) Inc.				
Test Site Location	1/F, 2/F, Bldg 5, Shiling Industrial Zone, Xinwei Village, Xili, Nanshan, Shenzhen, 518055 People's Republic of China TEL: +86-755-86379589 FAX: +86-755-86379595				
	Sporton Site No.	FCC Designation No.	FCC Test Firm		
Test Site No.	Sporton Site No.	i co besignation No.	Registration No.		
	DFS01-SZ	CN1256	421272		

### 1.7 Applied Standards

According to the specifications of the manufacturer, the EUT must comply with the requirements of the following standards:

- FCC Part 15 Subpart E
- FCC KDB 905462 D02 UNII DFS Compliance Procedures New Rules v02
- FCC KDB 905462 D03 UNII Clients Without Radar Detection New Rules v01r02

**Remark:** All test items were verified and recorded according to the standards and without any deviation during the test.

## 1.8 Support Unit used in test configuration and system

Iter	Equipment	Trade Name	Model Name	FCC ID	HW / FW Version	Power Cord
1.	WLAN AP	ASUS	RT-AX88U	MSQ-RTAXHP00	N/A	Unshielded, 1.8 m
2.	Notebook	Lenovo	Edge E335	PPD-AR5B95	N/A	AC I/P: Unshielded, 1.2 m DC O/P: Shielded, 1.8 m

 Sporton International (Shenzhen) Inc.
 Page Number
 : 6 of 22

 TEL: 86-755-8637-9589
 Report Issued Date
 : Aug. 24, 2021

 FAX: 86-755-8637-9595
 Report Version
 : Rev. 01

FCC ID: IHDT56ZV3

# 1.9 Applicable Standards

	Specification of Accessory				
AC Adapter 1(US)	Brand Name	Motorola(Salcomp)	Model Name	MC-101	
AC Adapter 1 (EU)	Brand Name	Motorola(Salcomp)	Model Name	MC-102	
AC Adapter 1 (UK)	Brand Name	Motorola(Salcomp)	Model Name	MC-103	
AC Adapter 1 (AR)	Brand Name	Motorola(Salcomp)	Model Name	MC-106	
AC Adapter 1(CHILE)	Brand Name	Motorola(Salcomp)	Model Name	MC-109	
AC Adapter 2(BR)	Brand Name	Motorola(Chenyang)	Model Name	MC-107	
AC Adapter 3(US)	Brand Name	Motorola(Aohai)	Model Name	MC-101	
AC Adapter 3 (EU)	Brand Name	Motorola(Aohai)	Model Name	MC-102	
AC Adapter 3 (UK)	Brand Name	Motorola(Aohai)	Model Name	MC-103	
AC Adapter 3 (AR)	Brand Name	Motorola(Aohai)	Model Name	MC-106	
AC Adapter 4(BR)	Brand Name	Motorola(Flex)	Model Name	MC-107	
AC Adapter 5(BR)	Brand Name	Motorola(Salcomp)	Model Name	MC-107	
AC Adapter 6(IN)	Brand Name	Motorola(Aohai)	Model Name	MC-204	
AC Adapter 7(IN))	Brand Name	Motorola(Chenyang)	Model Name	MC-204	
Battery	Brand Name	Motorola(Sunwoda)	Model Name	JK50	
Earphone 1	Brand Name	Motorola(NEW LEADER)	Model Name	MH202(S928D09678)	
Earphone 2	Brand Name	Motorola(Lyand)	Model Name	MH191(SH38C81577)	
Earphone 3	Brand Name	Motorola(LCHSE)	Model Name	MH191(SH38C81576)	
USB Cable 1	Brand Name	Motorola(Saibao)	Model Name	SLQ-A167A	
USB Cable 2	Brand Name	Motorola(Jieye)	Model Name	JY-C03-272	

Sporton International (Shenzhen) Inc.

TEL: 86-755-8637-9589 FAX: 86-755-8637-9595 FCC ID: IHDT56ZV3 Page Number : 7 of 22
Report Issued Date : Aug. 24, 2021
Report Version : Rev. 01

# 2 Requirements and Parameters for DFS Test

# 2.1 Summary of Dynamic Frequency Selection Test

Bandwidth and Channel	Test Items	Limit
	80MHz 5530MHz (CH106)	
	Channel Move Time	10 sec
80MHz (CH106) 5530MHz	Channel Closing Transmission time	200 ms + aggregate of 60 ms over remaining 10 s period
	Non-Occupancy Period and Client Beacon Test	30 minutes

Sporton International (Shenzhen) Inc.

TEL: 86-755-8637-9589 FAX: 86-755-8637-9595 FCC ID: IHDT56ZV3 Page Number : 8 of 22
Report Issued Date : Aug. 24, 2021
Report Version : Rev. 01

## 2.2 Applicability of DFS Requirements

EUT is client and operates as client without radar detection function.

Table 1: Applicability of DFS Requirements Prior to Use of a Channel

	Operational Mode		
Requirement	Master	Client Without Radar Detection	Client With Radar Detection
Non-Occupancy Period	Yes	Not required	Yes
DFS Detection Threshold	Yes	Not required	Yes
Channel Availability Check Time	Yes	Not required	Not required
U-NII Detection Bandwidth	Yes	Not required	Yes

Table 2: Applicability of DFS requirements during normal operation

	Operational Mode		
Requirement		Client	Client
Kequirement	Master	Without Radar	With Radar
		Detection	Detection
DFS Detection Threshold	Yes	Not required	Yes
Channel Closing Transmission Time	Yes	Yes	Yes
Channel Move Time	Yes	Yes	Yes
U-NII Detection Bandwidth	Yes	Not required	Yes
Client Beacon Test	N/A	Yes	Yes

Sporton International (Shenzhen) Inc.

TEL: 86-755-8637-9589 FAX: 86-755-8637-9595 FCC ID: IHDT56ZV3 Page Number : 9 of 22
Report Issued Date : Aug. 24, 2021
Report Version : Rev. 01

	Operational Mode		
Additional requirements for devices with multiple bandwidth modes	Master or Client With Radar Detection	Client Without Radar Detection	
U-NII Detection Bandwidth and Statistical Performance Check	All BW modes must be tested	Not required	
Channel Move Time and Channel Closing Transmission Time	Test using widest BW mode available	Test using the widest BW mode available for the link	
All other tests	Any single BW mode	Not required	

#### Note

Frequencies selected for statistical performance check (Section 7.8.4) should include several frequencies within the radar detection bandwidth and frequencies near the edge of the radar detection bandwidth. For 802.11 devices it is suggested to select frequencies in each of the bonded 20 MHz channels and the channel center frequency.

Sporton International (Shenzhen) Inc.

TEL: 86-755-8637-9589 FAX: 86-755-8637-9595 FCC ID: IHDT56ZV3 Page Number : 10 of 22
Report Issued Date : Aug. 24, 2021
Report Version : Rev. 01

# 2.3 Interference Threshold values, Master or Client incorporating In-Service Monitoring

Maximum Transmit Power	Value (see notes 1 and 2)		
≥ 200 milliwatt	-64 dBm		
< 200 milliwatt	-62 dBm		

Note 1: This is the level at the input of the receiver assuming a 0 dBi receive antenna.

**Note 2:** Throughout these test procedures an additional 1 dB has been added to the amplitude of the test transmission waveforms to account for variations in measurement equipment. This will ensure that the test signal is at or above the detection threshold level to trigger a DFS response.

The radar *Detection Threshold*, lowest antenna gain is the parameter of Interference *radar DFS* detection threshold, The Interference *Detection Threshold* is the (-62dBm) + (0) [dBi]+ 1 dB= -61 dBm.

Sporton International (Shenzhen) Inc.

TEL: 86-755-8637-9589 FAX: 86-755-8637-9595 FCC ID: IHDT56ZV3 Page Number : 11 of 22
Report Issued Date : Aug. 24, 2021
Report Version : Rev. 01

### 2.4 DFS Response requirement values

Parameter	Value
Non-occupancy period	Minimum 30 minutes
Channel Availability Check Time	60 seconds
Channel Move Time	10 seconds See Note 1.
Channel Closing Transmission Time	200 milliseconds + an aggregate of 60 milliseconds over remaining 10 second period. See Notes 1 and 2.
U-NII Detection Bandwidth	Minimum 100% of the 99% power bandwidth See Note 3.

Note 1: The instant that the Channel Move Time and the Channel Closing Transmission Time begins is as follows:

- For the Short pulse radar Test Signals this instant is the end of the Burst.
- For the Frequency Hopping radar Test Signal, this instant is the end of the last radar Burst
- For the Long Pulse radar Test Signal this instant is the end of the 12 second period defining the radar transmission.

Note 2: The Channel Closing Transmission Time is comprised of 200 milliseconds starting at the beginning of the Channel Move Time plus any additional intermittent control signals required to facilitate Channel changes (an aggregate of 60 milliseconds) during the remainder of the 10 second period. The aggregate duration of control signals will not count quiet periods in between transmissions.

Note 3: During the U-NII Detection Bandwidth detection test, radar type 0 is used and for each frequency step the minimum percentage of detection is 90%. Measurements are performed with no data traffic.

Sporton International (Shenzhen) Inc.

TEL: 86-755-8637-9589 FAX: 86-755-8637-9595 FCC ID: IHDT56ZV3

Page Number : 12 of 22 Report Issued Date: Aug. 24, 2021

**Report No.: FZ162325** 

Report Version : Rev. 01

#### 2.5 Short Pulse Radar Test Waveforms

As the EUT is a Client Device with no Radar Detection, only one type radar pulse is required for the testing. Radar Pulse type 0 was used in the evaluation of the Client device for the purpose of measuring the Channel Move Time and the Channel Closing Transmission Time.

Radar Type	Pulse Width (µsec)	PRI (μsec)	Number of Pulses	Minimum Percentage of Successful Detection	Minimum Trials
0	1	1428	18	60%	30
1	1	Test A Test B	Roundup $ \begin{bmatrix} \left(\frac{1}{360}\right). \\ \left(\frac{19 \cdot 10^6}{PRI_{\mu sec}}\right) \end{bmatrix} $	60%	30
2	1-5	150-230	23-29	60%	30
3	6-10	200-500	16-18	60%	30
4	11-20	200-500	12-16	60%	30
Aggrega	Aggregate (Radar Types 1-4)			80%	120

Test A: 15 unique PRI values randomly selected from the list of 23 PRI values in Table 5a Test B: 15 unique PRI values randomly selected within the range of 518-3066 µsec, with a minimum increment of 1 µsec, excluding PRI values selected in Test A

A minimum of 30 unique waveforms are required for each of the short pulse radar types 2 through 4. For short pulse radar type 1, the same waveform is used a minimum of 30 times. If more than 30 waveforms are used for short pulse radar types 2 through 4, then each additional waveform must also be unique and not repeated from the previous waveforms.

If more than 30 waveforms are used for Short Pulse Radar Type 1, then each additional waveform is generated with Test B and must also be unique and not repeated from the previous waveforms in Tests A or B.

The aggregate is the average of the percentage of successful detections of short pulse radar types 1-4.

TEL: 86-755-8637-9589 FAX: 86-755-8637-9595 FCC ID: IHDT56ZV3

Page Number : 13 of 22 Report Issued Date: Aug. 24, 2021 Report Version

: Rev. 01

## 3 Calibration Setup and DFS Test Results

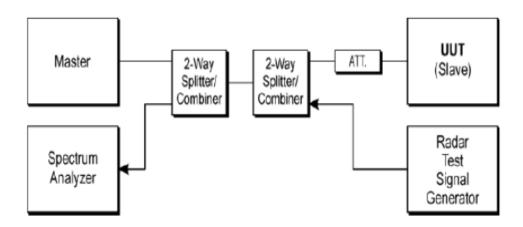
#### 3.1 Calibration of Radar Waveform

#### 3.1.1 Radar Waveform Calibration Procedure

The Interference Radar Detection Threshold Level is (-62dBm) + (0) [dBi]+ 1 dB= -61dBm that had been taken into account the output power range and antenna gain. The following equipment setup was used to calibrate the radiated Radar Waveform. A vector signal generator was utilized to establish the test signal level for radar type 0. During this process there were no transmissions by either the Master or Client Device. The spectrum analyzer was switched to the zero span (Time Domain) at the frequency of the Radar Waveform generator. Peak detection was used. The spectrum analyzer resolution bandwidth (RBW) and video bandwidth (VBW) were set to 3 MHz to measure the type 0 radar waveform. The spectrum analyzer had offset -4.5dB to compensate receiving horn antenna gain 10.5dBi and RF cable loss 6dB. The vector signal generator amplitude was set so that the power level measured at the spectrum analyzer was (-62dBm) + (0) [dBi]+ 1 dB= -61 dBm. Capture the spectrum analyzer plots on short pulse radar waveform.

#### 3.1.2 Test Setup

#### **Conducted Test Setup**



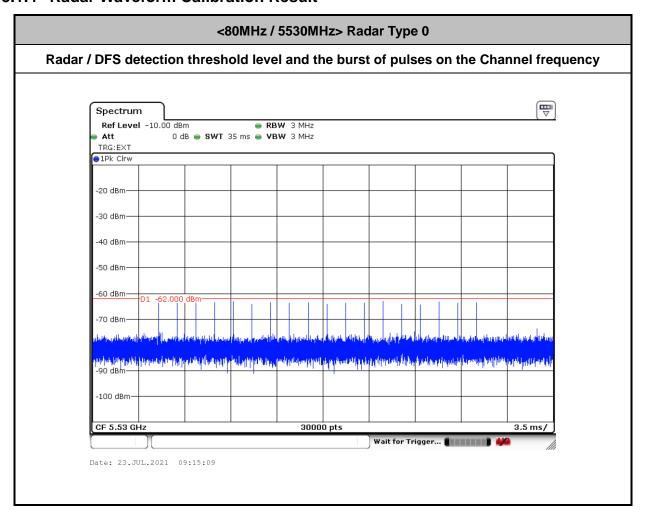
#### 3.1.3 Calibration Deviation

There is no deviation with the original standard.

Sporton International (Shenzhen) Inc.

TEL: 86-755-8637-9589 FAX: 86-755-8637-9595 FCC ID: IHDT56ZV3 Page Number : 14 of 22
Report Issued Date : Aug. 24, 2021
Report Version : Rev. 01

#### 3.1.4 Radar Waveform Calibration Result



TEL: 86-755-8637-9589 FAX: 86-755-8637-9595 FCC ID: IHDT56ZV3

Page Number : 15 of 22 Report Issued Date: Aug. 24, 2021 Report Version

**Report No. : FZ162325** 

: Rev. 01

# 3.2 In-Service Monitoring: Channel Move Time, Channel Closing Transmission Time and Non-Occupancy Period

#### 3.2.1 Limit of In-Service Monitoring

The EUT has In-Service Monitoring function to continuously monitor the radar signals, If radar is detected, it must leave the channel (Shutdown). The Channel Move Time to cease all transmissions on the current Channel upon detection of a Radar Waveform above the DFS Detection Threshold within 10 sec. The total duration of *Channel Closing Transmission Time* is comprised of 200 milliseconds starting at the beginning of the *Channel Move Time* plus any additional intermittent control signals required to facilitate *Channel* changes (an aggregate of 60 milliseconds) during the remainder of the 10 second period. The aggregate duration of control signals will not count quiet periods in between transmissions.

Non-Occupancy Period time is 30 minute during which a Channel will not be utilized after a Radar Waveform is detected on that Channel. The non-associated Client Beacon Test is during the 30 minutes observation time. The EUT should not make any transmissions in the DFS band after EUT power up.

Sporton International (Shenzhen) Inc.

FAX: 86-755-8637-9595 FCC ID: IHDT56ZV3

TEL: 86-755-8637-9589

Page Number : 16 of 22
Report Issued Date : Aug. 24, 2021
Report Version : Rev. 01

#### 3.2.2 Test Procedures

- 1. The radar pulse generator is setup to provide a pulse at frequency that the Master and Client are operating. A type 0 radar pulse with a 1us pulse width and a 1428 us PRI is used for the testing.
- The vector signal generator is adjusted to provide the radar burst (18 pulses) at a level of approximately -62dBm at the antenna of the Master device.
- 3. A trigger is provided from the pulse generator to the DFS monitoring system in order to capture the traffic and the occurrence of the radar pulse.
- 4. A U-NII device operating as a Client Device will associate with the Master at Channel. The MPEG file "TestFile.mpg" specified by the FCC is streamed from the "file computer" through the Master to the Client Device and played in full motion video using Media Player Classic Ver. 6.4.8.6 in order to properly load the network for the entire period of the test.
- 5. When a radar Burst with a level equal to the DFS Detection Threshold + 1dB is generated on the Operating Channel of the U-NII device. At time T0 the Radar Waveform generator sends a Burst of pulse of the radar waveform at Detection Threshold + 1dB.
- 6. Observe the transmissions of the EUT at the end of the radar Burst on the Operating Channel. Measure and record the transmissions from the EUT during the observation time (Channel Move Time). One 12 seconds plot is reported for the Short Pulse Radar Types 0. The plot for the Short Pulse Radar Types start at the end of the radar burst. The Channel Move Time will be calculated based on the zoom in 600ms plot of the Short Pulse Radar Type.
- 7. Measurement of the aggregate duration of the Channel Closing Transmission Time method. With the spectrum analyzer set to zero span tuned to the center frequency of the EUT operating channel at the radar simulated frequency, peak detection, and max hold, the dwell time per bin is given by: Dwell (0.4ms)= S (12000ms) / B (30000); where Dwell is the dwell time per spectrum analyzer sampling bin, S is the sweep time and B is the number of spectrum analyzer sampling bins. An upper bound of the aggregate duration of the intermittent control signals of Channel Closing Transmission Time is calculated by: C (ms)= N X Dwell (0.4 ms); where C is the Closing Time, N is the number of spectrum analyzer sampling bins (intermittent control signals) showing a U-NII transmission and Dwell is the dwell time per bin.
- 8. Measure the EUT for more than 30 minutes following the channel move time to verify that no transmissions or beacons occur on this Channel.

Sporton International (Shenzhen) Inc. TEL: 86-755-8637-9589

FAX: 86-755-8637-9595 FCC ID: IHDT56ZV3

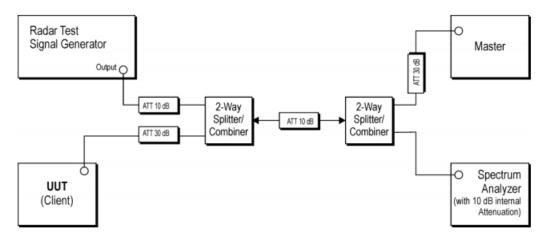
Page Number : 17 of 22 Report Issued Date: Aug. 24, 2021 : Rev. 01

**Report No.: FZ162325** 

Report Version

### 3.2.3 Test Setup

#### **Conducted Test Setup**



#### 3.2.4 Test Deviation

There is no deviation with the original standard.

TEL: 86-755-8637-9589 FAX: 86-755-8637-9595 FCC ID: IHDT56ZV3 Page Number : 18 of 22
Report Issued Date : Aug. 24, 2021
Report Version : Rev. 01

# 3.2.5 Result of Channel Move Time, Channel Closing Transmission Time and Non-Occupancy Period for Client Beacon Test

Test Mode :	Client without radar detection	Temperature :	24.5°C
Test Engineer :	WangYunNan	Relative Humidity :	46%

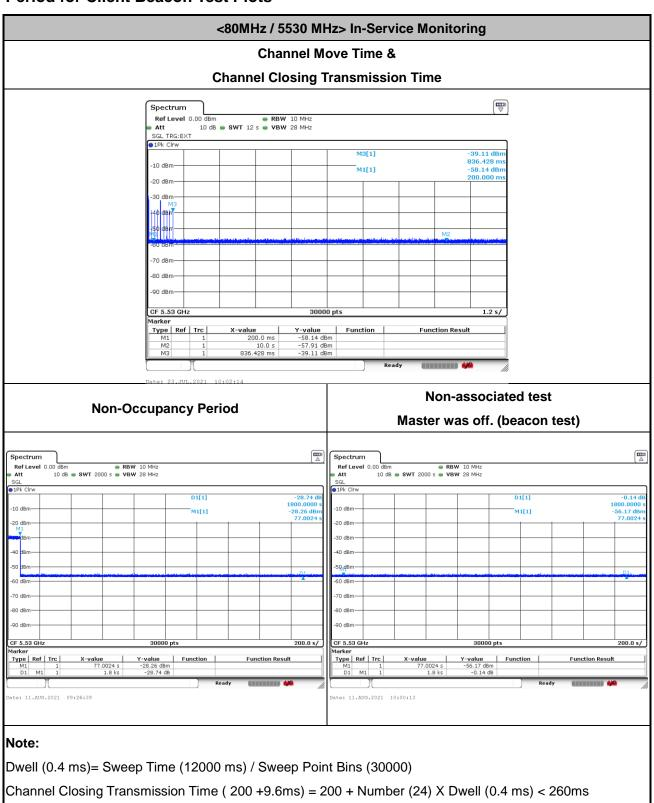
BW / Channel	Test Item	Test Result	Limit	Pass/Fail
80MHz / 5530MHz	Channel Move Time	0.836428s	< 10s	Pass
	Channel Clasina Transmission Time	200ms +	4 200	Pass
	Channel Closing Transmission Time	9.6ms	< 260ms	
	Non-Occupancy Period	≥ 30	≥ 30 min	Pass

**Note:** The Channel Closing Transmission Time is comprised of 200 milliseconds starting at the beginning of the Channel Move Time plus any additional intermittent control signals required to facilitate a Channel move (an aggregate of 60 milliseconds) during the remainder of the 10 seconds period. The aggregate duration of control signals will not count quiet periods in between transmissions.

Sporton International (Shenzhen) Inc.

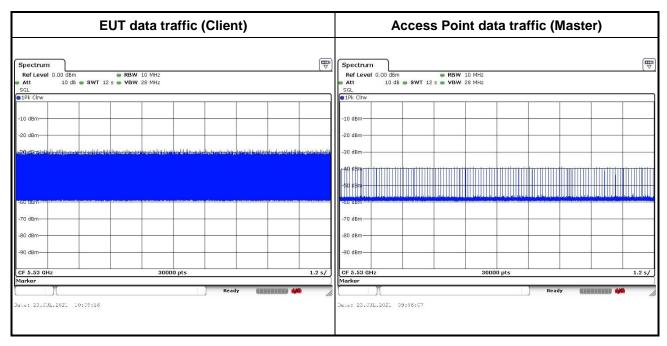
TEL: 86-755-8637-9589 FAX: 86-755-8637-9595 FCC ID: IHDT56ZV3 Page Number : 19 of 22
Report Issued Date : Aug. 24, 2021
Report Version : Rev. 01

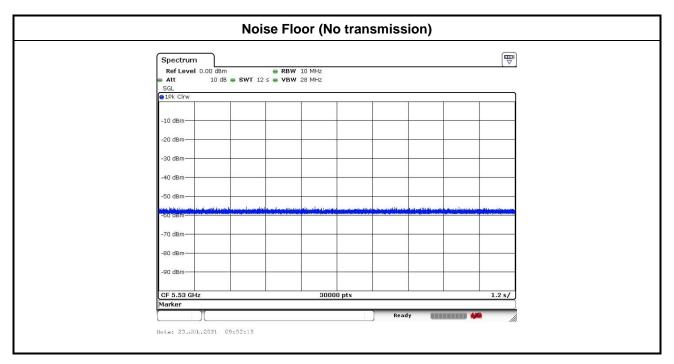
# 3.2.6 Channel Move Time, Channel Closing Transmission Time and Non-Occupancy Period for Client Beacon Test Plots



TEL: 86-755-8637-9589 FAX: 86-755-8637-9595 FCC ID: IHDT56ZV3 Page Number : 20 of 22
Report Issued Date : Aug. 24, 2021
Report Version : Rev. 01

#### 3.2.7 Data Traffic and Noise Floor Plots





TEL: 86-755-8637-9589 FAX: 86-755-8637-9595 FCC ID: IHDT56ZV3 Page Number : 21 of 22
Report Issued Date : Aug. 24, 2021
Report Version : Rev. 01

# 4 List of Measuring Equipment

Instrument	Manufacturer	Model No.	Serial No.	Characteristics	Calibration Date	Test Date	Due Date	Remark
Signal Analyzer	R&S	FSV7	101473	10Hz~7GHz	Dec. 27, 2020	Jul. 23, 2021~ Aug. 11, 2021	Dec. 26, 2021	Conducted (DFS01-SZ)
MXG-B RF Vector Signal Generator	Keysight	N5182B	MY56200424	9kHz~6GHz	Dec. 27, 2020	Jul. 23, 2021~ Aug. 11, 2021	Dec. 26, 2021	Conducted (DFS01-SZ)
Combiner	TOJOIN	PS-2AM-0460	SZE1401100 7	0.4~6GHz	Sep. 04, 2020	Jul. 23, 2021~ Aug. 11, 2021	Sep. 03, 2021	Conducted (DFS01-SZ)

Report No. : FZ162325

NCR: No Calibration Required.

 Sporton International (Shenzhen) Inc.
 Page Number
 : 22 of 22

 TEL: 86-755-8637-9589
 Report Issued Date
 : Aug. 24, 2021

 FAX: 86-755-8637-9595
 Report Version
 : Rev. 01

FCC ID: IHDT56ZV3