Legal information. This guide provides important legal, safety, and regulatory information that you should read before using your product. For the complete legal information, from the home screen swipe up and tap Settings > Q, then type Legal information, or visit www.motorola.com/device-legal.

Water repellent. Your phone is not waterproof. For more about your phone's water-repellent design and care, swipe up and tap **Settings** > **Help** 

Regulatory information (e-label). To view regulatory information for this phone, from the home screen swipe up and tap **Settings** > Q, then type **Regulatory labels**, or visit www.motorpla.com/device-legal.

**Battery safety.** To prevent possible burning and injury, the battery in your phone should only be removed by a Motorola-approved service center or similar skilled personnel.

If your phone becomes unresponsive, press and hold the Power button until the screen goes dark and your phone restarts. Charge your phone using a compatible Motorola charger. Use of other chargers is not recommended. Don't charge your phone in temperatures below -20°C (-4°F) or above 45°C (113°F). For more, see the "Legal information" section of this guide, or visit www.motorola.com/device-legal.

Driving precautions. Responsible and safe driving is your primary responsibility when driving a vehicle. Allways obey local laws and regulations. For more, see the "Legal information" section of this guide to find the complete legal information, or visit www.motrool.com/device-legal

Seizures, blackouts, eyestrain & discomfort. This device may display flashing images or make loud sounds. For more, see the "Legal information" section of this guide to find the complete lega information, or visit www.motorola.com/device-legal.

Medical devices. This device may interfere with pacemakers and other medical devices. For more, see the "Legal information" section of this guide to find the complete legal information, or visit www.motorola.com/device-legal.

Class 1 Laser. This device is classified as a Class 1 Laser product, which is safe in normal use per IEC60825-12007 and IEC60825-12014. This device complies with 21 CFR 1040.10 and 1040.11, except for deviations pursuant to Laser Notice 50, dated June 24, 2007. Do not attempt to modify or disassemble.

Extreme heat or cold. Don't use your phone in temperatures below -20°C (-4°F) or above 45°C (113°F). Don't store/transport your

phone in temperatures below -20°C (-4°E) or above 60°C (140°E).

**Operational warnings.** Obey all local restrictions when using mobile devices in public areas, such as hospitals, airplanes, or schools

Potentially explosive areas: Potentially explosive areas are
often, but not always, posted and can include blasting areas,
fueling stations, fueling areas (such as below decks on boats),
fuel or chemical transfer or storage facilities, or areas where the
air contains chemicals or particles, such as grain dust, or metal
powders.

Turn off your phone before entering such an area, and do not charge batteries. In such areas, sparks can occur and cause an explosion or fire.

 Symbol key: Your charger, phone, battery (if user-removable), phone display, user's guide, or packaging may contain symbols, defined as follows:

$\triangle$	Important safety information follows.
	The package and paper products that came with your phone can be recycled.
	Don't dispose of your battery or phone with your household waste. See "Disposal & recycling" for more information.
(4)	Don't dispose of your battery or phone in a fire.
	For indoor use only.
	Listening at high volume to music or voice through a headset or headphone may damage your hearing.

Warning about high volume usage. To prevent possible hearing damage, do not listen at high volume levels for long periods. When your headset volume reaches the high volume threshold, a warning shows. Tap **OK** to dismiss it, or wait one to five seconds, then press the Volume Up button to dismiss the adjust and enable the volume to continue to be adjusted.

Disposal & recycling. For help recycling products and

#### packaging responsibly, go to www.motorola.com/recycling.

Usage. This phone supports apps and services that could use a lot of data, so make sure your data plan meets your needs. Contact your service provider for details. Certain apps and features may not be available in all countries.

Warranty. This product is covered by Motorola's limited warranty. To review the warranty on your phone, swipe up and tap **Settings** > **Q**, then type **Legal information**, or visit <a href="https://www.motorola.com/device-legal">www.motorola.com/device-legal</a>. You may also obtain a copy of the

www.motorola.com/device-legal. You may also obtain a copy of the warranty by contacting Motorola at: Motorola Mobility LLC. Attention Customer Service—Warranty Request, 222 West Merchandise Mart Plaza, Suite 1800, Chicago, IL 60654.

Arbitration & opt-out. Except where prohibited by law, any controversy or claim arising out of or relating to any Motorola product will be resolved by binding arbitration, instead of in court, unless you opt-out. To opt-out, send a written rejection notice within 30 days of purchase that includes your name, address, phone number, phone, and phone serial number, and tells Motorola that you are rejecting this Arbitration provision to. Motorola Mobility LLC, 222 West Merchandise Mart Plaza, Suite 1800, Attn: Arbitration Provision Opt-Out, Chicago, IL 60654 or arbitratiomatorola.com. To locate your phone's serial (IMEI) number, from the home screen swipe up and tap Settings > Q, then type Legal information, or visit www.motorola.com/device-legal.

Legal disclaimers. Features, services and applications are network dependent and may not be available in all areas; additional terms/ charges may apply. Product specifications and other information contained in this guide are believed to be accurate at the time of printing. Motorola reserves the right to correct or change any information without notice.

European conformance (CE). The following information is applicable to phones that carry a CE mark. Contact point: Regulatory. Compliance, Motorola Mobility UK Ltd., Redwood, Crockford Lane, Chineham Business Park, Basingstoke, RG24 8WQ, UK.

Hereby, Motorola Mobility LLC declares that the radio equipment with this declaration and bearing the CE mark is in compliance with Directive 2014/53/EU.

The full DoC can be found at www.motorola.com/red.

**Restrictions of use.** This phone should only be used indoor within the EU/EEA/Switzerland/Turkey/UK when operating in the 5150 to 5350 MHz (Wi-Fi) frequency band.

**FCC and IC compliance.** This phone complies with part 15 of the FCC rules. Operation is subject to the following two conditions: (1) this phone may not cause harmful interference, and (2) this phone

must accept any interference received, including interference that might cause undesired operation. This phone complies with Industry Canada license-exempt RSS standard(s). Operation is subject to the following two conditions: (1) this phone may not cause interference, and (2) this phone must accept any interference received, including interference that might cause undesired noneration.

Hearing Aid Compatibility (HAC). Go to <u>www.motorola.com/hacphones</u> or see 'Hearing aids' in the user quide to learn more



**Service & Repairs.** If you have questions or need assistance, we're here to help. Go to <a href="www.motorola.com/support">www.motorola.com/support</a>, where you can select from a number of customer care options.

Copyright & Trademarks. MOTOROLA, the stylized M logo, MOTO, and the MOTO family of marks are trademarks or registered trademarks of Motorola Trademark Holdings, LLC. All other product or service names are the property of their respective owners. © 2020 Motorola Mobility LLC. All rights reserved.

Motorola Mobility LLC

222 W. Merchandise Mart Plaza Chicago, II. 60654


www.motorola.com

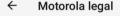
#### Model: XT2087-1

**SAR** To view the SAR and/or PD values for your phone, visit www.motorola.com/sar.

This product meets the applicable national or international RF exposure guidance (SAR guideline) when used normally against your head or, when worn or carried, at a distance of 5 mm from the body. To meet RF exposure guidelines during body-worn operation, the device should be positioned at least this distance away from the body. The SAR guideline includes a considerable safety margin designed to assure the safety of all persons, regardless of age and health.

To view additional information, visit www.motorola.com/rfhealth





•

Motorola legal



### FCC notice

The following statement applies to all products that bear the FCC logo and/or FCC ID on the product label.

This equipment has been tested and found to comply with the limits for a Class B digital device, pursuant to part 15 of the FCC Rules. See 47 CFR Sec. 15.105(b). These limits are designed to provide reasonable protection against harmful interference in a residential installation. This equipment generates, uses and can radiate radio frequency energy and, if not installed and used in accordance with the instructions, may cause harmful interference to radio communications. However, there is no quarantee that interference will not occur in a particular installation. If this equipment does cause harmful interference to radio or television reception, which can be determined by turning the equipment off and on, the user is encouraged to try to correct the interference by

DONE











Motorola legal

one or more of the following measures:

- · Reorient or relocate the receiving antenna.
- Increase the separation between the equipment and the receiver.
- Connect the equipment to an outlet on a circuit different from that to which the receiver is connected.
- Consult the dealer or an experienced radio/TV technician for help.

This device complies with part 15 of the FCC Rules. Operation is subject to the following two conditions: (1) This device may not cause harmful interference, and (2) this device must accept any interference received, including interference that may cause undesired operation. See 47 CFR Sec. 15.19(a)(3).

Any changes or modifications to this device by the user could void the user's authority to operate the equipment. See 47 CFR Sec. 15.21.

DONE

DONE

## ← Iviotorola legal

**≡** < >

## Motorola legal

Your mobile device contains a transmitter and receiver of RF energy. It is designed to comply with regulatory requirements concerning human RF exposure.

For optimal device performance, and to stay within the RF exposure guidelines:

- Hold your mobile device normally at your ear when talking on it.
  - When using the mobile device next to your body (other than in your hand or against your head), maintain a distance of 5 mm from your body to be consistent with how the mobile device is tested for compliance with RF exposure requirements.
- If you use your mobile device with a case or holder, make sure it maintains the required separation distance and has no metallic parts.

parts	s.	ao no metamo
	DONE	
◁	0	
	7	




# Hearing aid compatibility (US, Canada)



In the US, specific hearing aid compatibility (HAC) performance ratings can help clarify how certain wireless phones and hearing aids may perform together. HAC compliant wireless phones are capable of working with hearing aids that have a minimal immunity rating of at least 2. The immunity rating indicates how susceptible a hearing aid is to picking up interference from a digital wireless phone. It can rate the performance of the hearing aid for either microphone and/or telecoil coupling. Some hearing aids are more immune than others to this interference noise, and phones also vary in the amount of interference they generate. The US performance rating system for

also vary in the	nterference noise, amount of interf US performance r	erence they
	DONE	
۵	0	









HAC compliant wireless phones is as follows:

The "M" (microphone) indicates that the product has been tested and rated for acoustic coupling. The "T" (telecoil) represents that the product has been tested and rated for inductive coupling. The higher the "M" or "T" rating, the less likely the hearing aid user will experience interference when the hearing aid is set to the respective microphone or telecoil mode. The highest values to date are 3 and 4 (e.g., "M4" or "M3/T3"). To determine if a product is rated for HAC, please look for the HAC rating or logo on the phone's packaging. For a list of current HAC models, visit www.motorola.com/hacphones the coupling of the plane of the

Results will vary depending on the user's hearing aid and hearing loss. If your hearing aid happens to be vulnerable to interference, you may not be able to use a rated phone successfully. Trying out the phone with your hearing device is the best way to evaluate it for your personal needs. To couple the device to

DONE



Motorola legal





### Motorola legal

your personal needs. To couple the device to your telecoil equipped hearing aid, switch your hearing aid to the "T" or telecoil setting. Then, enable the Hearing Aid mode feature on your

Motorola phone at APPS > Phone > > Settings

> Calls > Accessibility

Motorola Mobility hearing aid compatible phones have been tested and rated for use with hearing aids for some of the wireless technologies that it uses. However, there may be some newer wireless technologies used in this phone that have not been tested yet for use with hearing aids. It is important to try the different features of this phone thoroughly and in different locations, using your hearing aid or cochlear implant, to determine if you hear any interfering noise. Contact your service provider or Motorola for information on hearing aid compatibility. If you have questions about return or exchange policies, contact your service provider or phone retailer.

DOME
------





