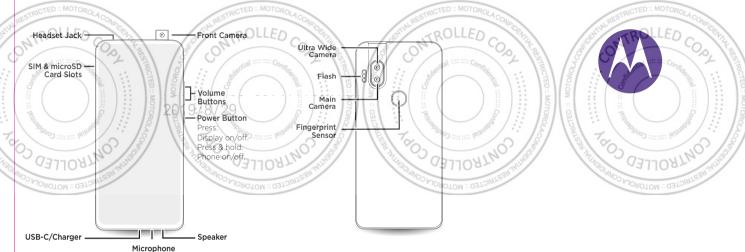




At a glance

Let's get started. We'll guide you through startup and tell you where to find more information about your phone and its great features.

Caution: Before using your phone, please read the safety, regulatory, and legal information provided with your product.



motorola.com

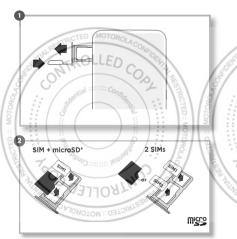


Put in the cards & power on

Depending on the model your phone might support using two SIM cards.

Caution: Make sure you use the correct size SIM card and don't cut the SIM card





Note: Note: You phone support charging cables up to 45W (sold separately). For more, see "Battery safety" in this guide.

Press and hold the Power button, then follow the prompts to get started.

Help & more

Get answers undates and info-

- Help is here: From the home screen, swine up and tap Settings > Help to learn how to use your phone and get support
- Get more: Get software user quides and more at www.motorola.com/
- Get apps: Tap Play Store to browse and download apps.
- Legal information: This quide provides important legal safety and regulatory information that you should read before using your product For the complete legal information, from the home screen swipe up and tap Settings > About phone > Legal information, or visit www.motorola com/device-legal

Battery safety. To prevent possible burning and injury, the battery in your

phone should only be removed by a Motorola-approved service center or imilar skilled personnel For the fastest charging experience, charge your phone using a 45W, AC charger with 5A C2C cable that complies with PD 3 OPPS

If your phone becomes unresponsive, press and hold the Power button untithe screen goes dark and your phone restarts. Charge your phone using the screen goal had no year plant a compatible Motorola charger. Don't charge your phone in temperatures below 0°C (32°F) or above 45°C (113°F). For more, swipe up from the home screen and tap Settings > About phone > Legal information or visit www motorola.com/device-lega

Warning about high volume usage. To prevent possible hearing damage, do not listen at high volume levels for long periods. **Disposal & recycling.** Please recycle products and packaging responsibly. To find out more, go to: www.motorola.com/fecvcling

Legal disclaimers. Features, services and applications are network dependent and may not be available in all areas; additional terms, charges may apply Features, functionality, and other product specifications, as well as the information contained in this guide, are based upon the latest available information and believed to be accurate at the time of printing. Motorola reserves the right to correct or change, any information without

Arbitration. Your purchase is governed by a binding arbitration clause. For more information and how to opt-out, see the legal guide that came with your phone.

Specific Absorption Rate (ICNIRP), YOUR PHONE MEETS INTERNATIONA under the ICNIRP guidelines for your phone model are listed below

Head SAR	X.xx W/kg
Body-worn SAR	X.xx W/kg

Copyright & trademarks, MOTOROLA, the stylized M logo, MOTO, and the MOTO family of marks are trademarks or registered trademarks of Motorola Trademark Holdings, LLC, Google, Android, Google Play and other related marks and logos are trademarks of Google LLC, microSD Logo is a trademark of SD-3C, LLC, All other product or service names are the property of their respective owners.

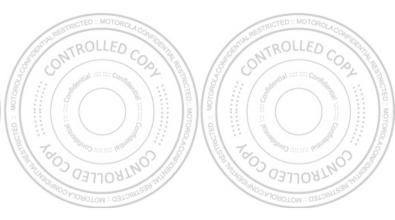
© 2019 Motorola Mobility LLC All rights reserved Product ID: moto XXXX (Model XT2027-1

Manual Number: XXXXXXXXXXXX

To view the SAR values for your phone visit https://motorola.com/sar This product meets the applicable national or international RF SAR

exposure quidance (SAR quideline) when used normally against vour head or when worn or carried at a distance of 5 mm from the body. The SAR quideline includes a considerable safety margin.

designed to assure the safety of all persons, regardless of age and health To view additional SAR information on your phone, swine up from the home screen and tan Settings > About phone > Legal information > RF information. To view the information on the web, visit www.motorola.com/ rfhoalth



^{*} MicroSD card is optional, sold separately.