# DYNAMIC FREQUENCY SELECTION DFS Test Report

APPLICANT : Motorola Mobility LLC EQUIPMENT : Mobile Cellular Phone

BRAND NAME : Motorola

MODEL NAME : XT2421-2

FCC ID : IHDT56AR1

STANDARD : FCC Part 15 Subpart E

**CLASSIFICATION**: (NII) Unlicensed National Information Infrastructure

TEST DATE(S) : Sep. 26, 2023

We, Sporton International Inc. (Kunshan), would like to declare that the tested sample has been evaluated in accordance with the procedures and shown to be compliant with the applicable technical standards.

The test results in this report apply exclusively to the tested model / sample. Without written approval of Sporton International Inc. (Kunshan), the test report shall not be reproduced except in full.

JasonJia

Approved by: Jason Jia



# Sporton International Inc. (Kunshan)

No. 1098, Pengxi North Road, Kunshan Economic Development Zone Jiangsu Province 215300 People's Republic of China

Sporton International Inc. (Kunshan)

TEL: +86-512-57900158 FCC ID: IHDT56AR1 Page Number : 1 of 22 Report Issued Date : Nov. 24, 2023

Report No.: FZ381717

Report Version : Rev. 01

# **TABLE OF CONTENTS**

RE	VISIO	N HISTORY	3	
SU	MMAR	Y OF DYNAMIC FREQUENCY SELECTION TEST	4	
1	GENE	RAL DESCRIPTION	5	
	1.1. 1.2. 1.3. 1.4. 1.5. 1.6. 1.7. 1.8. 1.9.	Applicant  Manufacturer  Feature of Equipment Under Test  Product Specification of Equipment Under Test.  Modification of EUT  Testing Site  Applied Standards  Support Unit used in test configuration and system  Specification of Accessory.	5 5 6 6	
2	REQUIREMENTS AND PARAMETERS FOR DFS TEST			
	<ul><li>2.1.</li><li>2.2.</li><li>2.3.</li><li>2.4.</li><li>2.5.</li></ul>	Summary of Dynamic Frequency Selection Test	10 10	
3	CALII	BRATION SETUP AND DFS TEST RESULTS	12	
	3.1. 3.2.	Calibration of Radar Waveform		
4	LIST	OF MEASURING EQUIPMENT	21	
5	MEAS	SUREMENT UNCERTAINTY	22	
ΑP	PEND	X A. SETUP PHOTOGRAPHS		

TEL: +86-512-57900158 FCC ID: IHDT56AR1 Page Number : 2 of 22 Report Issued Date : Nov. 24, 2023

**Report No. : FZ381717** 

Report Version : Rev. 01

# **REVISION HISTORY**

**Report No. : FZ381717** 

REPORT NO.	VERSION	DESCRIPTION	ISSUED DATE
FZ381717	Rev. 01	Initial issue of report	Nov. 24, 2023

Sporton International Inc. (Kunshan)Page Number: 3 of 22TEL: +86-512-57900158Report Issued Date: Nov. 24, 2023FCC ID: IHDT56AR1Report Version: Rev. 01

# SUMMARY OF DYNAMIC FREQUENCY SELECTION TEST

**Report No. : FZ381717** 

UNII	Bandwidth and Channel	Description	Measured	Limit	Result
UNII Band 2-A		Channel Move Time	634.821ms	< 10 ms	Pass
5250-5350MHz & UNII Band 2-C	20MHz (CH100) 5500MHz	Channel Closing Transmission time	200ms + 4ms (aggregate)	< 200 ms + aggregate of 60 ms over remaining 10 s period	Pass
5470-5725MHz		Non-Occupancy Period and Client Beacon Test	No transmission or Beacons occurred	≥ 30 minutes	Pass

Note: Since the product is client without radar detection function, only Channel Move Time, Channel Closing Transmission Time and Non-Occupancy Period Test are required to be performed.

#### Disclaimer:

The product specifications of the EUT presented in the test report that may affect the test assessments are declared by the manufacturer who shall take full responsibility for the authenticity.

Sporton International Inc. (Kunshan)Page Number: 4 of 22TEL: +86-512-57900158Report Issued Date: Nov. 24, 2023FCC ID: IHDT56AR1Report Version: Rev. 01

# 1 General Description

# 1.1. Applicant

**Motorola Mobility LLC** 

222 W, Merchandise Mart Plaza, Chicago IL 60654 USA

#### 1.2. Manufacturer

**Motorola Mobility LLC** 

222 W, Merchandise Mart Plaza, Chicago IL 60654 USA

# 1.3. Feature of Equipment Under Test

Product Feature				
Equipment	Mobile Cellular Phone			
Brand Name	Motorola			
Model Name	XT2421-2			
FCC ID	IHDT56AR1			
EUT supports Radios application	GSM/WCDMA/LTE WLAN 2.4G 802.11b/g/n HT20 WLAN 5G 802.11a/n HT20/ac VHT20 Bluetooth BR/EDR/LE FM, GNSS			
IMEI Code	350173910002279/350173910002287			
HW Version	DVT2			
SW Version	ULA34.53			
EUT Stage	Identical Prototype			

**Report No. : FZ381717** 

**Remark:** The above EUT's information was declared by manufacturer. Please refer to the specifications or user's manual for more detailed description.

# 1.4. Product Specification of Equipment Under Test

Product Specification subjective to this standard				
DFS Function Client without radar detection function				
Tx/Rx Channel Frequency Range	5260 MHz ~ 5320 MHz			
TANKA Challilet I requelicy Kalige	5500 MHz ~ 5700 MHz			
	802.11a			
EUT support WLAN function	802.11n HT20			
	802.11ac VHT20			
Type of Modulation	802.11a/n: OFDM (BPSK / QPSK / 16QAM / 64QAM)			
Type of Modulation	802.11ac : OFDM (BPSK / QPSK / 16QAM / 64QAM)			

Sporton International Inc. (Kunshan)Page Number: 5 of 22TEL: +86-512-57900158Report Issued Date: Nov. 24, 2023FCC ID: IHDT56AR1Report Version: Rev. 01

#### 1.5. Modification of EUT

No modifications are made to the EUT during all test items.

# 1.6. Testing Site

Sporton International Inc. (Kunshan) is accredited to ISO/IEC 17025:2017 by American Association for Laboratory Accreditation with Certificate Number 5145.02.

Report No.: FZ381717

Test Firm	Sporton International Inc. (Kunshan)			
	No. 1098, Pengxi North Road, Kunshan Economic Development Zone			
Test Site Location	Jiangsu Province 215300 People's Republic of China			
	TEL: +86-512-57900158			
	Sporton Site No.	FCC Designation No.	FCC Test Firm	
Test Site No.	Sporton Site No.	rec besignation No.	Registration No.	
	DFS01-KS	CN1257	314309	

## 1.7. Applied Standards

According to the specifications of the manufacturer, the EUT must comply with the requirements of the following standards:

- FCC Part 15 Subpart E
- FCC KDB 905462 D02 UNII DFS Compliance Procedures New Rules v02
- FCC KDB 905462 D03 UNII Clients Without Radar Detection New Rules v01r02

**Remark:** All test items were verified and recorded according to the standards and without any deviation during the test.

# 1.8. Support Unit used in test configuration and system

Item	Equipment	Trade Name	Model Name	FCC ID	HW / FW Version	Power Cord
1.	WLAN AP	ASUS	RT-AX88U	MSQ-RTAXHP00	FW: 3.0.0.4.384_4730-g8g74d3c	Unshielded, 1.8 m
2.	Notebook	Lenovo			N/A	AC I/P: Unshielded, 1.2 m DC O/P: Shielded, 1.8 m

Sporton International Inc. (Kunshan)Page Number: 6 of 22TEL: +86-512-57900158Report Issued Date: Nov. 24, 2023FCC ID: IHDT56AR1Report Version: Rev. 01

# 1.9. Specification of Accessory

Specification of Accessory				
AC Adapter 1(US)	Brand Name	Motorola (Salcomp)	Model Name	MC-101
AC Adapter 1(EU)	Brand Name	Motorola (Salcomp)	Model Name	MC-102
AC Adapter 1(UK)	Brand Name	Motorola (Salcomp)	Model Name	MC-103
AC Adapter 1(AU)	Brand Name	Motorola (Salcomp)	Model Name	MC-105
AC Adapter 1(CHILE)	Brand Name	Motorola (Salcomp)	Model Name	MC-109
AC Adapter 2(US)	Brand Name	Motorola (chenyang)	Model Name	MC-101
AC Adapter 2(EU)	Brand Name	Motorola (chenyang)	Model Name	MC-102
AC Adapter 2(UK)	Brand Name	Motorola (chenyang)	Model Name	MC-103
AC Adapter 2(AU)	Brand Name	Motorola (chenyang)	Model Name	MC-105
AC Adapter 3(US)	Brand Name	Motorola (aohai)	Model Name	MC-101
AC Adapter 3(EU)	Brand Name	Motorola (aohai)	Model Name	MC-102
AC Adapter 3(UK)	Brand Name	Motorola (aohai)	Model Name	MC-103
AC Adapter 3(AU)	Brand Name	Motorola (aohai)	Model Name	MC-105
Battery 1	Brand Name	Motorola (ATL)	Model Name	QF50
Battery 2	Brand Name	Motorola (Sunwoda)	Model Name	QF50
Battery 3	Brand Name	Motorola (SCUD)	Model Name	QF50
Earphone 1	Brand Name	Motorola (New leader)	Model Name	NLD-EM313A-20SF
Earphone 2	Brand Name	Motorola (JWELL)	Model Name	JWEP1205-L20H
USB Cable 1	Brand Name	Motorola (JWELL)	Model Name	JWUB1631-L20H
USB Cable 2	Brand Name	Motorola (Saibao)	Model Name	SLQ-A238A

**Report No. : FZ381717** 

Sporton International Inc. (Kunshan)Page Number: 7 of 22TEL: +86-512-57900158Report Issued Date: Nov. 24, 2023FCC ID: IHDT56AR1Report Version: Rev. 01

# 2 Requirements and Parameters for DFS Test

# 2.1. Summary of Dynamic Frequency Selection Test

Bandwidth and Channel	Test Items	Limit
	20MHz(CH100)5500MHz	
	Channel Move Time	< 10 sec
20MHz (CH100) 5500MHz	Channel Closing Transmission time	< 200 ms + aggregate of 60 ms over remaining 10 s period
	Non-Occupancy Period and Client Beacon Test	≥ 30 minutes

**Report No.: FZ381717** 

Note: Since the product is client without radar detection function, only Channel Move Time, Channel Closing Transmission Time and Non-Occupancy Period Test are required to be performed.

 Sporton International Inc. (Kunshan)
 Page Number
 : 8 of 22

 TEL: +86-512-57900158
 Report Issued Date
 : Nov. 24, 2023

 FCC ID: IHDT56AR1
 Report Version
 : Rev. 01

## 2.2. Applicability of DFS Requirements

EUT is client and operates as client without radar detection function.

Table 1: Applicability of DFS Requirements Prior to Use of a Channel

**Report No. : FZ381717** 

	Operational Mode			
Requirement	Master	Client Without Radar Detection	Client With Radar Detection	
Non-Occupancy Period	Yes	Not required	Yes	
DFS Detection Threshold	Yes	Not required	Yes	
Channel Availability Check Time	Yes	Not required	Not required	
U-NII Detection Bandwidth	Yes	Not required	Yes	

Table 2: Applicability of DFS requirements during normal operation

	Operational Mode			
Requirement	Master	Client Without Radar Detection	Client With Radar Detection	
DFS Detection Threshold	Yes	Not required	Yes	
<b>Channel Closing Transmission Time</b>	Yes	Yes	Yes	
Channel Move Time	Yes	Yes	Yes	
U-NII Detection Bandwidth	Yes	Not required	Yes	
Client Beacon Test	N/A	Yes	Yes	

	Operational Mode			
Additional requirements for devices with multiple bandwidth modes	Master or Client With Radar Detection	Client Without Radar Detection		
U-NII Detection Bandwidth and Statistical Performance Check	All BW modes must be tested	Not required		
Channel Move Time and Channel Closing Transmission Time	Test using widest BW mode available	Test using the widest BW mode available for the link		
All other tests	Any single BW mode	Not required		

#### Note

Frequencies selected for statistical performance check (Section 7.8.4) should include several frequencies within the radar detection bandwidth and frequencies near the edge of the radar detection bandwidth. For 802.11 devices it is suggested to select frequencies in each of the bonded 20 MHz channels and the channel center frequency.

Sporton International Inc. (Kunshan)Page Number: 9 of 22TEL: +86-512-57900158Report Issued Date: Nov. 24, 2023FCC ID: IHDT56AR1Report Version: Rev. 01

# 2.3. Interference Threshold values, Master or Client incorporating In-Service Monitoring

Maximum Transmit Power	Value (see notes 1 and 2)
≥ 200 milliwatt	-64 dBm
< 200 milliwatt	-62 dBm

Report No.: FZ381717

Note 1: This is the level at the input of the receiver assuming a 0 dBi receive antenna.

**Note 2:** Throughout these test procedures an additional 1 dB has been added to the amplitude of the test transmission waveforms to account for variations in measurement equipment. This will ensure that the test signal is at or above the detection threshold level to trigger a DFS response.

# 2.4. DFS Response requirement values

Parameter	Value
Non-occupancy period	Minimum 30 minutes
Channel Availability Check Time	60 seconds
Channel Move Time	10 seconds See Note 1.
Channel Closing Transmission Time	200 milliseconds + an aggregate of 60 milliseconds over
	remaining 10 second period. See Notes 1 and 2.
U-NII Detection Bandwidth	Minimum 100% of the 99% power bandwidth
	See Note 3.

**Note 1:** The instant that the *Channel Move Time* and the *Channel Closing Transmission Time* begins is as follows:

- For the Short pulse radar Test Signals this instant is the end of the *Burst*.
- For the Frequency Hopping radar Test Signal, this instant is the end of the last radar *Burst* generated.
- For the Long Pulse radar Test Signal this instant is the end of the 12 second period defining the radar transmission.

**Note 2:** The *Channel Closing Transmission Time* is comprised of 200 milliseconds starting at the beginning of the *Channel Move Time* plus any additional intermittent control signals required to facilitate *Channel* changes (an aggregate of 60 milliseconds) during the remainder of the 10 second period. The aggregate duration of control signals will not count quiet periods in between transmissions.

**Note 3:** During the *U-NII Detection Bandwidth* detection test, radar type 0 is used and for each frequency step the minimum percentage of detection is 90%. Measurements are performed with no data traffic.

 Sporton International Inc. (Kunshan)
 Page Number
 : 10 of 22

 TEL: +86-512-57900158
 Report Issued Date
 : Nov. 24, 2023

 FCC ID: IHDT56AR1
 Report Version
 : Rev. 01

#### 2.5. Short Pulse Radar Test Waveforms

As the EUT is a Client Device with no Radar Detection, only one type radar pulse is required for the testing. Radar Pulse type 0 was used in the evaluation of the Client device for the purpose of measuring the Channel Move Time and the Channel Closing Transmission Time.

Radar Type	Pulse Width (µsec)	PRI (µsec)	Number of Pulses	Minimum Percentage of Successful Detection	Minimum Trials
0	1	1428	18	60%	30
1	1	Test A Test B	Roundup $ \begin{bmatrix} \left(\frac{1}{360}\right). \\ \left(\frac{19 \cdot 10^6}{PRI_{\mu see}}\right) \end{bmatrix} $	60%	30
2	1-5	150-230	23-29	60%	30
3	6-10	200-500	16-18	60%	30
4	11-20	200-500	12-16	60%	30
Aggrega	Aggregate (Radar Types 1-4)			80%	120

Test A: 15 unique PRI values randomly selected from the list of 23 PRI values in Table 5a
Test B: 15 unique PRI values randomly selected within the range of 518-3066 µsec, with a minimum increment of 1 µsec, excluding PRI values selected in Test A

A minimum of 30 unique waveforms are required for each of the short pulse radar types 2 through 4. For short pulse radar type 1, the same waveform is used a minimum of 30 times. If more than 30 waveforms are used for short pulse radar types 2 through 4, then each additional waveform must also be unique and not repeated from the previous waveforms.

If more than 30 waveforms are used for Short Pulse Radar Type 1, then each additional waveform is generated with Test B and must also be unique and not repeated from the previous waveforms in Tests A or B.

The aggregate is the average of the percentage of successful detections of short pulse radar types 1-4.

**Sporton International Inc. (Kunshan)** TEL: +86-512-57900158

FCC ID: IHDT56AR1

Page Number : 11 of 22
Report Issued Date : Nov. 24, 2023
Report Version : Rev. 01

Report No.: FZ381717

# 3 Calibration Setup and DFS Test Results

## 3.1. Calibration of Radar Waveform

#### 3.1.1 Radar Waveform Calibration Procedure

The Interference Radar Detection Threshold Level that had been taken into account the output power range and antenna gain. The following equipment setup was used to calibrate the radiated Radar Waveform. A vector signal generator was utilized to establish the test signal level for radar type 0. During this process there were no transmissions by either the Master or Client Device. The spectrum analyzer was switched to the zero span (Time Domain) at the frequency of the Radar Waveform generator. Peak detection was used. The spectrum analyzer resolution bandwidth (RBW) and video bandwidth (VBW) were set to 3 MHz to measure the type 0 radar waveform. The spectrum analyzer had offset to compensate and RF cable loss.

**Report No. : FZ381717** 

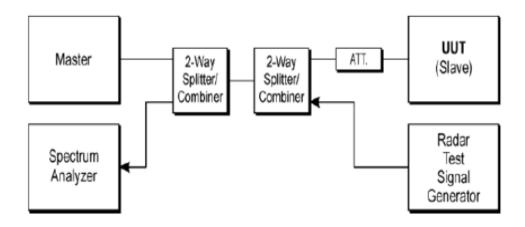
 Sporton International Inc. (Kunshan)
 Page Number
 : 12 of 22

 TEL: +86-512-57900158
 Report Issued Date
 : Nov. 24, 2023

 FCC ID: IHDT56AR1
 Report Version
 : Rev. 01

## 3.1.2 Test Setup

#### **Conducted Test Setup**



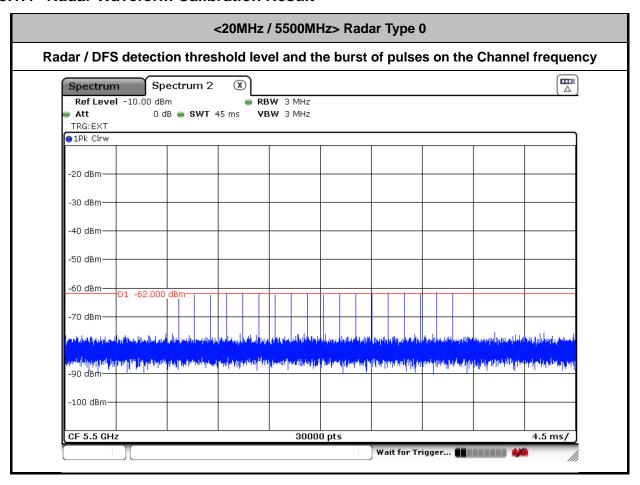
#### 3.1.3 Calibration Deviation

There is no deviation with the original standard.

TEL: +86-512-57900158 FCC ID: IHDT56AR1 Page Number : 13 of 22
Report Issued Date : Nov. 24, 2023
Report Version : Rev. 01

**Report No. : FZ381717** 

#### 3.1.4 Radar Waveform Calibration Result



**Report No. : FZ381717** 

Report Issued Date: Nov. 24, 2023 FCC ID: IHDT56AR1 Report Version

Page Number

: 14 of 22

: Rev. 01

# 3.2. In-Service Monitoring: Channel Move Time, Channel Closing Transmission Time and Non-Occupancy Period

Report No.: FZ381717

#### 3.2.1 Limit of In-Service Monitoring

The EUT has In-Service Monitoring function to continuously monitor the radar signals, If radar is detected, it must leave the channel (Shutdown). The Channel Move Time to cease all transmissions on the current Channel upon detection of a Radar Waveform above the DFS Detection Threshold within 10 sec. The total duration of *Channel Closing Transmission Time* is comprised of 200 milliseconds starting at the beginning of the *Channel Move Time* plus any additional intermittent control signals required to facilitate *Channel* changes (an aggregate of 60 milliseconds) during the remainder of the 10 second period. The aggregate duration of control signals will not count quiet periods in between transmissions.

Non-Occupancy Period time is 30 minute during which a Channel will not be utilized after a Radar Waveform is detected on that Channel. The non-associated Client Beacon Test is during the 30 minutes observation time. The EUT should not make any transmissions in the DFS band after EUT power up.

 Sporton International Inc. (Kunshan)
 Page Number
 : 15 of 22

 TEL: +86-512-57900158
 Report Issued Date
 : Nov. 24, 2023

 FCC ID: IHDT56AR1
 Report Version
 : Rev. 01

#### 3.2.2 Test Procedures

1. The radar pulse generator is setup to provide a pulse at frequency that the Master and Client are operating. A type 0 radar pulse with a 1us pulse width and a 1428 us PRI is used for the testing.

Report No.: FZ381717

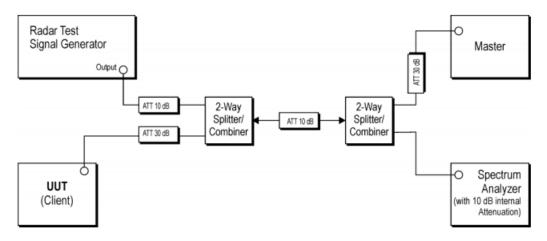
- 2. The vector signal generator is adjusted to provide the radar burst (18 pulses) at a level of approximately -62dBm at the antenna of the Master device.
- 3. A trigger is provided from the pulse generator to the DFS monitoring system in order to capture the traffic and the occurrence of the radar pulse.
- 4. A U-NII device operating as a Client Device will associate with the Master at Channel. The MPEG file "TestFile.mpg" specified by the FCC is streamed from the "file computer" through the Master to the Client Device and played in full motion video using Media Player Classic Ver. 6.4.8.6 in order to properly load the network for the entire period of the test.
- 5. When a radar Burst with a level equal to the DFS Detection Threshold + 1dB is generated on the Operating Channel of the U-NII device. At time T0 the Radar Waveform generator sends a Burst of pulse of the radar waveform at Detection Threshold + 1dB.
- 6. Observe the transmissions of the EUT at the end of the radar Burst on the Operating Channel. Measure and record the transmissions from the EUT during the observation time (Channel Move Time). One 12 seconds plot is reported for the Short Pulse Radar Types 0. The plot for the Short Pulse Radar Types start at the end of the radar burst. The Channel Move Time will be calculated based on the zoom in 600ms plot of the Short Pulse Radar Type.
- 7. Measurement of the aggregate duration of the Channel Closing Transmission Time method. With the spectrum analyzer set to zero span tuned to the center frequency of the EUT operating channel at the radar simulated frequency, peak detection, and max hold, the dwell time per bin is given by: Dwell (0.4ms)= S (12000ms) / B (30000); where Dwell is the dwell time per spectrum analyzer sampling bin, S is the sweep time and B is the number of spectrum analyzer sampling bins. An upper bound of the aggregate duration of the intermittent control signals of Channel Closing Transmission Time is calculated by: C (ms)= N X Dwell (0.4 ms); where C is the Closing Time, N is the number of spectrum analyzer sampling bins (intermittent control signals) showing a U-NII transmission and Dwell is the dwell time per bin.
- 8. Measure the EUT for more than 30 minutes following the channel move time to verify that no transmissions or beacons occur on this Channel.

Sporton International Inc. (Kunshan)Page Number: 16 of 22TEL: +86-512-57900158Report Issued Date: Nov. 24, 2023FCC ID: IHDT56AR1Report Version: Rev. 01

### 3.2.3 Test Setup

UUT is a Client without Radar detection and Radar Test Waveforms are injected into the Master.

#### **Conducted Test Setup**



#### 3.2.4 Test Deviation

There is no deviation with the original standard.

Sporton International Inc. (Kunshan)

TEL: +86-512-57900158 FCC ID: IHDT56AR1 Page Number : 17 of 22
Report Issued Date : Nov. 24, 2023

**Report No.: FZ381717** 

Report Version : Rev. 01

# 3.2.5 Result of Channel Move Time, Channel Closing Transmission Time and Non-Occupancy Period for Client Beacon Test

Test Mode :	Client without radar detection	Temperature :	22.1℃
Test Engineer :	oise	Relative Humidity :	50%

**Report No. : FZ381717** 

BW / Channel	Test Item	Test Result	Limit	Pass/Fail
20141-7	Channel Move Time	634.821 ms	< 10s	Pass
20MHz /	Channel Closing Transmission Time	200ms + 4 ms	< 260ms	Pass
5500MHz	Non-Occupancy Period	≥ 30 min	≥ 30 min	Pass


**Note:** The Channel Closing Transmission Time is comprised of 200 milliseconds starting at the beginning of the Channel Move Time plus any additional intermittent control signals required to facilitate a Channel move (an aggregate of 60 milliseconds) during the remainder of the 10 seconds period. The aggregate duration of control signals will not count quiet periods in between transmissions.

 Sporton International Inc. (Kunshan)
 Page Number
 : 18 of 22

 TEL: +86-512-57900158
 Report Issued Date
 : Nov. 24, 2023

 FCC ID: IHDT56AR1
 Report Version
 : Rev. 01

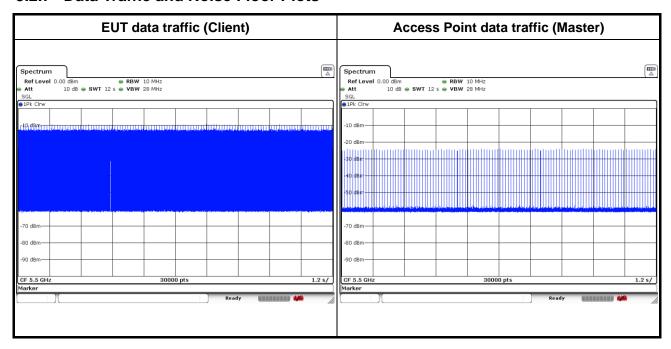
# 3.2.6 Channel Move Time, Channel Closing Transmission Time and Non-Occupancy Period for Client Beacon Test Plots

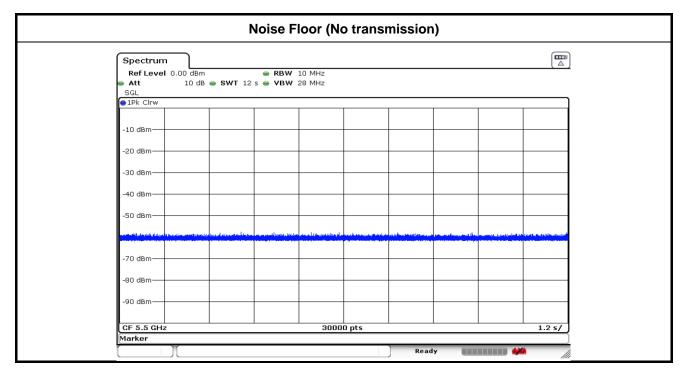


TEL: +86-512-57900158 FCC ID: IHDT56AR1 Page Number : 19 of 22
Report Issued Date : Nov. 24, 2023
Report Version : Rev. 01

**Report No. : FZ381717** 

#### 3.2.7 Data Traffic and Noise Floor Plots





TEL: +86-512-57900158 FCC ID: IHDT56AR1 Page Number : 20 of 22
Report Issued Date : Nov. 24, 2023
Report Version : Rev. 01

**Report No. : FZ381717** 

# 4 List of Measuring Equipment

Instrument	Manufacturer	Model No.	Serial No.	Characteristics	Calibration Date	Test Date	Due Date	Remark	
Spectrum	D&S	R&S FSV7	101632	10Hz~7GHz	Jan. 05, 2023	Sep.26,2023	Jan. 04, 2024	DFS	
Analyzer	Ras		101032	10112~7 G112				(DFS01-KS)	
Signal	KEYSIGHT	Signal	N5182B	MY53050604	9KHz~6GHz	Jan. 05, 2023	Sep.26,2023	Jan. 04, 2024	DFS
Generator		143 1020	W133030004	3K112~00112	3an. 03, 2023   3ep.20,2023	Jan. 04, 2024	(DFS01-KS)		
Combiner	MTJ Cooperation	MTJ7112	N/A	0.4-6GHz	NCR	Sep.26,2023	NCR	Conducted (DFS01-KS)	

**Report No. : FZ381717** 

NCR: No Calibration Required

 Sporton International Inc. (Kunshan)
 Page Number
 : 21 of 22

 TEL: +86-512-57900158
 Report Issued Date
 : Nov. 24, 2023

 FCC ID: IHDT56AR1
 Report Version
 : Rev. 01

#### **Measurement Uncertainty** 5

The measurement uncertainties shown below were calculated in accordance with the requirements of ANSI 63.10-2013. All the measurement uncertainty value were shown with a coverage K=2 to indicate 95% level of confidence. The measurement data show herein meets or exceeds the CISPR measurement uncertainty values specified in CISPR 16-4-2 and can be compared directly to specified limit to determine compliance.

**Report No. : FZ381717** 

#### **Uncertainty of Conducted Measurement**

Test Item	Uncertainty
Conducted Generated signal Levels	±0.56 dB
Conducted Time	0.38%

----- THE END -----

Sporton International Inc. (Kunshan) Page Number : 22 of 22 TEL: +86-512-57900158 Report Issued Date: Nov. 24, 2023 Report Version : Rev. 01

FCC ID: IHDT56AR1