

## **Appendix A: Test Setup Photos**




Figure 52: Conducted Measurements Setup




Figure 53: Radiated Emissions Setup: 0.15 MHz - 30 MHz

Manufacturer: Eaton

Report Number: E10788-2303\_Eaton\_XPD2400A\_C2PC\_FCC-ISED\_Rev1.1






Figure 54: Radiated Emissions Setup: 30 MHz - 1000 MHz




Figure 55: Radiated Emissions Setup: 1 GHz - 18 GHz

Manufacturer: Eaton

Report Number: E10788-2303\_Eaton\_XPD2400A\_C2PC\_FCC-ISED\_Rev1.1






Figure 56: Radiated Emissions Setup: 18 GHz - 26 GHz