

PHOTOGRAPHS OF THE TEST CONFIGURATION

CONDUCTED EMISSION TEST (Mode 1)





Reference No.: BFBE-WTW-P21080189 Page No. 1 / 6



CONDUCTED EMISSION TEST (Mode 2)





Reference No.: BFBE-WTW-P21080189 Page No. 2 / 6



CONDUCTED EMISSION TEST (Mode 3)







Reference No.: BFBE-WTW-P21080189 Page No. 3 / 6



RADIATED EMISSION TEST (Below 1GHz_Mode 1)






Reference No.: BFBE-WTW-P21080189 Page No. 4 / 6



RADIATED EMISSION TEST (Below 1GHz_Mode 2)






Reference No.: BFBE-WTW-P21080189 Page No. 5 / 6



RADIATED EMISSION TEST (Below 1GHz_Mode 3)





Reference No.: BFBE-WTW-P21080189 Page No. 6 / 6