



FCC Co-Location Test Report

FCC ID	:	I8803785
Equipment	:	802.11ax (WiFi 6) Dual-Radio Unified Pro Outdoor Access Point
Model No.	:	WAX655E
Brand Name	:	ZYXEL
Applicant	:	Zyxel Communications Corporation
Address	:	No.2 Industry East RD. IX, Hsinchu Science Park, Hsinchu 30075, Taiwan, R.O.C
Standard	:	47 CFR FCC Part 15.247 47 CFR FCC Part 15.407
Received Date	:	Sep. 27, 2022
Tested Date	:	Sep. 22 ~ Oct. 07, 2022

We, International Certification Corporation, would like to declare that the tested sample has been evaluated and in compliance with the requirement of the above standards. The test results contained in this report refer exclusively to the product. It shall not be reproduced except in full without the written approval of our laboratory.

Reviewed by:

Approved by:

long Chem

Along Chen/ Assistant Manager Gary Chang / Manager



Table of Contents

1	GENERAL DESCRIPTION	5
1.1	Information	
1.2	The Equipment List	6
1.3	Test Standards	7
1.4	Reference Guidance	7
1.5	Deviation from Test Standard and Measurement Procedure	
1.6	Measurement Uncertainty	
2	TEST CONFIGURATION	
2.1	Testing Facility	8
2.2	The Worst Test Modes and Channel Details	8
3	TRANSMITTER TEST RESULTS	9
3.1	Unwanted Emissions into Restricted Frequency Bands	9
4	TEST LABORATORY INFORMATION	10

Appendix A. Unwanted Emissions Into Restricted Frequency Bands



Release Record

Report No.	Version	Description	Issued Date
FR292702CO	Rev. 01	Initial issue	Nov. 15, 2022



Summary of Test Results

FCC Rules	Test Items	Measured	Result
15.247(d)			
15.407(b)	Dedicted Emissions	[dBuV/m at 3m]: 34.17MHz	Deee
15.407(b)(5)	Radiated Emissions	36.97 (Margin -3.03dB) - QP	Pass
15.209			

Declaration of Conformity:

The test results with all measurement uncertainty excluded are presented in accordance with the regulation limits or requirements declared by manufacturers.

Comments and Explanations:

The declared of product specification for EUT presented in the report are provided by the manufacturer, and the manufacturer takes all the responsibilities for the accuracy of product specification.



1 General Description

1.1 Information

1.1.1 Specification of the Equipment under Test (EUT)

Operating Frequency	802.11b/g/n/ax: 2412 MHz ~ 2462 MHz 802.11a/n/ac/ax: 5180 MHz ~ 5240 MHz; 5260 MHz ~ 5320 MHz; 5500 MHz ~ 5720 MHz, 5745 MHz ~ 5825 MHz
Modulation Type	802.11b: DSSS (DBPSK / DQPSK / CCK) 802.11a/g/n/ac/ax: OFDM (BPSK / QPSK / 16QAM / 64QAM / 256QAM / 1024QAM)

1.1.2 Antenna Details

Ant. Model	Туре	Connector	Operating Frequencies (MHz) / Gain (dBi)				
Ant. Woder	Type		2400~2483.5	5150~5250	5250~5350	5470~5725	5725~5850
RFA-25-T200-N1-C262	Dipole	N type	4	5.33	5.49	5.96	5.75

1.1.3 Power Supply Type of Equipment under Test (EUT)

Power Supply Type	55Vdc from POE
-------------------	----------------

Note: The above power supply is not bundled in market.

1.1.4 Accessories

N/A



1.2 The Equipment List

Test Item	Radiated Emission below 1GHz						
Test Site	966 chamber1 / (03C	966 chamber1 / (03CH01-WS)					
Tested Date	Oct. 07, 2022						
Instrument	Brand	Model No.	Serial No.	Calibration Date	Calibration Until		
Receiver	R&S	ESR3	101657	Mar. 15, 2022	Mar. 14, 2023		
Loop Antenna	R&S	HFH2-Z2	100330	Nov. 08, 2021	Nov. 07, 2022		
Bilog Antenna	SCHWARZBECK	VULB9168	VULB9168-522	Aug. 03, 2022	Aug. 02, 2023		
Preamplifier	EMC	EMC02325	980225	Jun. 28, 2022	Jun. 27, 2023		
Loop Antenna Cable	KOAX KABEL	101354-BW	101354-BW	Oct. 04, 2022	Oct. 03, 2023		
LF cable 3M	Woken	CFD400NL-LW	CFD400NL-001	Oct. 04, 2022	Oct. 03, 2023		
LF cable 11M	EMC	EMCCFD400-NW-N W-11000	200801	Oct. 04, 2022	Oct. 03, 2023		
LF cable 1M	EMC	EMCCFD400-NM-N M-1000	160502	Oct. 04, 2022	Oct. 03, 2023		
Measurement Software	AUDIX	e3	6.120210g	NA	NA		

6 chamber1 / (03C⊦ p. 22, 2022	ł01-WS)							
p. 22, 2022			966 chamber1 / (03CH01-WS)					
Brand	Model No.	Serial No.	Calibration Date	Calibration Until				
R&S	FSV40	101498	Nov. 29, 2021	Nov. 28, 2022				
CHWARZBECK	BBHA 9120 D	BBHA 9120 D 1096	Dec. 03, 2021	Dec. 02, 2022				
CHWARZBECK	BBHA 9170	BBHA 9170517	Nov. 04, 2021	Nov. 03, 2022				
EMC	EMC118A45SE	980898	Jul. 16, 2022	Jul. 15, 2023				
EMC	EMC184045B	980192	Jul. 08, 2022	Jul. 07, 2023				
EMC	EMC104-35M-35M- 8000	210920	Oct. 05, 2021	Oct. 04, 2022				
UBER+SUHNER	SUCOFLEX104	MY16019/4	Oct. 05, 2021	Oct. 04, 2022				
AUDIX	e3	6.120210g	NA	NA				
	CHWARZBECK CHWARZBECK EMC EMC EMC JBER+SUHNER AUDIX	CHWARZBECK BBHA 9120 D CHWARZBECK BBHA 9170 EMC EMC118A45SE EMC EMC184045B EMC EMC104-35M-35M- 8000 JBER+SUHNER SUCOFLEX104	CHWARZBECK BBHA 9120 D BBHA 9120 D 1096 CHWARZBECK BBHA 9170 BBHA 9170517 EMC EMC118A45SE 980898 EMC EMC184045B 980192 EMC EMC104-35M-35M- 8000 210920 JBER+SUHNER SUCOFLEX104 MY16019/4 AUDIX e3 6.120210g	CHWARZBECK BBHA 9120 D BBHA 9120 D BBHA 9120 D 1096 Dec. 03, 2021 CHWARZBECK BBHA 9170 BBHA 9170517 Nov. 04, 2021 EMC EMC118A45SE 980898 Jul. 16, 2022 EMC EMC184045B 980192 Jul. 08, 2022 EMC EMC104-35M-35M- 8000 210920 Oct. 05, 2021 JBER+SUHNER SUCOFLEX104 MY16019/4 Oct. 05, 2021 AUDIX e3 6.120210g NA				



1.3 Test Standards

47 CFR FCC Part 15.247 47 CFR FCC Part 15.407 ANSI C63.10-2013

1.4 Reference Guidance

FCC KDB 558074 D01 15.247 Meas Guidance v05r02 FCC KDB 662911 D01 Multiple Transmitter Output v02r01 FCC KDB 412172 D01 Determining ERP and EIRP v01r01 FCC KDB 789033 D02 General UNII Test Procedures New Rules v02r01

1.5 Deviation from Test Standard and Measurement Procedure

None

1.6 Measurement Uncertainty

The measurement uncertainties given below are based on a 95% confidence level (based on a coverage factor (k=2)).

Measurement Uncertainty	
Parameters	Uncertainty
Unwanted Emission ≤ 1GHz	±3.41 dB
Unwanted Emission > 1GHz	±4.59 dB



2 Test Configuration

2.1 Testing Facility

Test Laboratory	International Certification Corporation
Test Site	03CH01-WS
Address of Test Site	No.3-1, Lane 6, Wen San 3rd St., Kwei Shan Dist., Tao Yuan City 33381, Taiwan (R.O.C.)
FCC Designation No.:	TW2732

➢ FCC site registration No.: 181692

- > ISED#: 10807A
- ➤ CAB identifier: TW2732

2.2 The Worst Test Modes and Channel Details

Test item	Modulation Mode		
Unwanted Emissions	2.4G 11b 2437MHz + 5G 11ax HE40 5795MHz		
NOTE: The selected channel is the maximum power channel of Wi-Fi mode.			



3 Transmitter Test Results

3.1 Unwanted Emissions into Restricted Frequency Bands

3.1.1 Limit of Unwanted Emissions into Restricted Frequency Bands

Restricted Band Emissions Limit			
Frequency Range (MHz)	Field Strength (uV/m)	Field Strength (dBuV/m)	Measure Distance (m)
0.009~0.490	2400/F(kHz)	48.5 - 13.8	300
0.490~1.705	24000/F(kHz)	33.8 - 23	30
1.705~30.0	30	29	30
30~88	100	40	3
88~216	150	43.5	3
216~960	200	46	3
Above 960	500	54	3

Note 1:

Qusai-Peak value is measured for frequency below 1GHz except for 9–90 kHz, 110–490 kHz frequency band. Peak and average value are measured for frequency above 1GHz. The limit on average radio frequency emission is as above table. The limit on peak radio frequency emissions is 20 dB above the maximum permitted average emission limit **Note 2**:

Measurements may be performed at a distance other than what is specified provided. When performing measurements at a distance other than that specified, the results shall be extrapolated to the specified distance using an extrapolation factor as below, Frequency at or above 30 MHz: 20 dB/decade Frequency below 30 MHz: 40 dB/decade.

3.1.2 Test Procedures

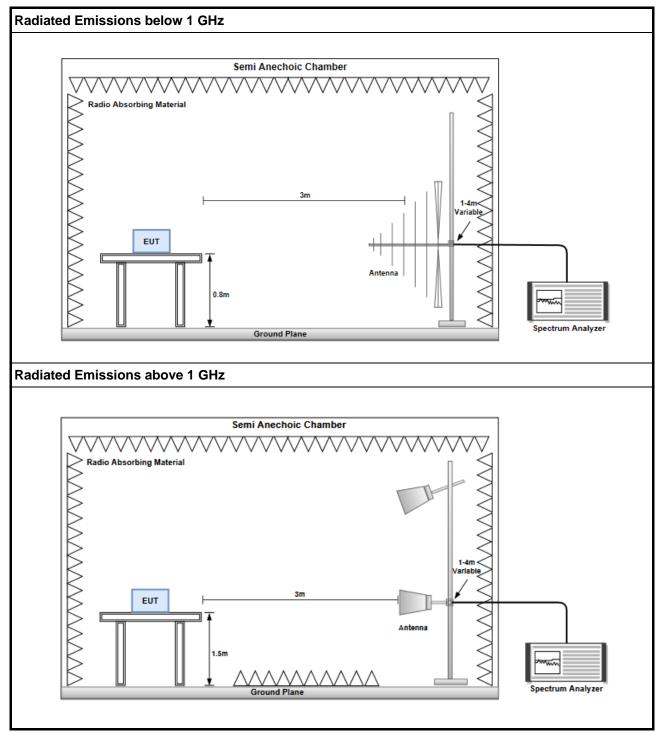
- Measurement is made at a semi-anechoic chamber that incorporates a turntable allowing a EUT rotation of 360°. A continuously-rotating, remotely-controlled turntable is installed at the test site to support the EUT and facilitate determination of the direction of maximum radiation for each EUT emission frequency. The EUT is placed at test table. For emissions testing at or below 1 GHz, the table height is 80 cm above the reference ground plane. For emission measurements above 1 GHz, the table height is 1.5 m.
- Measurement is made with the antenna positioned in both the horizontal and vertical planes of polarization. The measurement antenna is varied in height (1m ~ 4m) above the reference ground plane to obtain the maximum signal strength. Distance between EUT and antenna is 3 m.
- 3. This investigation is performed with the EUT rotated 360°, the antenna height scanned between 1 m and 4 m, and the antenna rotated to repeat the measurements for both the horizontal and vertical antenna polarizations.

Note:

- 1. 120kHz measurement bandwidth of test receiver and Quasi-peak detector is for radiated emission below 1GHz.
- 2. RBW=1MHz, VBW=3MHz and Peak detector is for peak measured value of radiated emission above 1GHz.
- 3. RBW=1MHz, VBW=1/T and Peak detector is for average measured value of radiated emission above 1GHz.



3.1.3 Test Setup



3.1.4 Test Results

Refer to Appendix A.



4 Test laboratory information

Established in 2012, ICC provides foremost EMC & RF Testing and advisory consultation services by our skilled engineers and technicians. Our services employ a wide variety of advanced edge test equipment and one of the widest certification extents in the business.

International Certification Corporation (EMC and Wireless Communication Laboratory), it is our definitive objective is to institute long term, trust-based associations with our clients. The expectation we set up with our clients is based on outstanding service, practical expertise and devotion to a certified value structure. Our passion is to grant our clients with best EMC / RF services by oriented knowledgeable and accommodating staff.

Our Test sites are located at Linkou District and Kwei Shan District. Location map can be found on our website <u>http://www.icertifi.com.tw</u>.

Linkou

Tel: 886-2-2601-1640 No.30-2, Ding Fwu Tsuen, Lin Kou District, New Taipei City, Taiwan (R.O.C.)

Kwei Shan

Tel: 886-3-271-8666 No.3-1, Lane 6, Wen San 3rd St., Kwei Shan Dist., Tao Yuan City 33381, Taiwan (R.O.C.) No.2-1, Lane 6, Wen San 3rd St., Kwei Shan Dist., Tao Yuan City 33381, Taiwan (R.O.C.)

Kwei Shan Site II

Tel: 886-3-271-8640 No.14-1, Lane 19, Wen San 3rd St., Kwei Shan Dist., Tao Yuan City 333, Taiwan (R.O.C.)

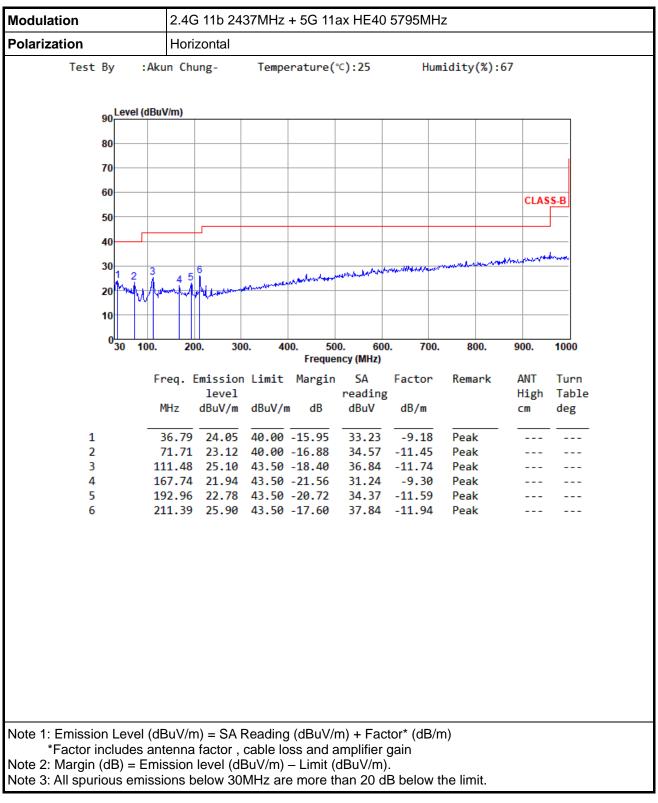
If you have any suggestion, please feel free to contact us as below information.

Tel: 886-3-271-8666 Fax: 886-3-318-0345 Email: ICC_Service@icertifi.com.tw

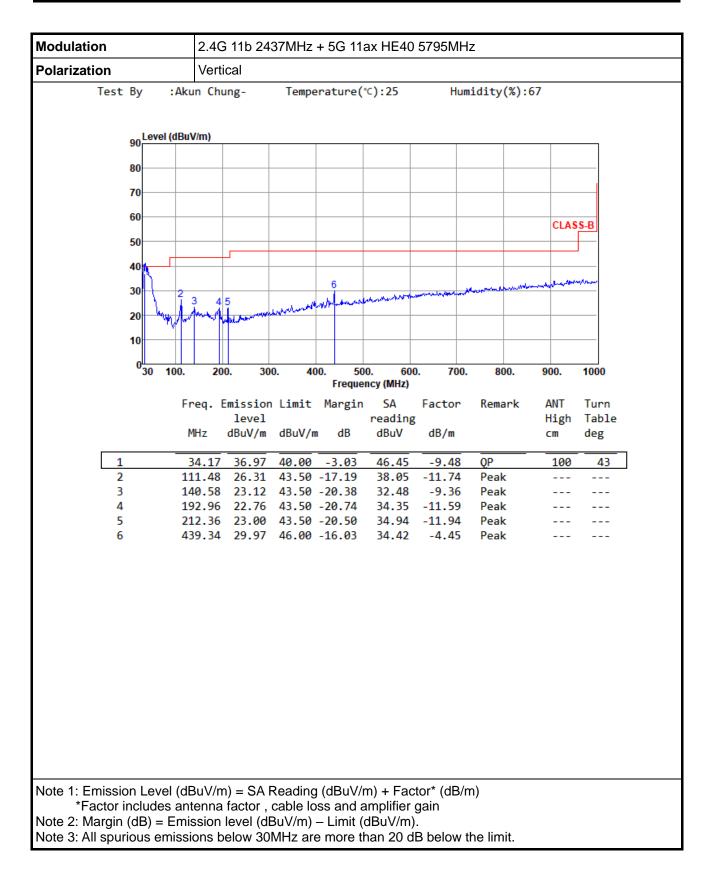
—END—



Unwanted Emissions (Below 1GHz)









Unwanted Emissions (Above 1GHz)

