

Attachment 1: EUT Test Setup Photographs

Front View of Conducted Test



Back View of Conducted Test





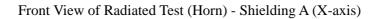
Front View of Radiated Test - Shielding A (X-axis)



Back View of Radiated Test - Shielding A (X-axis)









Back View of Radiated Test (Horn) - Shielding A (X-axis)





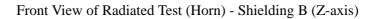
Front View of Radiated Test - Shielding B (Z-axis)




Back View of Radiated Test - Shielding B (Z-axis)









Back View of Radiated Test (Horn) - Shielding B (Z-axis)





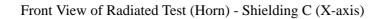
Front View of Radiated Test - Shielding C (X-axis)



Back View of Radiated Test - Shielding C (X-axis)









Back View of Radiated Test (Horn) - Shielding C (X-axis)

