# **Appendix B. Test Photos**

Page No. : B1 of B7 FCC ID : I4L-MS3870

FCC TEST REPORT Report No.: FR902025AC

## 1 Photographs of Conducted Emissions Test Configuration



**FRONT VIEW** 



**REAR VIEW** 

Page No. : B2 of B7 FCC ID : I4L-MS3870




**SIDE VIEW** 

Page No. : B3 of B7
FCC ID : I4L-MS3870

FCC TEST REPORT Report No.: FR902025AC

### 2 Photographs of Radiated Emissions Test Configuration

For radiated emissions 9kHz~30MHz




**FRONT VIEW** 




**REAR VIEW** 

Page No. : B4 of B7 FCC ID : I4L-MS3870 FCC TEST REPORT Report No.: FR9O2025AC

#### For radiated emissions 30MHz~1GHz



#### **FRONT VIEW**




**REAR VIEW** 


Page No. : B5 of B7 FCC ID : I4L-MS3870

FCC TEST REPORT Report No.: FR9O2025AC

#### For radiated emissions above 1GHz



#### **FRONT VIEW**



**REAR VIEW** 

Page No. : B6 of B7 FCC ID : I4L-MS3870

FCC TEST REPORT

#### For WLAN Test Mode



**NEAR VIEW** 

Page No. : B7 of B7 FCC ID : I4L-MS3870