

Report No.: E2/2013/A0006 **Issue Date: Nov. 18, 2013**

Page: 1 of 118

ELECTROMAGNETIC EMISSIONS COMPLIANCE REPORT

INTENTIONAL RADIATOR CERTIFICATION TO FCC PART 15 SUBPART C REQUIREMENT

OF

Product Name: Ceptor

Brand Name: Devon

TC3A Model No.:

Model Difference: N/A

FCC ID: HFS-TC3A

Report No.: E2/2013/A0006

Issue Date: Nov. 18, 2013

FCC Rule Part: §15.247, Cat: DTS

Quanta Computer Inc

Prepared for: No.211, Wen Hwa 2nd Rd., Kuei Shan Hsiang,

Tao Yuan Shien, Taiwan, R.O.C

SGS Taiwan Ltd.

Electronics & Communication Laboratory Prepared by:

No.2, Keji 1st Rd., Guishan Township, Taoyuan

County, Taiwan 333





Note: This report shall not be reproduced except in full, without the written approval of SGS Taiwan Ltd. This document may be altered or revised by SGS Taiwan Ltd. personnel only, and shall be noted in the revision section of the document.

Unless otherwise stated the results shown in this test report refer only to the sample(s) tested and such sample(s) are retained for 90 days only.

除非另有說明,此報告結果僅對測試之樣品負責,同時此樣品僅保留旬天。本報告未經本公司書面許可,不可都份複製。
This document is issued by the Company subject to its General Conditions of Service printed overleaf, available on request or accessible at <u>www.sgs.com/terms_and_conditions.htm</u> and, for electronic format documents, subject to Terms and Conditions for Electronic Documents at www.sgs.com/terms e-document.htm. Attention is drawn to the limitation of liability, indemnification and jurisdiction issues defined therein. Any holder of this document is advised that information contained hereon reflects the Company's findings at the time of its intervention only and within the limits of Client's instructions, if any. The Company's sole responsibility is to its Client and this document does not exonerate parties to a transaction from exercising all their rights and obligations under the transaction documents. This document cannot be reproduced except in full, without prior written approval of the Company. Any unauthorized alteration, forgery or falsification of the content or appearance of this document is unlawful and offenders may be prosecuted to the fullest extent of the law. No.134,WuKungRoad,NewTaipeiIndustrialPark,WukuDistrict,NewTaipeiCity,Taiwan24803/新北市五股區新北產業園區五工路 134 號

台灣檢驗科技股份有限公司 t (886-2) 2299-3279

SGS Taiwan Ltd.

f (886-2) 2298-0488



Report No.: E2/2013/A0006 **Issue Date: Nov. 18, 2013**

Page: 2 of 118

VERIFICATION OF COMPLIANCE

Applicant: Quanta Computer Inc

No.211, Wen Hwa 2nd Rd., Kuei Shan Hsiang, Tao Yuan Shien, Taiwan,

R.O.C

Product Name: Ceptor

Brand Name: Devon TC3A **Model No.:**

Model Difference: N/A

FCC ID: HFS-TC3A

File Number: E2/2013/A0006

Date of test: Oct. 03, 2013 ~ Nov. 18, 2013

Date of EUT Received: Oct. 03, 2013

We hereby certify that:

The above equipment was tested by SGS Taiwan Ltd. Electronics & Communication Laboratory The test data, data evaluation, test procedures, and equipment configurations shown in this report were made in accordance with the procedures given in ANSI C63.4:2009 the energy emitted by the sample EUT tested as described in this report is in compliance with conducted and radiated emission limits of FCC Rules Part 15.247.

The test results of this report relate only to the tested sample identified in this report.

| Test By: | Jazz Huang | Date | Nov. 18, 2013 |
|--------------|---|------|---------------|
| Prepared By: | Jazz Huang / Sr. Engineer Tiffany Kgo | Date | Nov. 18, 2013 |
| Approved By: | Tiffany Kao / Clerk Lang Jim Chang / Supervisor | Date | Nov. 18, 2013 |

Unless otherwise stated the results shown in this test report refer only to the sample(s) tested and such sample(s) are retained for 90 days only. 除非另有說明,此報告结果僅對測試之樣品負責,同時此樣品僅保留90天。本報告未經本公司書面許可,不可部份複製。
This document is issued by the Company subject to its General Conditions of Service printed overleaf, available on request or accessible at www.sgs.com/terms and conditions.htm and, for electronic format documents, subject to Terms and Conditions for Electronic Documents at www.sqs.com/terms e-document.htm. Attention is drawn to the limitation of liability, indemnification and jurisdiction issues defined therein. Any holder of this document is advised that information contained hereon reflects the Company's findings at the time of its intervention only and within the limits of Client's instructions, if any. The Company's sole responsibility is to its Client and this document does not exonerate parties to a transaction from exercising all their rights and obligations under the transaction documents. This document cannot be reproduced except in full, without prior written approval of the Company. Any unauthorized alteration, forgery or falsification of the content or appearance of this document is unlawful and offenders may be prosecuted to the fullest extent of the law.

SGS Taiwan Ltd. No.134,WuKungRoad,NewTaipeiIndustrialPark,WukuDistrict,NewTaipeiCity,Taiwan24803/新北市五股區新北產業園區五工路 134 號



Report No.: E2/2013/A0006 **Issue Date: Nov. 18, 2013**

Page: 3 of 118

Version

| Version No. | Date | Description |
|-------------|---------------|------------------------------|
| 00 | Nov. 18, 2013 | Initial creation of document |
| | | |
| | | |

Unless otherwise stated the results shown in this test report refer only to the sample(s) tested and such sample(s) are retained for 90 days only. 除非另有說明,此報告結果僅對測試之樣品負責,同時此樣品僅保留90天。本報告未經本公司書面許可,不可部份複製。
This document is issued by the Company subject to its General Conditions of Service printed overleaf, available on request or accessible at www.sgs.com/terms and conditions.htm and, for electronic format documents, subject to Terms and Conditions for Electronic Documents at www.sgs.com/terms e-document.htm. Attention is drawn to the limitation of liability, indemnification and jurisdiction issues defined therein. Any holder of this document is advised that information contained hereon reflects the Company's findings at the time of its intervention only and within the limits of Client's instructions, if any. The Company's sole responsibility is to its Client and this document does not exonerate parties to a transaction from exercising all their rights and obligations under the transaction documents. This document cannot be reproduced except in full, without prior written approval of the Company. Any unauthorized alteration, forgery or falsification of the content or apparate is unleaded and any the prospected to the full lest extent of the law. pearance of this document is unlawful and offenders may be prosecuted to the fullest extent of the law.

SGS Taiwan Ltd.
No.134,WuKungRoad,NewTaipeiIndustrialPark,WukuDistrict,NewTaipeiCity,Taiwan24803/新北市五股區新北產業園區五工路 134 號

台灣檢驗科技股份有限公司

t (886-2) 2299-3279

f (886-2) 2298-0488



Report No.: E2/2013/A0006 **Issue Date: Nov. 18, 2013**

Page: 4 of 118

Table of Contents

| 1 | GEN | VERAL INFORMATION | 6 |
|---|-----|--|----|
| | 1.1 | Product description | 6 |
| | 1.2 | Related Submittal(s) / Grant (s) | 9 |
| | 1.3 | Test Methodology | 9 |
| | 1.4 | Test Facility | 9 |
| | 1.5 | Special Accessories | 9 |
| | 1.6 | Equipment Modifications | 9 |
| 2 | SYS | TEM TEST CONFIGURATION | 10 |
| | 2.1 | EUT Configuration | 10 |
| | 2.2 | EUT Exercise | 10 |
| | 2.3 | Test Procedure | 10 |
| | 2.4 | Configuration of Tested System | 11 |
| 3 | SUM | IMARY OF TEST RESULTS | 12 |
| 4 | DES | CRIPTION OF TEST MODES | 13 |
| 5 | MEA | ASUREMENT UNCERTAINTY | 14 |
| 6 | CON | NDUCTED EMISSION TEST | 15 |
| | 6.1 | Standard Applicable: | 15 |
| | 6.2 | Measurement Equipment Used: | 15 |
| | 6.3 | EUT Setup: | 15 |
| | 6.4 | Test SET-UP (Block Diagram of Configuration) | 16 |
| | 6.5 | Measurement Procedure: | 16 |
| | 6.6 | Measurement Result: | 16 |
| 7 | PEA | K OUTPUT POWER MEASUREMENT | 19 |
| | 7.1 | Standard Applicable: | 19 |
| | 7.2 | Measurement Equipment Used: | 19 |
| | 7.3 | Test Set-up: | 20 |
| | 7.4 | Measurement Procedure: | 20 |
| | 7.5 | Measurement Result: | 25 |
| 8 | 6dB | BANDWIDTH | 28 |
| | 8.1 | Standard Applicable: | 28 |
| | 8.2 | Measurement Equipment Used: | 28 |
| | 8.3 | Test Set-up: | 28 |
| | 8.4 | Measurement Procedure: | 29 |

Unless otherwise stated the results shown in this test report refer only to the sample(s) tested and such sample(s) are retained for 90 days only. 除非另有說明,此報告結果僅對測試之樣品負責,同時此樣品僅保留90天。本報告未經本公司書面許可,不可部份複製。
This document is issued by the Company subject to its General Conditions of Service printed overleaf, available on request or accessible at www.sgs.com/terms and conditions.htm and, for electronic format documents, subject to Terms and Conditions for Electronic Documents at www.sgs.com/terms e-document.htm. Attention is drawn to the limitation of liability, indemnification and jurisdiction issues defined therein. Any holder of this document is advised that information contained hereon reflects the Company's findings at the time of its intervention only and within the limits of Client's instructions, if any. The Company's sole responsibility is to its Client and this document does not exonerate parties to a transaction from exercising all their rights and obligations under the transaction documents. This document cannot be reproduced except in full, without prior written approval of the Company. Any unauthorized alteration, forgery or falsification of the content or apparate is unleaded and any the prospected to the full lest extent of the law. pearance of this document is unlawful and offenders may be prosecuted to the fullest extent of the law.

SGS Taiwan Ltd. No.134,WuKungRoad,NewTaipeiIndustrialPark,WukuDistrict,NewTaipeiCity,Taiwan24803/新北市五股區新北產業園區五工路 134 號



Report No.: E2/2013/A0006 **Issue Date: Nov. 18, 2013**

Page: 5 of 118

| | 8.5 | Measurement Result: | 29 |
|----|------|--|-----|
| 9 | BANI | D EDGES MEASUREMENT | 39 |
| | 9.1 | Standard Applicable: | 39 |
| | 9.2 | Measurement Equipment Used: | 39 |
| | 9.3 | Test SET-UP: | 41 |
| | 9.4 | Measurement Procedure: | 42 |
| | 9.5 | Field Strength Calculation: | 43 |
| | 9.6 | Measurement Result: | 43 |
| 10 | SPUF | CIOUS EMISSION TEST | 55 |
| | 10.1 | Standard Applicable | |
| | 10.2 | Measurement Equipment Used: | 55 |
| | 10.3 | Test SET-UP: | |
| | 10.4 | Measurement Procedure: | 56 |
| | 10.5 | Field Strength Calculation | 57 |
| | 10.6 | Measurement Result: | 57 |
| 11 | PEAI | X POWER SPECTRAL DENSITY | 107 |
| | 11.1 | Standard Applicable: | |
| | 11.2 | Measurement Equipment Used: | 107 |
| | 11.3 | Test Set-up: | |
| | 11.4 | Measurement Procedure (following the measurement procedure 10.2 of KDB558074): | 107 |
| | 11.5 | Measurement Result: | 108 |
| 12 | ANTI | ENNA REQUIREMENT | 118 |
| | 12.1 | Standard Applicable: | |
| | 12.2 | Antenna Connected Construction: | |

Unless otherwise stated the results shown in this test report refer only to the sample(s) tested and such sample(s) are retained for 90 days only. 除非另有說明,此報告結果僅對測試之樣品負責,同時此樣品僅保留90天。本報告未經本公司書面許可,不可部份複製。
This document is issued by the Company subject to its General Conditions of Service printed overleaf, available on request or accessible at www.sgs.com/terms and conditions.htm and, for electronic format documents, subject to Terms and Conditions for Electronic Documents at www.sgs.com/terms e-document.htm. Attention is drawn to the limitation of liability, indemnification and jurisdiction issues defined therein. Any holder of this document is advised that information contained hereon reflects the Company's findings at the time of its intervention only and within the limits of Client's instructions, if any. The Company's sole responsibility is to its Client and this document does not exonerate parties to a transaction from exercising all their rights and obligations under the transaction documents. This document cannot be reproduced except in full, without prior written approval of the Company. Any unauthorized alteration, forgery or falsification of the content or appearance of this document is undertile and first documents. pearance of this document is unlawful and offenders may be prosecuted to the fullest extent of the law.

SGS Taiwan Ltd.

No.134,WuKungRoad,NewTaipeilndustrialPark,WukuDistrict,NewTaipeiCity,Taiwan24803/新北市五股區新北產業園區五工路 134 號



Report No.: E2/2013/A0006 **Issue Date: Nov. 18, 2013**

Page: 6 of 118

GENERAL INFORMATION

Product description

General:

| Product Name: | Ceptor | | | | |
|-------------------|--------------|--|--|--|--|
| Brand Name: | Devon | Devon | | | |
| Model No.: | TC3A | TC3A | | | |
| Model Difference: | N/A | | | | |
| Hardware Version: | N/A | | | | |
| Software Version: | N/A | | | | |
| | 5Vdc from A0 | C/DC adapter | | | |
| Power Supply: | Adapter: | Model No.: MII050200-U, Supplier: TAMURA | | | |

WLAN 2.4GHz+5.7GHz:

| Wi-Fi | Frequency Range | Channels | Rated Power (Peak) | Modulation Technology |
|-----------------|--------------------|----------|----------------------------|--------------------------|
| 11b/g | 2412-2462 | 11 | b: 22.79dBm g: 23.05dBm | DSSS OFDM |
| 11n (2.4GHz) | HT20 2412-2462 | 11 | n: 22.93dBm | OFDM |

Unless otherwise stated the results shown in this test report refer only to the sample(s) tested and such sample(s) are retained for 90 days only. 除非另有說明,此報告結果僅對測試之樣品負責,同時此樣品僅保留90天。本報告未經本公司書面許可,不可部份複製。
This document is issued by the Company subject to its General Conditions of Service printed overleaf, available on request or accessible at www.sgs.com/terms and conditions.htm and, for electronic format documents, subject to Terms and Conditions for Electronic Documents at www.sgs.com/terms e-document.htm. Attention is drawn to the limitation of liability, indemnification and jurisdiction issues defined therein. Any holder of this document is advised that information contained hereon reflects the Company's findings at the time of its intervention only and within the limits of Client's instructions, if any. The Company's sole responsibility is to its Client and this document does not exonerate parties to a transaction from exercising all their rights and obligations under the transaction documents. This document cannot be reproduced except in full, without prior written approval of the Company. Any unauthorized alteration, forgery or falsification of the content or appearance of this document is undertile and first documents. pearance of this document is unlawful and offenders may be prosecuted to the fullest extent of the law.

SGS Taiwan Ltd.
No.134,WuKungRoad,NewTaipeiIndustrialPark,WukuDistrict,NewTaipeiCity,Taiwan24803/新北市五股區新北產業園區五工路 134 號

台灣檢驗科技股份有限公司 t (886-2) 2299-3279 f (886-2) 2298-0488 www.tw.sqs.com



Report No.: E2/2013/A0006 **Issue Date: Nov. 18, 2013**

Page: 7 of 118

| Wi-Fi | Frequency Range | Channels | Rated Power | Modulation Technology | |
|------------------|--------------------|----------|---|--------------------------|--|
| 11a | 5725-5850 | 5 | a: 19.85dBm | OEDM | |
| 11n (5GHz) | HT20 5725-5850 | 5 | n: 19.69dBm | OFDM | |
| Antenna | Designation: | | Chip Antenna: 2.4GHz: 3.05dBi / 5GHz: 3.33dBi | | |
| Antenna | Part number: | | Main: 57.EL 115.OBS Aux: 57.EL 115.OBT | | |
| Modulation type | | | CCK, DQPSK, DBPSK for DSSS 64QAM, 16QAM, QPSK, BPSK for OFDM | | |
| Transition Rate: | | | 802.11 a: 6/9/12/18/24/36/48/54 Mbps; 802.11 b: 1/2/5.5/11 Mbps; 802.11 g: 6/9/12/18/24/36/48/54 Mbps 802.11 n_20MHz: 6.5 – 72.2Mbps | | |

The 2.4G max antenna gain is 3.05dBi which was choosing for Radiated Spurious Emission test.

The 5G max antenna gain is 3.33dBi which was choosing for Radiated Spurious Emission test.

The EUT is in compliance with FCC §15.247 at which the frequency band of 2400~2483.5, and 5725~5850MHz has been tested.

Unless otherwise stated the results shown in this test report refer only to the sample(s) tested and such sample(s) are retained for 90 days only.

除非另有說明,此報告結果僅對測試之樣品負責,同時此樣品僅保留旬天。本報告未經本公司書面許可,不可都份複製。
This document is issued by the Company subject to its General Conditions of Service printed overleaf, available on request or accessible at <u>www.sgs.com/terms_and_conditions.htm</u> and, for electronic format documents, subject to Terms and Conditions for Electronic Documents at www.sgs.com/terms e-document.htm. Attention is drawn to the limitation of liability, indemnification and jurisdiction issues defined therein. Any holder of this document is advised that information contained hereon reflects the Company's findings at the time of its intervention only and within the limits of Client's instructions, if any. The Company's sole responsibility is to its Client and this document does not exonerate parties to a transaction from exercising all their rights and obligations under the transaction documents. This document cannot be reproduced except in full, without prior written approval of the Company. Any unauthorized alteration, forgery or falsification of the content or appearance of this document is unlawful and offenders may be prosecuted to the fullest extent of the law.

> 台灣檢驗科技股份有限公司 t (886-2) 2299-3279 f (886-2) 2298-0488 www.tw.sqs.com

SGS Taiwan Ltd.

No.134,WuKungRoad,NewTaipeiIndustrialPark,WukuDistrict,NewTaipeiCity,Taiwan24803/新北市五股區新北產業園區五工路 134 號



Report No.: E2/2013/A0006 **Issue Date: Nov. 18, 2013**

Page: 8 of 118

IEEE 802.11n Spec:

| MCS | | | | | NG | Manna Manna | | nna | Datarate(Mbps) | | | |
|-------|-----|------------|-----|-------|-------|-------------|-------|-------|----------------|-------|---------|-------|
| Index | Nss | Modulation | R | NBPSC | NCBPS | | NDBPS | | 800nsGI | | 400nsGI | |
| | | | | | 20MHz | 40MHz | 20MHz | 40MHz | 20MHz | 40MHz | 20MHz | 40MHz |
| 0 | 1 | BPSK | 1/2 | 1 | 52 | 108 | 26 | 54 | 6.5 | 13.5 | 7.200 | 15 |
| 1 | 1 | QPSK | 1/2 | 2 | 104 | 216 | 52 | 108 | 13.0 | 27.0 | 14.400 | 30 |
| 2 | 1 | QPSK | 3/4 | 2 | 104 | 216 | 78 | 162 | 19.5 | 40.5 | 21.700 | 45 |
| 3 | 1 | 16-QAM | 1/2 | 4 | 208 | 432 | 104 | 216 | 26.0 | 54.0 | 28.900 | 60 |
| 4 | 1 | 16-QAM | 3/4 | 4 | 208 | 432 | 156 | 324 | 39.0 | 81.0 | 43.300 | 90 |
| 5 | 1 | 64-QAM | 2/3 | 6 | 312 | 648 | 208 | 432 | 52.0 | 108.0 | 57.800 | 120 |
| 6 | 1 | 64-QAM | 3/4 | 6 | 312 | 648 | 234 | 486 | 58.5 | 121.5 | 65.000 | 135 |
| 7 | 1 | 64-QAM | 5/6 | 6 | 312 | 648 | 260 | 540 | 65.0 | 135.0 | 72.200 | 150 |

| Symbol | Explanation | | | |
|--------|---|--|--|--|
| NSS | Number of spatial streams | | | |
| R | Code rate | | | |
| NBPSC | Number of coded bite per single carrier | | | |
| NCBPS | Number of coded bite per symbol | | | |
| NDBPS | Number of data bite per symbol | | | |
| GI | Guard interval | | | |

Unless otherwise stated the results shown in this test report refer only to the sample(s) tested and such sample(s) are retained for 90 days only. 除非另有說明,此報告結果僅對測試之樣品負責,同時此樣品僅保留90天。本報告未經本公司書面許可,不可部份複製。
This document is issued by the Company subject to its General Conditions of Service printed overleaf, available on request or accessible at www.sgs.com/terms and conditions.htm and, for electronic format documents, subject to Terms and Conditions for Electronic Documents at www.sgs.com/terms e-document.htm. Attention is drawn to the limitation of liability, indemnification and jurisdiction issues defined therein. Any holder of this document is advised that information contained hereon reflects the Company's findings at the time of its intervention only and within the limits of Client's instructions, if any. The Company's sole responsibility is to its Client and this document does not exonerate parties to a transaction from exercising all their rights and obligations under the transaction documents. This document cannot be reproduced except in full, without prior written approval of the Company. Any unauthorized alteration, forgery or falsification of the content or apparation. pearance of this document is unlawful and offenders may be prosecuted to the fullest extent of the law.

No.134,WuKungRoad,NewTaipeiIndustrialPark,WukuDistrict,NewTaipeiCity,Taiwan24803/新北市五股區新北產業園區五工路 134 號



Report No.: E2/2013/A0006 **Issue Date: Nov. 18, 2013**

Page: 9 of 118

Related Submittal(s) / Grant (s) 1.2

This submittal(s) (test report) is intended for FCC ID: HFS-TC3A filing to comply with Section 15.247 of the FCC Part 15, Subpart C Rules. The composite system (digital device) is compliance with Subpart B under the DoC procedure.

Test Methodology 1.3

Both conducted and radiated testing was performed according to the procedures in ANSI C63.4:2009. Radiated testing was performed at an antenna to EUT distance 3 meters.

Tested in accordance with Apr 2013 KDB558074 D01 V03 for compliance to FCC 47CFR 15.247 requirements.

Test Facility 1.4

The measurement facilities used to collect the 3m Radiated Emission and AC power line conducted data are located on the address of SGS Taiwan Ltd. Electronics & Communication Laboratory No.134, Wu Kung Road, Wuku Industrial Zone, Taipei County, Taiwan which are constructed and calibrated to meet the FCC requirements in documents ANSI C63.4:2009. FCC Registration Number is: 990257. Canada Registration Number: 4620A-4.

The 10 m Open Area Test Sites located on the address of SGS Taiwan Ltd. Electronics & Communication Laboratory No. 29, Pau-Tou-Tsuo Valley Chia-Pau Tsuen, Linkou Hsiang, Taipei county, which is constructed and calibrated to meet the CISPR 22/EN 55022 requirements. SGS Site No. 1(3 &10 meters) and FCC Registration Number: 94644.

1.5 **Special Accessories**

There are no special accessories used while test was conducted.

1.6 **Equipment Modifications**

There was no modification incorporated into the EUT.

Unless otherwise stated the results shown in this test report refer only to the sample(s) tested and such sample(s) are retained for 90 days only. 除非另有說明,此報告結果僅對測試之樣品負責,同時此樣品僅保留90天。本報告未經本公司書面許可,不可部份複製。

This document is issued by the Company subject to its General Conditions of Service printed overleaf, available on request or accessible at www.sqs.com/terms and conditions.htm and, for electronic format documents, subject to Terms and Conditions for Electronic Documents at www.sgs.com/terms-e-document.htm. Attention is drawn to the limitation of liability, indemnification and jurisdiction issues defined therein. Any holder of this document is advised that information contained hereon reflects the Company's findings at the time of its intervention only and within the limits of Client's instructions, if any. The Company's sole responsibility is to its Client and this document does not exonerate parties to a transaction from exercising all their rights and obligations under the transaction documents. This document cannot be reproduced except in full, without prior written approval of the Company. Any unauthorized alteration, forgery or falsification of the content or appearance of this document is unlawful and offenders may be prosecuted to the fullest extent of the law

台灣檢驗科技股份有限公司 | t (886-2) 2299-3279

f (886-2) 2298-0488

No.134,WuKungRoad,NewTaipeiIndustrialPark,WukuDistrict,NewTaipeiCity,Taiwan24803/新北市五股區新北產業園區五工路 134 號 www.tw.sqs.com

SGS Taiwan Ltd.



Report No.: E2/2013/A0006 Issue Date: Nov. 18, 2013

Page: 10 of 118

2 SYSTEM TEST CONFIGURATION

2.1 EUT Configuration

The EUT configuration for testing is installed on RF field strength measurement to meet the Commissions requirement and operating in a manner which intends to maximize its emission characteristics in a continuous normal application.

2.2 EUT Exercise

An engineering test mode (software/firmware) that applicant provided was utilized to manipulate the EUT into transmit, selection of the test channel, and modulation scheme.

2.3 Test Procedure

2.3.1 Conducted Emissions

The EUT is a placed on as turn table which is 0.8 m above ground plane. According to the general criterion in Section 7.1 of ANSI C63.4:2009.Conducted emissions from the EUT measured in the frequency range between 0.15 MHz and 30MHz, and the measurement procedure 7.3 in ANSI 63.4:2009 is followed to carry out the test. The CISPR Quasi-Peak and Average detector mode is employed according to §15.107

2.3.2 Radiated Emissions

The EUT is a placed on as turn table which is 0.8 m above ground plane. The turn table shall rotate 360 degrees to determine the position of maximum emission level. EUT is set 3m away from the receiving antenna which varied from 1m to 4m to find out the highest emission. And also, each emission was to be maximized by changing the polarization of receiving antenna both horizontal and vertical. In order to find out the max. emission, the relative positions of this hand-held transmitter (EUT) was rotated through three orthogonal axes and measurement procedures for electric field radiated emissions above 1 GHz the EUT measurement is to be made "while keeping the antenna in the 'cone of radiation' from that area and pointed at the area both in azimuth and elevation, with polarization oriented for maximum response." is still within the 3dB illumination BW of the measurement antenna, according to the requirements in Section 8 and 13 and of ANSI C63.4:2009,

Unless otherwise stated the results shown in this test report refer only to the sample(s) tested and such sample(s) are retained for 90 days only. 除非另有說明,此報告結果僅對測試之樣品負責,同時此樣品僅保留90天。本報告未經本公司書面許可,不可部份複製。

はイング が、シルボラの 大生対の大く kep 男 メータリング できます This document is issued by the Company subject to its General Conditions of Service printed overleaf, available on request or accessible at <u>www.sqs.com/terms_and_conditions.htm</u> and, for elec-

tronic format documents, subject to Terms and Conditions for Electronic Documents at www.sqs.com/terms e-document.htm. Attention is drawn to the limitation of liability, indemnification and jurisdiction issues defined therein. Any holder of this document is advised that information contained hereon reflects the Company's findings at the time of its intervention only and within the limits of Client's instructions, if any. The Company's sole responsibility is to its Client and this document does not exonerate parties to a transaction from exercising all their rights and obligations under the transaction documents. This document cannot be reproduced except in full, without prior written approval of the Company. Any unauthorized alteration, forgery or falsification of the content or appearance of this document is unlawful and offenders may be prosecuted to the fullest extent of the law.

SGS Taiwan Ltd. No.134, WuKungRoad, NewTaipeiIndustrialPark, WukuDistrict, NewTaipeiCity, Taiwan24803/新北市五股區新北產業園區五工路 134 號

台灣檢驗科技股份有限公司 t (886-2) 2299-3279

f (886-2) 2298-0488



Report No.: E2/2013/A0006 **Issue Date: Nov. 18, 2013**

Page: 11 of 118

Configuration of Tested System

Fig. 2-1 Radiated Emission & Conducted (Antenna Port) Configuration

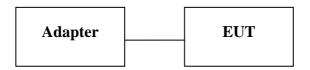


Fig. 2-2 AC Power Line Conducted Emission



Table 2-1 Equipment Used in Tested System

| Item | Equipment | Mfr/Brand | Model/Type No. | Series No. | Data Cable | Power Cord |
|------|------------------|-----------|----------------|------------|------------|-------------------|
| 1. | WLAN Software | N/A | N/A | N/A | N/A | N/A |

Unless otherwise stated the results shown in this test report refer only to the sample(s) tested and such sample(s) are retained for 90 days only.
除非另有說明,此報告結果僅對測試之樣品負責,同時此樣品僅保留90天。本報告未經本公司書面許可,不可部份複製。
This document is issued by the Company subject to its General Conditions of Service printed overleaf, available on request or accessible at www.sgs.com/terms and conditions.htm and, for electronic format documents, subject to Terms and Conditions for Electronic Documents at www.sgs.com/terms e-document.htm. Attention is drawn to the limitation of liability, indemnification and jurisdiction issues defined therein. Any holder of this document is advised that information contained hereon reflects the Company's findings at the time of its intervention only and within the limits of the state of Client's instructions, if any. The Company's sole responsibility is to its Client and this document does not exonerate parties to a transaction from exercising all their rights and obligations under the transaction documents. This document cannot be reproduced except in full, without prior written approval of the Company. Any unauthorized alteration, forgery or falsification of the content or appearance of this document is unlawful and offenders may be prosecuted to the fullest extent of the law.

No.134,WuKungRoad,NewTaipeiIndustrialPark,WukuDistrict,NewTaipeiCity,Taiwan24803/新北市五股區新北產業園區五工路 134 號 台灣檢驗科技股份有限公司 t (886-2) 2299-3279 f (886-2) 2298-0488 www.tw.sqs.com

SGS Taiwan Ltd.



Report No.: E2/2013/A0006 **Issue Date: Nov. 18, 2013**

Page: 12 of 118

SUMMARY OF TEST RESULTS

| FCC | Description Of Test | Result |
|----------------|--|-----------|
| §15.207(a) | AC Power Line Conducted Emission | Compliant |
| §15.247(b) (3) | Peak Output Power | Compliant |
| §15.247(a)(2) | 6dB Bandwidth | Compliant |
| §15.247(d) | 100 KHz Bandwidth Of Frequency Band Edges | Compliant |
| §15.247(d) | Spurious Emission | Compliant |
| §15.247(e) | Peak Power Density | Compliant |
| §15.203 | Antenna Requirement | Compliant |

Unless otherwise stated the results shown in this test report refer only to the sample(s) tested and such sample(s) are retained for 90 days only. 除非另有說明,此報告結果僅對測試之樣品負責,同時此樣品僅保留90天。本報告未經本公司書面許可,不可部份複製。
This document is issued by the Company subject to its General Conditions of Service printed overleaf, available on request or accessible at www.sgs.com/terms and conditions.htm and, for electronic format documents, subject to Terms and Conditions for Electronic Documents at www.sgs.com/terms e-document.htm. Attention is drawn to the limitation of liability, indemnification and jurisdiction issues defined therein. Any holder of this document is advised that information contained hereon reflects the Company's findings at the time of its intervention only and within the limits of Client's instructions, if any. The Company's sole responsibility is to its Client and this document does not exonerate parties to a transaction from exercising all their rights and obligations under the transaction documents. This document cannot be reproduced except in full, without prior written approval of the Company. Any unauthorized alteration, forgery or falsification of the content or appearance of this document is undertile and first documents. pearance of this document is unlawful and offenders may be prosecuted to the fullest extent of the law.

No.134,WuKungRoad,NewTaipeiIndustrialPark,WukuDistrict,NewTaipeiCity,Taiwan24803/新北市五股區新北產業園區五工路 134 號 SGS Taiwan Ltd.

台灣檢驗科技股份有限公司

t (886-2) 2299-3279

f (886-2) 2298-0488



Report No.: E2/2013/A0006 Issue Date: Nov. 18, 2013

Page: 13 of 118

4 DESCRIPTION OF TEST MODES

The EUT has been tested under operating condition.

Test program used to control the EUT for staying in continuous transmitting and receiving mode is programmed.

802.11 b mode: Channel low (2412MHz) • mid (2437MHz) and high (2462MHz) with 1Mbps lowest data rate are chosen for full testing.

802.11 g mode: Channel low (2412MHz) • mid (2437MHz) and high (2462MHz) with 6Mbps lowest data rate are chosen for full testing.

802.11 n_20MHz mode: Channel low (2412MHz) · mid (2437MHz) and high (2462MHz) with 6.5Mbps lowest data rate are chosen for full testing.

802.11 a mode: Channel low (5745MHz) · mid (5785MHz) and high (5825MHz) with 6Mbps lowest data rate are chosen for full testing.

802.11 n (5GHz) _20MHz: Lowest (5745MHz), Mid (5785MHz) and high (5825MHz) with 6.5 Mbps lowest data rate are chosen for full testing.

The worst case is determined by the output power that generates the highest emission. As examined in the section of output power measurement, the section 7.5, the lowest data rate at a/b/g/n_HT20/n_HT40 resulted the highest level of fundamental emission, and therefore, the lowest data rate is chosen as the worst-case to conduct the remaining of other mandatory test cases.

The field strength of radiation emission was measured as EUT stand-up position (H mode) and lie down position (E1, E2 mode) for 802.11a/b/g/n WLAN Transmitter for channel Low, Mid and High, the worst case E2 position was tested as resulted in pre-scanned measurement with respect to 2.4GHz 802.11b/g/n, and E2 position for 5.8GHz 802.11a/n_HT20.

Unless otherwise stated the results shown in this test report refer only to the sample(s) tested and such sample(s) are retained for 90 days only. 除非另有說明,此報告結果僅對測試之樣品負責,同時此樣品僅保留90天。本報告未經本公司書面許可,不可部份複製。

tronic format documents, subject to Terms and Conditions for Electronic Documents at www.sqs.com/terms e-document.htm. Attention is drawn to the limitation of liability, indemnification and jurisdiction issues defined therein. Any holder of this document is advised that information contained hereon reflects the Company's findings at the time of its intervention only and within the limits of Client's instructions, if any. The Company's sole responsibility is to its Client and this document does not exonerate parties to a transaction from exercising all their rights and obligations under the transaction documents. This document cannot be reproduced except in full, without prior written approval of the Company. Any unauthorized alteration, forgery or falsification of the content or appearance of this document is unlawful and offenders may be prosecuted to the fullest extent of the law.

SGS Taiwan Ltd. No.134, WuKungRoad, NewTaipeilndustrialPark, WukuDistrict, NewTaipeiCity, Taiwan24803/新北市五股區新北產業園區五工路 134 號

有限公司 t (886-2) 2299-3279 f (886-2) 2298-0488 www.tw.sgs.com



Report No.: E2/2013/A0006 **Issue Date: Nov. 18, 2013**

Page: 14 of 118

MEASUREMENT UNCERTAINTY

| Test Items | Uncertainty | | |
|--|--|--|--|
| AC Power Line Conducted Emission | +/- 2.586 dB | | |
| Peak Output Power | +/- 1.55dB (for Spectrum) +/- 1.42 dB (for Power Meter) | | |
| 6dB Bandwidth | +/- 123.36 Hz | | |
| 100 KHz Bandwidth Of Frequency Band Edges | +/- 1.55 dB | | |
| Peak Power Density | +/- 1.55 dB | | |
| Temperature | +/- 0.8 °C | | |
| Humidity | +/- 4.7 % | | |
| DC / AC Power Source | DC= +/- 1%, AC=+/- 0.2% | | |

Radiated Spurious Emission:

| | 30MHz - 180MHz: +/- 3.37dB | | | | |
|---|----------------------------|--|--|--|--|
| Massaurantanasatinta | 180MHz -417MHz: +/- 3.19dB | | | | |
| Measurement uncertainty (Polarization : Vertical) | 0.417GHz-1GHz: +/- 3.19dB | | | | |
| (1 oldinzation : Vertical) | 1GHz - 18GHz: +/- 4.04dB | | | | |
| | 18GHz - 40GHz: +/- 4.04dB | | | | |
| | | | | | |
| | 30MHz - 167MHz: +/- 4.22dB | | | | |
| Management | 167MHz -500MHz: +/- 3.44dB | | | | |
| Measurement uncertainty (Polarization : Horizontal) | 0.5GHz-1GHz: +/- 3.39dB | | | | |
| (1 Glarization : Horizontal) | 1GHz - 18GHz: +/- 4.08dB | | | | |
| | 18GHz - 40GHz: +/- 4.08dB | | | | |

This uncertainty represents an expanded uncertainty expressed at approximately the 95% confidence level using a coverage factor of k=2.

Unless otherwise stated the results shown in this test report refer only to the sample(s) tested and such sample(s) are retained for 90 days only. 除非另有說明,此報告結果僅對測試之樣品負責,同時此樣品僅保留90天。本報告未經本公司書面許可,不可部份複製。
This document is issued by the Company subject to its General Conditions of Service printed overleaf, available on request or accessible at www.sgs.com/terms and conditions.htm and, for electronic format documents, subject to Terms and Conditions for Electronic Documents at www.sgs.com/terms e-document.htm. Attention is drawn to the limitation of liability, indemnification and jurisdiction issues defined therein. Any holder of this document is advised that information contained hereon reflects the Company's findings at the time of its intervention only and within the limits of Client's instructions, if any. The Company's sole responsibility is to its Client and this document does not exonerate parties to a transaction from exercising all their rights and obligations under the transaction documents. This document cannot be reproduced except in full, without prior written approval of the Company. Any unauthorized alteration, forgery or falsification of the content or appearance of this document is unlawful and offenders may be prosecuted to the fullest extent of the law.

No.134,WuKungRoad,NewTaipeiIndustrialPark,WukuDistrict,NewTaipeiCity,Taiwan24803/新北市五股區新北產業園區五工路 134 號 台灣檢驗科技股份有限公司 t (886-2) 2299-3279 www.tw.sqs.com

SGS Taiwan Ltd.



Report No.: E2/2013/A0006 **Issue Date: Nov. 18, 2013**

Page: 15 of 118

CONDUCTED EMISSION TEST

6.1 **Standard Applicable:**

According to §15.207, frequency range within 150KHz to 30MHz shall not exceed the Limit table as below.

| Frequency range | Lir dB(| nits (uV) |
|-----------------|------------|--------------|
| MHz | Quasi-peak | Average |
| 0.15 to 0.50 | 66 to 56 | 56 to 46 |
| 0.50 to 5 | 56 | 46 |
| 5 to 30 | 60 | 50 |

Note

- 1. The lower limit shall apply at the transition frequencies
- 2. The limit decreases linearly with the logarithm of the frequency in the range 0.15 MHz to 0.50 MHz.

6.2 **Measurement Equipment Used:**

| SGS Conducted Emission Test Site No.A | | | | | | | | | | |
|---------------------------------------|--------------|-------------------|-----------------|-------------|-------------|--|--|--|--|--|
| Name of Equipment | Manufacturer | Model | Serial Number | Calibration | Calibration | | | | | |
| Name of Equipment | Manufacturer | Model | Seriai Nullibei | Date | Due | | | | | |
| EMI Test Receiver | R&S | ESCI 7 | 100924 | 05/10/2013 | 05/09/2014 | | | | | |
| Coaxial Cables | N/A | N30N30-1042-150cm | N/A | 02/07/2013 | 02/06/2014 | | | | | |
| LISN | SCHWARZBECK | NSLK 8127 | 8127-648 | 06/17/2012 | 06/16/2014 | | | | | |
| Pulse Limit | narda | PL01 | 1110X30602 | 08/14/2013 | 08/13/2014 | | | | | |
| Test Software | Farad | EZ-EMC | Ver. SGS-03A1 | N.C.R. | N.C.R. | | | | | |

EUT Setup:

- 1. The conducted emission tests were performed in the test site, using the setup in accordance with the ANSI C63.4:2009.
- 2. The AC/DC Power adaptor of EUT was plug-in LISN. The EUT was placed flushed with the rear of the table.
- 3. The LISN was connected with 120Vac/60Hz power source.

Unless otherwise stated the results shown in this test report refer only to the sample(s) tested and such sample(s) are retained for 90 days only.

除非另有說明,此報告結果僅對測試之樣品負責,同時此樣品僅保留90天。本報告未經本公司書面許可,不可部份複製。
This document is issued by the Company subject to its General Conditions of Service printed overleaf, available on request or accessible at www.sgs.com/terms_and_conditions.htm and, for electronic format documents, subject to Terms and Conditions for Electronic Documents at www.sgs.com/terms-e-document.htm. Attention is drawn to the limitation of liability, indemnification and jurisdiction issues defined therein. Any holder of this document is advised that information contained hereon reflects the Company's findings at the time of its intervention only and within the limits of Client's instructions, if any. The Company's sole responsibility is to its Client and this document does not exonerate parties to a transaction from exercising all their rights and obligations under the transaction documents. This document cannot be reproduced except in full, without prior written approval of the Company. Any unauthorized alteration, forgery or falsification of the content or appearance of this document is unlawful and offenders may be prosecuted to the fullest extent of the law

> t (886-2) 2299-3279 f (886-2) 2298-0488 www.tw.sgs.com

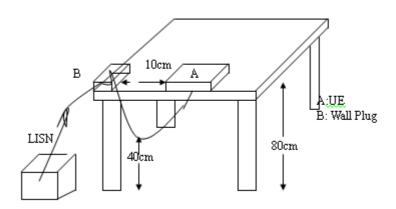
No.134,WuKungRoad,NewTaipeiIndustrialPark,WukuDistrict,NewTaipeiCity,Taiwan24803/新北市五股區新北產業園區五工路 134 號



Report No.: E2/2013/A0006 **Issue Date: Nov. 18, 2013**

Page: 16 of 118

6.4 Test SET-UP (Block Diagram of Configuration)



Measurement Procedure:

- 1. The EUT was placed on a table which is 0.8m above ground plane.
- 2. Maximum procedure was performed on the six highest emissions to ensure EUT compliance.
- 3. Repeat above procedures until all phases of power being supplied by given UE are completed

Measurement Result:

Note: Refer to next page for measurement data and plots.

Note2: The * reveals the worst-case results that closet to the limit

Unless otherwise stated the results shown in this test report refer only to the sample(s) tested and such sample(s) are retained for 90 days only 除非另有說明,此報告結果僅對測試之樣品負責,同時此樣品僅保留旬天。本報告未經本公司書面許可,不可都份複製。
This document is issued by the Company subject to its General Conditions of Service printed overleaf, available on request or accessible at <u>www.sgs.com/terms_and_conditions.htm</u> and, for elec-

tronic format documents, subject to Terms and Conditions for Electronic Documents at www.sgs.com/terms-e-document.htm. Attention is drawn to the limitation of liability, indemnification and jurisdiction issues defined therein. Any holder of this document is advised that information contained hereon reflects the Company's findings at the time of its intervention only and within the limits of Client's instructions, if any. The Company's sole responsibility is to its Client and this document does not exonerate parties to a transaction from exercising all their rights and obligations under the transaction documents. This document cannot be reproduced except in full, without prior written approval of the Company. Any unauthorized alteration, forgery or falsification of the content or appearance of this document is unlawful and offenders may be prosecuted to the fullest extent of the law.

台灣檢驗科技股份有限公司

SGS Taiwan Ltd.

t (886-2) 2299-3279

f (886-2) 2298-0488

No.134,WuKungRoad,NewTaipeiIndustrialPark,WukuDistrict,NewTaipeiCity,Taiwan24803/新北市五股區新北產業園區五工路 134 號 www.tw.sqs.com

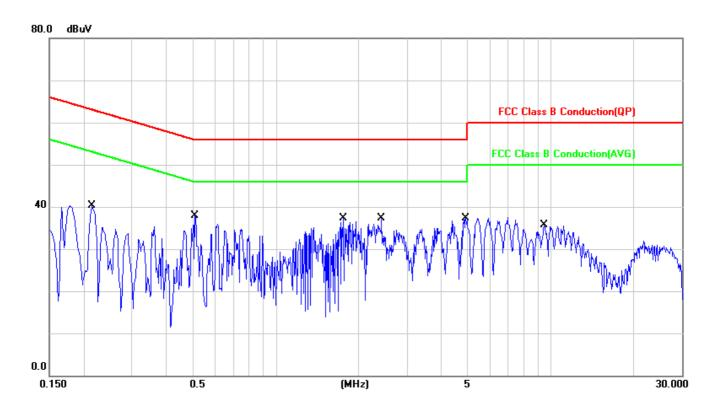


Report No.: E2/2013/A0006 **Issue Date: Nov. 18, 2013**

Page: 17 of 118

AC POWER LINE CONDUCTED EMISSION TEST DATA

| Operation Mode: | Operation mode | | | Test Date: | Oct. 30, 2013 |
|-----------------|----------------|-----------|------|------------|---------------|
| Temperature: | 26 ℃ | Humidity: | 60 % | Test By: | Vito |
| | | | | Probe: | L1/N |



| No. | Mk. | Freq.€ | Reading€ | Factor₽ | Measurement+ | Limit↔ | Over↔ | Detector← | Comment4 ³ |
|-----|-----|---------------------|----------|---------|--------------|---------|---------|-----------|-----------------------|
| 47 | ٦ | (MHz)¢ [□] | dBuV₽ | (dB)₽ | (dBuV)↔ | (dBuV)₽ | (dB)↔ | ₽ | ÷ |
| 1↔ | ÷ | 0.2140₽ | 39.73₽ | 0.51₽ | 40.24₽ | 63.05₽ | -22.81↔ | QP₽ | 4 |
| 2↔ | *42 | 0.5100₽ | 37.34₽ | 0.54₽ | 37.88₽ | 56.00₽ | -18.12↔ | QP₽ | 4 |
| 3↔ | ÷ | 1.7620₽ | 36.63₽ | 0.62₽ | 37.25₽ | 56.00₽ | -18.75₽ | QP₄⋾ | ₽ |
| 447 | ٦ | 2.4260₽ | 36.75₽ | 0.65₽ | 37.40₽ | 56.00₽ | -18.60↔ | QP₄⋾ | ₽ |
| 5↔ | t) | 4.9220₽ | 36.48₽ | 0.76₽ | 37.24₽ | 56.00₽ | -18.76↔ | QP₽ | 4 |
| 64□ | ٦ | 9.4580₽ | 34.75₽ | 0.97₽ | 35.72₽ | 60.00₽ | -24.28₽ | QP₄⋾ | ₽ |

Unless otherwise stated the results shown in this test report refer only to the sample(s) tested and such sample(s) are retained for 90 days only.
除非另有說明,此報告結果僅對測試之樣品負責,同時此樣品僅保留90天。本報告未經本公司書面許可,不可部份複製。
This document is issued by the Company subject to its General Conditions of Service printed overleaf, available on request or accessible at www.sgs.com/terms and conditions.htm and, for electronic format documents, subject to Terms and Conditions for Electronic Documents at www.sgs.com/terms e-document.htm. Attention is drawn to the limitation of liability, indemnification and jurisdiction issues defined therein. Any holder of this document is advised that information contained hereon reflects the Company's findings at the time of its intervention only and within the limits of the state of Client's instructions, if any. The Company's sole responsibility is to its Client and this document does not exonerate parties to a transaction from exercising all their rights and obligations under the transaction documents. This document cannot be reproduced except in full, without prior written approval of the Company. Any unauthorized alteration, forgery or falsification of the content or appearance of this document is unlawful and offenders may be prosecuted to the fullest extent of the law.

SGS Taiwan Ltd. No.134,WuKungRoad,NewTaipeiIndustrialPark,WukuDistrict,NewTaipeiCity,Taiwan24803/新北市五股區新北產業園區五工路 134 號

台灣檢驗科技股份有限公司

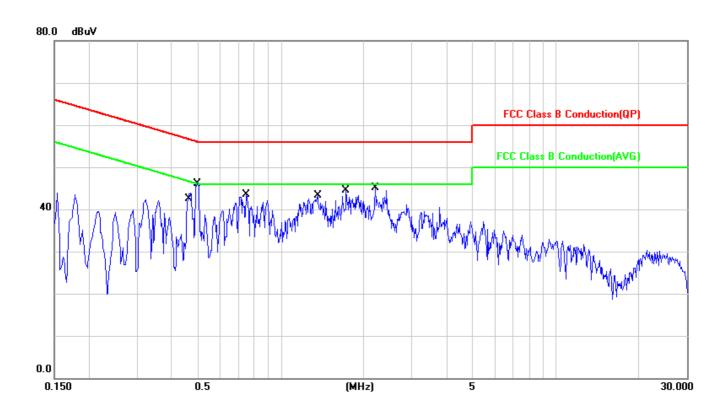
t (886-2) 2299-3279

f (886-2) 2298-0488



Report No.: E2/2013/A0006 **Issue Date: Nov. 18, 2013**

Page: 18 of 118



| No. | Mk | Freq. | Reading€ | Factor€ | Measurement- | Limit+ ³ | Over⊎ | Detector* | Comment+ |
|-----|-----|---------|----------|---------|--------------|---------------------|---------|-----------|----------|
| 43 | 42 | (MHz)√ | dBuV₽ | (dB)₽ | (dBuV)₽ | (dBuV)₁□ | (dB)↔ | 47 | ₽ |
| 1↔ | ÷ | 0.4563₽ | 42.60₽ | 0.18₽ | 42.78₽ | 56.76₽ | -13.98₽ | QP₄⋾ | ₽ |
| 2↔ | 42 | 0.4563₽ | 38.70₽ | 0.18₽ | 38.88₽ | 46.76₽ | -7.88₽ | AVG€ | ₽ |
| 342 | ٦ | 0.5001₽ | 44.80₽ | 0.20₽ | 45.00₽ | 56.00₽ | -11.00₽ | QP₄⋾ | ₽ |
| 4↔ | *47 | 0.5001₽ | 40.60₽ | 0.20₽ | 40.80₽ | 46.00₽ | -5.20₽ | AVG₽ | ₽ |
| 540 | ٦ | 0.7513₽ | 41.00₽ | 0.21₽ | 41.21₽ | 56.00₽ | -14.79₽ | QP₄⋾ | ₽ |
| 64□ | 47 | 0.7513₽ | 35.20₽ | 0.21₽ | 35.41₽ | 46.00₽ | -10.59₽ | AVG₽ | ₽ |
| 7₽ | ٦ | 1.3618₽ | 38.80₽ | 0.26₽ | 39.06₽ | 56.00₽ | -16.94₽ | QP₄⋾ | ₽ |
| 842 | ٦ | 1.3618₽ | 32.70₽ | 0.26₽ | 32.96₽ | 46.00₽ | -13.04₽ | AVG₽ | ₽ |
| 942 | 42 | 1.7316₽ | 38.40₽ | 0.28₽ | 38.68₽ | 56.00₽ | -17.32₽ | QP₊□ | ₽ |
| 10↩ | ٦ | 1.7316₽ | 32.20₽ | 0.28₽ | 32.48₽ | 46.00₽ | -13.52₽ | AVG₽ | ₽ |
| 11₽ | ٦ | 2.2040₽ | 38.80₽ | 0.32₽ | 39.12₽ | 56.00₽ | -16.88₽ | QP₄⋾ | ė. |
| 12₽ | ÷, | 2.2040₽ | 32.80₽ | 0.32₽ | 33.12₽ | 46.00₽ | -12.88₽ | AVG₽ | ₽ |

Unless otherwise stated the results shown in this test report refer only to the sample(s) tested and such sample(s) are retained for 90 days only. 除非另有說明,此報告結果僅對測試之樣品負責,同時此樣品僅保留90天。本報告未經本公司書面許可,不可部份複製。
This document is issued by the Company subject to its General Conditions of Service printed overleaf, available on request or accessible at www.sgs.com/terms and conditions.htm and, for electronic format documents, subject to Terms and Conditions for Electronic Documents at www.sgs.com/terms e-document.htm. Attention is drawn to the limitation of liability, indemnification and jurisdiction issues defined therein. Any holder of this document is advised that information contained hereon reflects the Company's findings at the time of its intervention only and within the limits of Client's instructions, if any. The Company's sole responsibility is to its Client and this document does not exonerate parties to a transaction from exercising all their rights and obligations under the transaction documents. This document cannot be reproduced except in full, without prior written approval of the Company. Any unauthorized alteration, forgery or falsification of the content or appearance of this document is undertile and first documents. pearance of this document is unlawful and offenders may be prosecuted to the fullest extent of the law.

SGS Taiwan Ltd. No.134,WuKungRoad,NewTaipeiIndustrialPark,WukuDistrict,NewTaipeiCity,Taiwan24803/新北市五股區新北產業園區五工路 134 號



Report No.: E2/2013/A0006 **Issue Date: Nov. 18, 2013**

Page: 19 of 118

PEAK OUTPUT POWER MEASUREMENT

7.1 **Standard Applicable:**

According to §15.247 (b)

- (3) For systems using digital modulation in the 902-928 MHz, 2400-2483.5 MHz, and 5725-5850 MHz bands: 1 Watt. As an alternative to a peak power measurement, compliance with the one Watt limit can be based on a measurement of the maximum conducted output power. Maximum Conducted Output Power is defined as the total transmit power delivered to all antennas and antenna elements averaged across all symbols in the signaling alphabet when the transmitter is operating at its maximum power control level. Power must be summed across all antennas and antenna elements. The average must not include any time intervals during which the transmitter is off or is transmitting at a reduced power level. If multiple modes of operation are possible (e.g., alternative modulation methods), the maximum conducted output power is the highest total transmit power occurring in any mode.
- (4) The conducted output power limit specified in paragraph (b) of this section is based on the use of antennas with directional gains that do not exceed 6 dBi. Except as shown in paragraph (c) of this section, if transmitting antennas of directional gain greater than 6 dBi are used, the conducted output power from the intentional radiator shall be reduced below the stated values in paragraphs (b)(1), (b)(2), and (b)(3) of this section, as appropriate, by the amount in dB that the directional gain of the antenna exceeds 6 dBi.

7.2 **Measurement Equipment Used:**

| 12 Manual Chief Equipment Court | | | | | | | | | | | |
|---------------------------------|-------------------------|--------------|----------------|-------------|-------------|--|--|--|--|--|--|
| | SGS Conducted Room(ALL) | | | | | | | | | | |
| Name of Equipment | Manufacturer | Model | Serial Number | Calibration | Calibration | | | | | | |
| | | | | Date | Due | | | | | | |
| Spectrum Analyzer | Agilent | N9010A | MY51440121 | 02/13/2012 | 02/12/2014 | | | | | | |
| Power Meter | Anritsu | ML2496A | 1326001 | 06/28/2013 | 06/27/2014 | | | | | | |
| Power Sensor | Anritsu | MA2411B | 917032 | 02/08/2012 | 02/07/2014 | | | | | | |
| DC Power Supply | HOLA | DP-3003 | 001 | N.C.R. | N.C.R. | | | | | | |
| Coaxial Cable | WOKEN | conducted #2 | 001 | 12/21/2012 | 12/20/2013 | | | | | | |
| DC Block | Mini-Circuits | BLK-18-S+ | 002 | 12/21/2012 | 12/20/2013 | | | | | | |
| Splitter | RF-LAMBAD | RFLT2W1G18G | 11-JSPF412-018 | 12/21/2012 | 12/20/2013 | | | | | | |
| Attenuator | Mini-Circuits | BW-S10W2+ | 002 | 12/21/2012 | 12/20/2013 | | | | | | |
| Temperature Chamber | TERCHY | MHK-120LK | 1020582 | 06/20/2013 | 06/19/2014 | | | | | | |

Unless otherwise stated the results shown in this test report refer only to the sample(s) tested and such sample(s) are retained for 90 days only.

除非另有說明,此報告結果僅對測試之樣品負責,同時此樣品僅保留90天。本報告未經本公司書面許可,不可部份複製。
This document is issued by the Company subject to its General Conditions of Service printed overleaf, available on request or accessible at www.sgs.com/terms_and_conditions.htm and, for electronic format documents, subject to Terms and Conditions for Electronic Documents at www.sgs.com/terms-e-document.htm. Attention is drawn to the limitation of liability, indemnification and jurisdiction issues defined therein. Any holder of this document is advised that information contained hereon reflects the Company's findings at the time of its intervention only and within the limits of Client's instructions, if any. The Company's sole responsibility is to its Client and this document does not exonerate parties to a transaction from exercising all their rights and obligations under the transaction documents. This document cannot be reproduced except in full, without prior written approval of the Company. Any unauthorized alteration, forgery or falsification of the content or appearance of this document is unlawful and offenders may be prosecuted to the fullest extent of the law

SGS Taiwan Ltd. No.134,WuKungRoad,NewTaipeiIndustrialPark,WukuDistrict,NewTaipeiCity,Taiwan24803/新北市五股區新北產業園區五工路 134 號 t (886-2) 2299-3279

台灣檢驗科技股份有限公司

f (886-2) 2298-0488

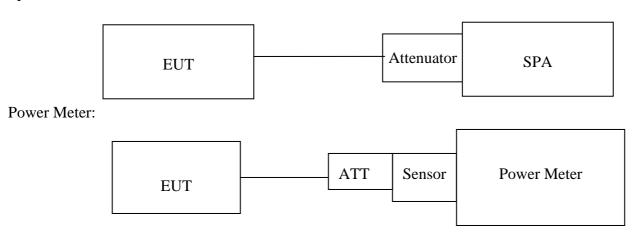


Report No.: E2/2013/A0006 **Issue Date: Nov. 18, 2013**

Page: 20 of 118

Test Set-up: 7.3

Spectrum:



Measurement Procedure:

- 1. Place the EUT on the table and set it in transmitting mode.
- 2. Remove the antenna from the EUT and then connect a low loss RF cable from the antenna port to the power meter or spectrum. (**Peak power setting on Spectrum:** Channel power function, RBW = 1MHz, VBW = 3MHz, Span: 30/60MHz, Detector =peak, Sweep = Auto. Setting on spectrum is adjusted based on the mandatory procedure in 9.1.2 of the KDB558074). Power Meter is used as the auxiliary test equipment to conduct the output power measurement. 9.1.3 in KDB558074 is followed.
- (Avg. power setting on Spectrum: Channel power function, RBW = 1MHz, VBW = 3MHz, Span: 30/60MHz, Detector =Avg., Trace avg =100, Sweep = Auto, Setting on spectrum is adjusted based on the mandatory procedure in 9.2.2.4 of the KDB558074). Power Meter is used as the auxiliary test equipment to conduct the output power measurement. 9.2.3, option 3 in KDB558074 is followed.
- 3. Record the max. Reading as observed from Spectrum or Power Meter.
- 4. Repeat above procedures until all frequency of interest measured was complete.

Formula:

 $Duty\ Cycle = Ton/(Ton+Toff)$

Unless otherwise stated the results shown in this test report refer only to the sample(s) tested and such sample(s) are retained for 90 days only. 除非另有說明,此報告結果僅對測試之樣品負責,同時此樣品僅保留90天。本報告未經本公司書面許可,不可部份複製。

This document is issued by the Company subject to its General Conditions of Service printed overleaf, available on request or accessible at www.sgs.com/terms and conditions.htm and, for electronic format documents, subject to Terms and Conditions for Electronic Documents at www.sgs.com/terms-e-document.htm. Attention is drawn to the limitation of liability, indemnification and jurisdiction issues defined therein. Any holder of this document is advised that information contained hereon reflects the Company's findings at the time of its intervention only and within the limits of Client's instructions, if any. The Company's sole responsibility is to its Client and this document does not exonerate parties to a transaction from exercising all their rights and obligations under the transaction documents. This document cannot be reproduced except in full, without prior written approval of the Company. Any unauthorized alteration, forgery or falsification of the content or appearance of this document is unlawful and offenders may be prosecuted to the fullest extent of the law.

> f (886-2) 2298-0488 www.tw.sqs.com

No.134,WuKungRoad,NewTaipeiIndustrialPark,WukuDistrict,NewTaipeiCity,Taiwan24803/新北市五股區新北產業園區五工路 134 號



Report No.: E2/2013/A0006 **Issue Date: Nov. 18, 2013**

Page: 21 of 118

Test Procedure:

Set span = 0, RBW = 1MHz, VBW = 3MHz, Detector = PeakDuty Cycle:

| | Duty Cycle | Duty Factor (dBm) |
|----------------------|-------------------|----------------------|
| 802.11b | 1.000 | 0.0000 |
| 802.11g | 0.972 | 0.1235 |
| 802.11n_20 (2.4G) | 0.972 | 0.1219 |
| 802.11a | 0.972 | 0.1235 |
| 802.11n_20 (5G) | 0.970 | 0.1316 |

Unless otherwise stated the results shown in this test report refer only to the sample(s) tested and such sample(s) are retained for 90 days only. 除非另有說明,此報告結果僅對測試之樣品負責,同時此樣品僅保留90天。本報告未經本公司書面許可,不可部份複製。
This document is issued by the Company subject to its General Conditions of Service printed overleaf, available on request or accessible at www.sgs.com/terms and conditions.htm and, for electronic format documents, subject to Terms and Conditions for Electronic Documents at www.sgs.com/terms e-document.htm. Attention is drawn to the limitation of liability, indemnification and jurisdiction issues defined therein. Any holder of this document is advised that information contained hereon reflects the Company's findings at the time of its intervention only and within the limits of Client's instructions, if any. The Company's sole responsibility is to its Client and this document does not exonerate parties to a transaction from exercising all their rights and obligations under the transaction documents. This document cannot be reproduced except in full, without prior written approval of the Company. Any unauthorized alteration, forgery or falsification of the content or apparate is unleaded and any the prospected to the full lest extent of the law. pearance of this document is unlawful and offenders may be prosecuted to the fullest extent of the law. SGS Taiwan Ltd.

No.134,WuKungRoad,NewTaipeiIndustrialPark,WukuDistrict,NewTaipeiCity,Taiwan24803/新北市五股區新北產業園區五工路 134 號

台灣檢驗科技股份有限公司 t (886-2) 2299-3279

f (886-2) 2298-0488

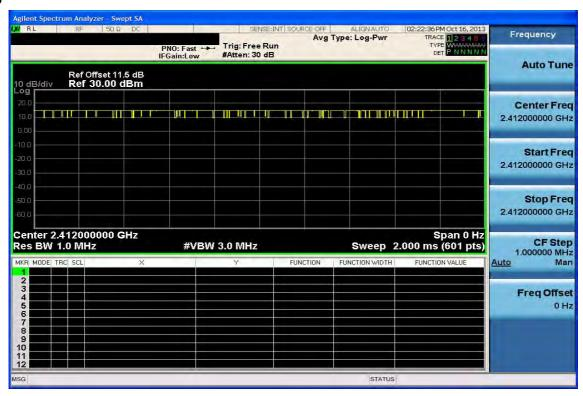


Report No.: E2/2013/A0006 **Issue Date: Nov. 18, 2013**

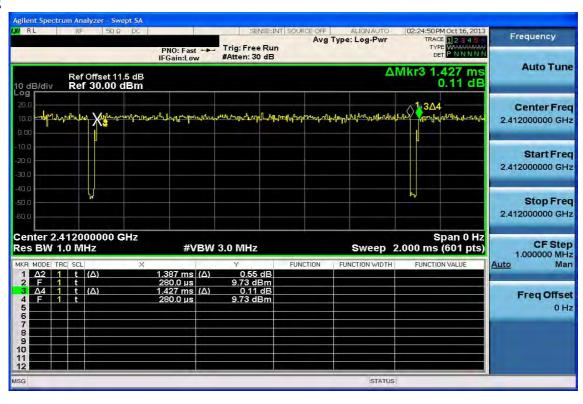
Page: 22 of 118

Duty Factor:

802.11 b



802.11 g



Unless otherwise stated the results shown in this test report refer only to the sample(s) tested and such sample(s) are retained for 90 days only. 除非另有說明,此報告結果僅對測試之樣品負責,同時此樣品僅保留90天。本報告未經本公司書面許可,不可部份複製。
This document is issued by the Company subject to its General Conditions of Service printed overleaf, available on request or accessible at www.sgs.com/terms and conditions.htm and, for electronic format documents, subject to Terms and Conditions for Electronic Documents at www.sgs.com/terms e-document.htm. Attention is drawn to the limitation of liability, indemnification and jurisdiction issues defined therein. Any holder of this document is advised that information contained hereon reflects the Company's findings at the time of its intervention only and within the limits of Client's instructions, if any. The Company's sole responsibility is to its Client and this document does not exonerate parties to a transaction from exercising all their rights and obligations under the transaction documents. This document cannot be reproduced except in full, without prior written approval of the Company. Any unauthorized alteration, forgery or falsification of the content or appearance of this document is unlawful and offenders may be prosecuted to the fullest extent of the law.

No.134,WuKungRoad,NewTaipeiIndustrialPark,WukuDistrict,NewTaipeiCity,Taiwan24803/新北市五股區新北產業園區五工路 134 號

台灣檢驗科技股份有限公司

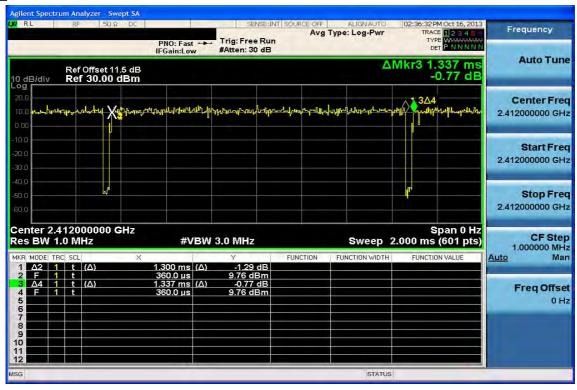
t (886-2) 2299-3279

f (886-2) 2298-0488

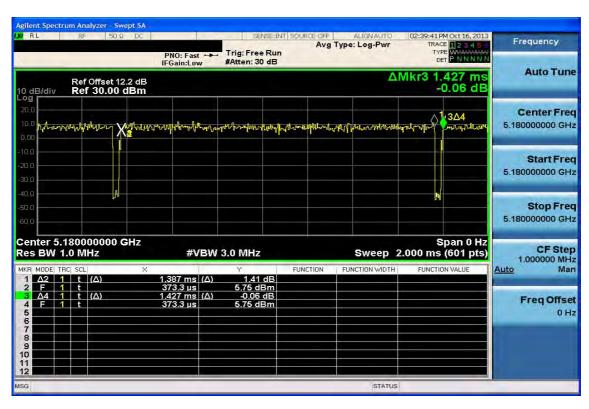
Report No.: E2/2013/A0006 Issue Date: Nov. 18, 2013

Page: 23 of 118

802.11 n 20 MHz



802.11a



Unless otherwise stated the results shown in this test report refer only to the sample(s) tested and such sample(s) are retained for 90 days only.

除非另有說明,此報告結果僅對測試之樣品負責,同時此樣品僅保留90天。本報告未經本公司書面許可,不可部份複製。
This document is issued by the Company subject to its General Conditions of Service printed overleaf, available on request or accessible at www.sgs.com/terms and conditions.htm and, for electronic format documents, subject to Terms and Conditions for Electronic Documents at www.sgs.com/terms and conditions.htm and, for electronic format documents, subject to Terms and Conditions for Electronic Documents at www.sgs.com/terms and conditions.htm and, for electronic Documents at www.sgs.com/terms and conditions.htm and, for electronic Documents at www.sgs.com/terms and conditions.htm and, for electronic Document, htm.

Attention is drawn to the limitation of liability, indemnification and jurisdiction issues defined therein. Any holder of this document is at the time of its intervention only and within the limits of Client's instructions, if any. The Company's sole responsibility is to its Client and this document does not exonerate parties to a transaction from exercising all their rights and obligations under the transaction documents. This document cannot be reproduced except in full, without prior written approval of the Company. Any unauthorized alteration, forgery or falsification of the content or appearance of this document is unlawful and offenders may be prosecuted to the fullest extent of the law.

No.134, WuKungRoad, NewTaipeiIndustrialPark, WukuDistrict, NewTaipeiCity, Taiwan24803/新北市五股區新北產業園區五工路 134 號

台灣檢驗科技股份有限公司

t (886-2) 2299-3279

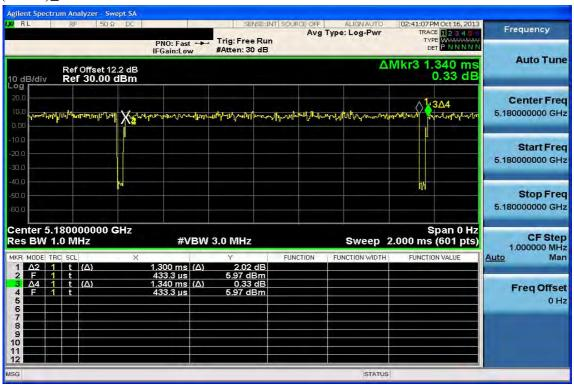
f (886-2) 2298-0488



Report No.: E2/2013/A0006 **Issue Date: Nov. 18, 2013**

Page: 24 of 118

802.11 n (5GHz)_20M



Unless otherwise stated the results shown in this test report refer only to the sample(s) tested and such sample(s) are retained for 90 days only.
除非另有說明,此報告結果僅對測試之樣品負責,同時此樣品僅保留90天。本報告未經本公司書面許可,不可部份複製。
This document is issued by the Company subject to its General Conditions of Service printed overleaf, available on request or accessible at www.sgs.com/terms and conditions.htm and, for electronic format documents, subject to Terms and Conditions for Electronic Documents at www.sgs.com/terms e-document.htm. Attention is drawn to the limitation of liability, indemnification and jurisdiction issues defined therein. Any holder of this document is advised that information contained hereon reflects the Company's findings at the time of its intervention only and within the limits of the state of Client's instructions, if any. The Company's sole responsibility is to its Client and this document does not exonerate parties to a transaction from exercising all their rights and obligations under the transaction documents. This document cannot be reproduced except in full, without prior written approval of the Company. Any unauthorized alteration, forgery or falsification of the content or appearance of this document is unlawful and offenders may be prosecuted to the fullest extent of the law.

No.134,WuKungRoad,NewTaipeilndustrialPark,WukuDistrict,NewTaipeiCity,Taiwan24803/新北市五股區新北產業園區五工路 134 號

台灣檢驗科技股份有限公司

t (886-2) 2299-3279

f (886-2) 2298-0488



Report No.: E2/2013/A0006 **Issue Date: Nov. 18, 2013**

Page: 25 of 118

7.5 **Measurement Result:**

802.11b

| | | | Peak Power Output (dBm) | | | | | | | | |
|-----|-----------|-------|-------------------------|-------|-------|-----------------|--|--|--|--|--|
| CII | Frequency | | Dogwined Limit | | | | | | | | |
| СН | (MHz) | 11 | Required Limit | | | | | | | | |
| 1 | 2412 | 22.47 | 22.41 | 22.19 | 22.18 | 1 Watt = 30 dBm | | | | | |
| 6 | 2437 | 22.70 | 22.56 | 22.47 | 22.46 | 1 Watt = 30 dBm | | | | | |
| 11 | 2462 | 22.79 | 22.77 | 22.53 | 22.53 | 1 Watt = 30 dBm | | | | | |

| | | | Average Power Output (dBm) | | | | | | | | | |
|-----|-----------|-------|----------------------------|-----------------|-------|-----------------|--|--|--|--|--|--|
| CII | Frequency | | Data | Decembed I imit | | | | | | | | |
| СН | (MHz) | 1 | 11 | Required Limit | | | | | | | | |
| 1 | 2412 | 20.27 | 20.25 | 20.24 | 20.18 | 1 Watt = 30 dBm | | | | | | |
| 6 | 2437 | 20.56 | 20.54 | 20.52 | 20.49 | 1 Watt = 30 dBm | | | | | | |
| 11 | 2462 | 20.64 | 20.63 | 20.61 | 20.60 | 1 Watt = 30 dBm | | | | | | |

802.11g

| | | | Peak Power Output(dBm) | | | | | | | | |
|-----|-----------|-------|------------------------|-------|-------|-------|-------|-------|-------|-----------------|--|
| CII | Frequency | | | | Data | Rate | | | | Degrained Limit | |
| СН | (MHz) | 6 | 9 | 12 | 18 | 24 | 36 | 48 | 54 | Required Limit | |
| 1 | 2412 | 22.79 | 22.75 | 22.44 | 22.28 | 22.63 | 22.46 | 22.16 | 22.07 | 1 Watt = 30 dBm | |
| 6 | 2437 | 23.02 | 22.96 | 22.56 | 22.47 | 22.87 | 22.61 | 22.32 | 22.13 | 1 Watt = 30 dBm | |
| 11 | 2462 | 23.05 | 22.99 | 22.44 | 22.56 | 22.95 | 22.57 | 22.42 | 22.19 | 1 Watt = 30 dBm | |

| | | | | | Bm) | | | | | | | | |
|----|------------------------|-------|-------|-------|-------|-------|-------|-------|-------|-----------------|--|--|--|
| СН | CH Frequency Data Rate | | | | | | | | | Dogwined Limit | | | |
| СН | (MHz) | 6 | 9 | 12 | 18 | 24 | 36 | 48 | 54 | Required Limit | | | |
| 1 | 2412 | 13.09 | 12.99 | 12.43 | 12.38 | 12.20 | 12.19 | 11.55 | 11.56 | 1 Watt = 30 dBm | | | |
| 6 | 2437 | 13.25 | 13.22 | 12.71 | 12.61 | 12.55 | 12.40 | 11.77 | 11.71 | 1 Watt = 30 dBm | | | |
| 11 | 2462 | 13.41 | 13.32 | 12.83 | 12.74 | 12.67 | 12.52 | 11.95 | 11.83 | 1 Watt = 30 dBm | | | |

Unless otherwise stated the results shown in this test report refer only to the sample(s) tested and such sample(s) are retained for 90 days only. 除非另有說明,此報告結果僅對測試之樣品負責,同時此樣品僅保留90天。本報告未經本公司書面許可,不可部份複製。
This document is issued by the Company subject to its General Conditions of Service printed overleaf, available on request or accessible at www.sgs.com/terms and conditions.htm and, for electronic format documents, subject to Terms and Conditions for Electronic Documents at www.sgs.com/terms e-document.htm. Attention is drawn to the limitation of liability, indemnification and jurisdiction issues defined therein. Any holder of this document is advised that information contained hereon reflects the Company's findings at the time of its intervention only and within the limits of Client's instructions, if any. The Company's sole responsibility is to its Client and this document does not exonerate parties to a transaction from exercising all their rights and obligations under the transaction documents. This document cannot be reproduced except in full, without prior written approval of the Company. Any unauthorized alteration, forgery or falsification of the content or apparate is unleaded and any the prospected to the full lest extent of the law. pearance of this document is unlawful and offenders may be prosecuted to the fullest extent of the law.

SGS Taiwan Ltd.

No.134,WuKungRoad,NewTaipeiIndustrialPark,WukuDistrict,NewTaipeiCity,Taiwan24803/新北市五股區新北產業園區五工路 134 號



Report No.: E2/2013/A0006 **Issue Date: Nov. 18, 2013**

Page: 26 of 118

802.11n 20M

| | | | Peak Power Output(dBm) | | | | | | | | | |
|-----------|-----------|-----------|------------------------|-------|-------|-------|-------|-------|----------|--------------------|--|--|
| СН | Frequency | Data Rate | | | | | | | Required | | | |
| CH (MHz) | (MHz) | MCS0 | MCS1 | MCS2 | MCS3 | MCS4 | MCS5 | MCS6 | MCS7 | Limit | | |
| 1 | 2412 | 22.71 | 22.56 | 22.30 | 22.21 | 22.43 | 22.28 | 21.83 | 21.86 | 1 Watt = 30 dBm | | |
| 6 | 2437 | 22.85 | 22.60 | 22.42 | 22.67 | 22.53 | 22.46 | 22.01 | 22.04 | 1 Watt = 30 dBm | | |
| 11 | 2462 | 22.93 | 22.77 | 22.47 | 22.85 | 22.84 | 22.88 | 22.39 | 22.13 | 1 Watt = 30 dBm | | |

| | | | Average Power Output(dBm) | | | | | | | | | |
|------|-----------|-----------|---------------------------|-------|-------|-------|-------|-------|-------|--------------------|--|--|
| CII | Frequency | Data Rate | | | | | | | | Required | | |
| CH (| (MHz) | MCS0 | MCS1 | MCS2 | MCS3 | MCS4 | MCS5 | MCS6 | MCS7 | Limit | | |
| 1 | 2412 | 12.91 | 12.61 | 12.13 | 12.11 | 12.10 | 11.44 | 11.38 | 11.48 | 1 Watt = 30 dBm | | |
| 6 | 2437 | 13.16 | 12.66 | 12.51 | 12.43 | 12.31 | 11.71 | 11.65 | 11.68 | 1 Watt = 30 dBm | | |
| 11 | 2462 | 13.24 | 12.90 | 12.38 | 12.88 | 12.86 | 12.15 | 12.04 | 11.84 | 1 Watt = 30 dBm | | |

802.11a

| <u> </u> | 72.114 | | | | | | | | | |
|----------|-----------|-------|-------|-------|-------|-------|-------|-------|-------|-----------------|
| | | | | | | | | | | |
| CTT | Frequency | | | | Data | Rate | | | | |
| СН | (MHz) | 6 | 9 | 12 | 18 | 24 | 36 | 48 | 54 | Required Limit |
| 149 | 5745 | 19.73 | 19.61 | 18.68 | 18.82 | 19.71 | 19.59 | 19.30 | 19.16 | 1 Watt = 30 dBm |
| 157 | 5785 | 19.85 | 19.72 | 18.80 | 18.83 | 19.82 | 19.61 | 19.35 | 19.32 | 1 Watt = 30 dBm |
| 165 | 5825 | 19.39 | 19.28 | 18.47 | 18.46 | 19.37 | 19.17 | 18.95 | 18.72 | 1 Watt = 30 dBm |

| | | | Average Power Output(dBm) | | | | | | | | |
|-----|-----------|-----------|---------------------------|------|------|-------|------|------|------|-----------------|--|
| CTT | Frequency | Data Rate | | | | | | | | | |
| СН | (MHz) | 6 | 9 | 12 | 18 | 24 | 36 | 48 | 54 | Required Limit | |
| 149 | 5745 | 10.02 | 9.93 | 8.75 | 8.91 | 9.84 | 9.69 | 9.06 | 9.04 | 1 Watt = 30 dBm | |
| 157 | 5785 | 10.27 | 10.18 | 9.00 | 9.11 | 10.02 | 9.86 | 9.24 | 9.27 | 1 Watt = 30 dBm | |
| 165 | 5825 | 9.92 | 9.83 | 8.86 | 8.77 | 9.62 | 9.46 | 8.89 | 8.86 | 1 Watt = 30 dBm | |

Unless otherwise stated the results shown in this test report refer only to the sample(s) tested and such sample(s) are retained for 90 days only. 除非另有說明,此報告結果僅對測試之樣品負責,同時此樣品僅保留90天。本報告未經本公司書面許可,不可部份複製。
This document is issued by the Company subject to its General Conditions of Service printed overleaf, available on request or accessible at www.sgs.com/terms and conditions.htm and, for electronic format documents, subject to Terms and Conditions for Electronic Documents at www.sgs.com/terms e-document.htm. Attention is drawn to the limitation of liability, indemnification and jurisdiction issues defined therein. Any holder of this document is advised that information contained hereon reflects the Company's findings at the time of its intervention only and within the limits of Client's instructions, if any. The Company's sole responsibility is to its Client and this document does not exonerate parties to a transaction from exercising all their rights and obligations under the transaction documents. This document cannot be reproduced except in full, without prior written approval of the Company. Any unauthorized alteration, forgery or falsification of the content or apparate is unleaded and any the prospected to the full lest extent of the law. pearance of this document is unlawful and offenders may be prosecuted to the fullest extent of the law.

No.134,WuKungRoad,NewTaipeiIndustrialPark,WukuDistrict,NewTaipeiCity,Taiwan24803/新北市五股區新北產業園區五工路 134 號 SGS Taiwan Ltd.



Report No.: E2/2013/A0006 **Issue Date: Nov. 18, 2013**

Page: 27 of 118

802.11n (5GHz) 20M

| | | | | | · | | | | | |
|-----|-----------|-----------|-------|-------|-------|-------|-------|-------|-------|-----------------|
| CIT | Frequency | Data Rate | | | | | | | | |
| СН | (MHz) | MCS0 | MCS1 | MCS2 | MCS3 | MCS4 | MCS5 | MCS6 | MCS7 | Required Limit |
| 149 | 5745 | 19.61 | 18.91 | 18.72 | 19.47 | 19.44 | 19.26 | 19.04 | 19.13 | 1 Watt = 30 dBm |
| 157 | 5785 | 19.69 | 19.00 | 18.82 | 19.61 | 19.57 | 19.38 | 19.17 | 19.22 | 1 Watt = 30 dBm |
| 165 | 5825 | 19.19 | 18.55 | 18.40 | 19.18 | 19.11 | 19.08 | 18.64 | 18.68 | 1 Watt = 30 dBm |

| CII | Frequency | Data Rate | | | | | | | D . 11. | |
|-----|-----------|-----------|------|------|------|------|------|------|---------|-----------------|
| СН | (MHz) | MCS0 | MCS1 | MCS2 | MCS3 | MCS4 | MCS5 | MCS6 | MCS7 | Required Limit |
| 149 | 5745 | 9.94 | 8.79 | 8.67 | 9.75 | 9.56 | 8.90 | 8.83 | 8.94 | 1 Watt = 30 dBm |
| 157 | 5785 | 10.20 | 9.04 | 8.91 | 9.98 | 9.78 | 9.11 | 9.02 | 9.13 | 1 Watt = 30 dBm |
| 165 | 5825 | 9.80 | 8.75 | 8.63 | 9.61 | 9.39 | 8.82 | 8.76 | 8.81 | 1 Watt = 30 dBm |

* Note: The duty cycle factor is compensated back to obtain the maximum value of the measurement in average.

Unless otherwise stated the results shown in this test report refer only to the sample(s) tested and such sample(s) are retained for 90 days only. 除非另有說明,此報告結果僅對測試之樣品負責,同時此樣品僅保留90天。本報告未經本公司書面許可,不可部份複製。
This document is issued by the Company subject to its General Conditions of Service printed overleaf, available on request or accessible at www.sgs.com/terms and conditions.htm and, for electronic format documents, subject to Terms and Conditions for Electronic Documents at www.sgs.com/terms e-document.htm. Attention is drawn to the limitation of liability, indemnification and jurisdiction issues defined therein. Any holder of this document is advised that information contained hereon reflects the Company's findings at the time of its intervention only and within the limits of Client's instructions, if any. The Company's sole responsibility is to its Client and this document does not exonerate parties to a transaction from exercising all their rights and obligations under the transaction documents. This document cannot be reproduced except in full, without prior written approval of the Company. Any unauthorized alteration, forgery or falsification of the content or appearance of this document is undertile and first documents. pearance of this document is unlawful and offenders may be prosecuted to the fullest extent of the law.

No.134,WuKungRoad,NewTaipeiIndustrialPark,WukuDistrict,NewTaipeiCity,Taiwan24803/新北市五股區新北產業園區五工路 134 號

SGS Taiwan Ltd.



Report No.: E2/2013/A0006 **Issue Date: Nov. 18, 2013**

Page: 28 of 118

6dB BANDWIDTH

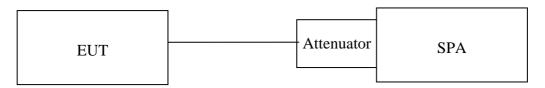
8.1 **Standard Applicable:**

According to §15.247(a)(2), Systems using digital modulation techniques may operate in the 902 - 928 MHz,2400 - 2483.5 MHz, and 5725 - 5850 MHz bands. The minimum 6 dB bandwidth shall be at least 500kHz.

8.2 **Measurement Equipment Used:**

| | SGS Conducted Room(ALL) | | | | | | | | | |
|---------------------|-------------------------|--------------|----------------|------------------------|-----------------------|--|--|--|--|--|
| Name of Equipment | Manufacturer | Model | Serial Number | Calibration | Calibration | | | | | |
| Spectrum Analyzer | Agilent | N9010A | MY51440121 | Date 02/13/2012 | Due 02/12/2014 | | | | | |
| Power Meter | Anritsu | ML2496A | 1326001 | 06/28/2013 | 06/27/2014 | | | | | |
| Power Sensor | Anritsu | MA2411B | 917032 | 02/08/2012 | 02/07/2014 | | | | | |
| DC Power Supply | HOLA | DP-3003 | 001 | N.C.R. | N.C.R. | | | | | |
| Coaxial Cable | WOKEN | conducted #2 | 001 | 12/21/2012 | 12/20/2013 | | | | | |
| DC Block | Mini-Circuits | BLK-18-S+ | 002 | 12/21/2012 | 12/20/2013 | | | | | |
| Splitter | RF-LAMBAD | RFLT2W1G18G | 11-JSPF412-018 | 12/21/2012 | 12/20/2013 | | | | | |
| Attenuator | Mini-Circuits | BW-S10W2+ | 002 | 12/21/2012 | 12/20/2013 | | | | | |
| Temperature Chamber | TERCHY | MHK-120LK | 1020582 | 06/20/2013 | 06/19/2014 | | | | | |

8.3 **Test Set-up:**



Unless otherwise stated the results shown in this test report refer only to the sample(s) tested and such sample(s) are retained for 90 days only. 除非另有說明,此報告結果僅對測試之樣品負責,同時此樣品僅保留90天。本報告未經本公司書面許可,不可部份複製。
This document is issued by the Company subject to its General Conditions of Service printed overleaf, available on request or accessible at www.sgs.com/terms and conditions.htm and, for electronic format documents, subject to Terms and Conditions for Electronic Documents at www.sqs.com/terms e-document.htm. Attention is drawn to the limitation of liability, indemnification and jurisdiction issues defined therein. Any holder of this document is advised that information contained hereon reflects the Company's findings at the time of its intervention only and within the limits of Client's instructions, if any. The Company's sole responsibility is to its Client and this document does not exonerate parties to a transaction from exercising all their rights and obligations under the transaction documents. This document cannot be reproduced except in full, without prior written approval of the Company. Any unauthorized alteration, forgery or falsification of the content or appearance of this document is unlawful and offenders may be prosecuted to the fullest extent of the law.

No.134,WuKungRoad,NewTaipeiIndustrialPark,WukuDistrict,NewTaipeiCity,Taiwan24803/新北市五股區新北產業園區五工路 134 號 台灣檢驗科技股份有限公司 t (886-2) 2299-3279 f (886-2) 2298-0488 www.tw.sqs.com

SGS Taiwan Ltd.



Report No.: E2/2013/A0006 **Issue Date: Nov. 18, 2013**

Page: 29 of 118

8.4 **Measurement Procedure:**

- 1. Place the EUT on the table and set it in transmitting mode.
- 2. Remove the antenna from the EUT and then connect a low loss RF cable from the antenna port to the spectrum analyzer.
- 3. Set the spectrum analyzer as RBW = 100 kHz, VBW = 3*RBW, Span = 30M/50MHz, Detector=Peak, Sweep=auto, the setting on spectrum is adjusted based on the procedure as guide in 8.1 option 1 of KDB558074.
- 4. Mark the peak frequency and –6dB (upper and lower) frequency.
- 5. Repeat above procedures until all frequency of interest measured was complete.

Measurement Result: 8.5

802.11b

| Frequency | Bandwidth | Limit | Result |
|-----------|-----------|-------|--------|
| (MHz) | (kHz) | (kHz) | |
| 2412 | 9134 | > 500 | PASS |
| 2437 | 9135 | > 500 | PASS |
| 2462 | 10000 | > 500 | PASS |

802.11g

| Frequency | Bandwidth | Limit | Result |
|-----------|-----------|-------|--------|
| (MHz) | (kHz) | (kHz) | |
| 2412 | 15690 | > 500 | PASS |
| 2437 | 15190 | > 500 | PASS |
| 2462 | 15510 | > 500 | PASS |

802.11n 20M

| Frequency | Bandwidth | Limit | Result |
|-----------|-----------|-------|--------|
| (MHz) | (kHz) | (kHz) | |
| 2412 | 15200 | > 500 | PASS |
| 2437 | 15200 | > 500 | PASS |
| 2462 | 15190 | > 500 | PASS |

Unless otherwise stated the results shown in this test report refer only to the sample(s) tested and such sample(s) are retained for 90 days only. 除非另有說明,此報告結果僅對測試之樣品負責,同時此樣品僅保留90天。本報告未經本公司書面許可,不可部份複製。
This document is issued by the Company subject to its General Conditions of Service printed overleaf, available on request or accessible at www.sgs.com/terms and conditions.htm and, for electronic format documents, subject to Terms and Conditions for Electronic Documents at www.sqs.com/terms e-document.htm. Attention is drawn to the limitation of liability, indemnification and jurisdiction issues defined therein. Any holder of this document is advised that information contained hereon reflects the Company's findings at the time of its intervention only and within the limits of Client's instructions, if any. The Company's sole responsibility is to its Client and this document does not exonerate parties to a transaction from exercising all their rights and obligations under the transaction documents. This document cannot be reproduced except in full, without prior written approval of the Company. Any unauthorized alteration, forgery or falsification of the content or appearance of this document is unlawful and offenders may be prosecuted to the fullest extent of the law.

SGS Taiwan Ltd. No.134,WuKungRoad,NewTaipeiIndustrialPark,WukuDistrict,NewTaipeiCity,Taiwan24803/新北市五股區新北產業園區五工路 134 號

台灣檢驗科技股份有限公司 t (886-2) 2299-3279

f (886-2) 2298-0488



Report No.: E2/2013/A0006 **Issue Date: Nov. 18, 2013**

Page: 30 of 118

802.11a

| Frequency | Bandwidth | Limit | Result |
|-----------|-----------|-------|--------|
| (MHz) | (kHz) | (kHz) | |
| 5745 | 15190 | > 500 | PASS |
| 5785 | 15780 | > 500 | PASS |
| 5825 | 15170 | > 500 | PASS |

802.11n (5GHz)_20M

| Frequency (MHz) | Bandwidth (kHz) | Limit (kHz) | Result |
|--------------------|--------------------|----------------|--------|
| 5745 | 16340 | > 500 | PASS |
| 5785 | 15200 | > 500 | PASS |
| 5825 | 15050 | > 500 | PASS |

* Note: Offset 11.5dB for 2.4G 802.11b/g, 802.11n_20

Offset 12.3dB for 5G 802.11a; Offset 11.5dB for 5G 802.11n_20

* Note: The diamond reveals X decibel level

*Refer to next page for plots

Unless otherwise stated the results shown in this test report refer only to the sample(s) tested and such sample(s) are retained for 90 days only. 除非另有說明,此報告結果僅對測試之樣品負責,同時此樣品僅保留90天。本報告未經本公司書面許可,不可部份複製。
This document is issued by the Company subject to its General Conditions of Service printed overleaf, available on request or accessible at www.sgs.com/terms and conditions.htm and, for electronic format documents, subject to Terms and Conditions for Electronic Documents at www.sgs.com/terms e-document.htm. Attention is drawn to the limitation of liability, indemnification and jurisdiction issues defined therein. Any holder of this document is advised that information contained hereon reflects the Company's findings at the time of its intervention only and within the limits of Client's instructions, if any. The Company's sole responsibility is to its Client and this document does not exonerate parties to a transaction from exercising all their rights and obligations under the transaction documents. This document cannot be reproduced except in full, without prior written approval of the Company. Any unauthorized alteration, forgery or falsification of the content or appearance of this document is undertile and first documents. pearance of this document is unlawful and offenders may be prosecuted to the fullest extent of the law.

SGS Taiwan Ltd.

No.134,WuKungRoad,NewTaipeiIndustrialPark,WukuDistrict,NewTaipeiCity,Taiwan24803/新北市五股區新北產業園區五工路 134 號

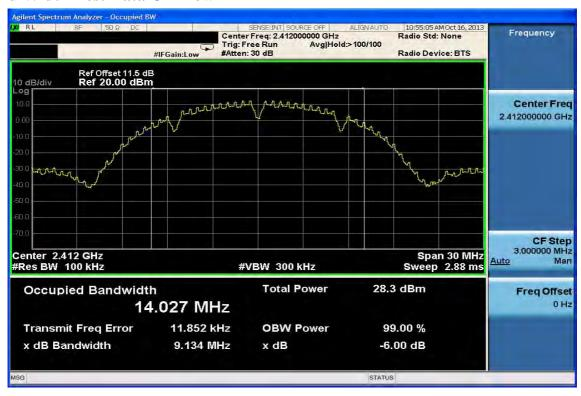


Report No.: E2/2013/A0006 **Issue Date: Nov. 18, 2013**

Page: 31 of 118

802.11b

6dB Band Width Test Data CH-Low



6dB Band Width Test Data CH-Mid



Unless otherwise stated the results shown in this test report refer only to the sample(s) tested and such sample(s) are retained for 90 days only.

除非另有說明,此報告結果僅對測試之樣品負責,同時此樣品僅保留90天。本報告未經本公司書面許可,不可部份複製。
This document is issued by the Company subject to its General Conditions of Service printed overleaf, available on request or accessible at www.sgs.com/terms_and_conditions.htm and, for electronic format documents, subject to Terms and Conditions for Electronic Documents at www.sgs.com/terms e-document.htm. Attention is drawn to the limitation of liability, indemnification and jurisdiction issues defined therein. Any holder of this document is advised that information contained hereon reflects the Company's findings at the time of its intervention only and within the limits of Client's instructions, if any. The Company's sole responsibility is to its Client and this document does not exonerate parties to a transaction from exercising all their rights and obligations under the transaction documents. This document cannot be reproduced except in full, without prior written approval of the Company. Any unauthorized alteration, forgery or falsification of the content or appearance of this document is unlawful and offenders may be prosecuted to the fullest extent of the law.

No.134,WuKungRoad,NewTaipeiIndustrialPark,WukuDistrict,NewTaipeiCity,Taiwan24803/新北市五股區新北產業園區五工路 134 號

台灣檢驗科技股份有限公司

t (886-2) 2299-3279

f (886-2) 2298-0488

Report No.: E2/2013/A0006 **Issue Date: Nov. 18, 2013**

Page: 32 of 118

6dB Band Width Test Data CH-High



802.11g

6dB Band Width Test Data CH-Low



Unless otherwise stated the results shown in this test report refer only to the sample(s) tested and such sample(s) are retained for 90 days only.

除非另有說明,此報告結果僅對測試之樣品負責,同時此樣品僅保留90天。本報告未經本公司書面許可,不可部份複製。
This document is issued by the Company subject to its General Conditions of Service printed overleaf, available on request or accessible at www.sgs.com/terms_and_conditions.htm and, for electronic format documents, subject to Terms and Conditions for Electronic Documents at www.sgs.com/terms e-document.htm. Attention is drawn to the limitation of liability, indemnification and jurisdiction issues defined therein. Any holder of this document is advised that information contained hereon reflects the Company's findings at the time of its intervention only and within the limits of Client's instructions, if any. The Company's sole responsibility is to its Client and this document does not exonerate parties to a transaction from exercising all their rights and obligations under the transaction documents. This document cannot be reproduced except in full, without prior written approval of the Company. Any unauthorized alteration, forgery or falsification of the content or appearance of this document is unlawful and offenders may be prosecuted to the fullest extent of the law.

No.134,WuKungRoad,NewTaipeiIndustrialPark,WukuDistrict,NewTaipeiCity,Taiwan24803/新北市五股區新北產業園區五工路 134 號

台灣檢驗科技股份有限公司

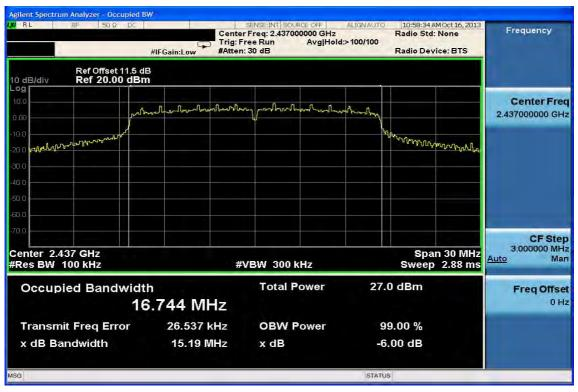
t (886-2) 2299-3279

f (886-2) 2298-0488

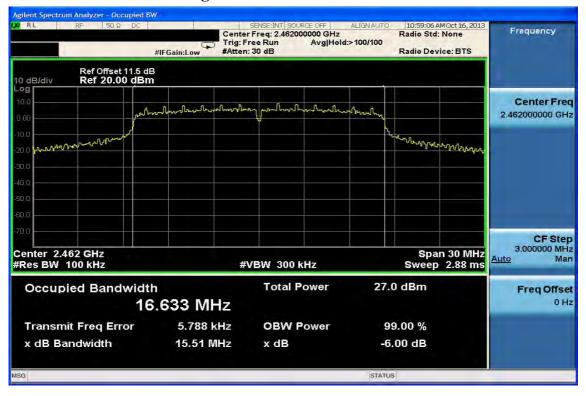
Report No.: E2/2013/A0006 **Issue Date: Nov. 18, 2013**

Page: 33 of 118

6dB Band Width Test Data CH-Mid



6dB Band Width Test Data CH-High



Unless otherwise stated the results shown in this test report refer only to the sample(s) tested and such sample(s) are retained for 90 days only.

除非另有說明,此報告結果僅對測試之樣品負責,同時此樣品僅保留90天。本報告未經本公司書面許可,不可部份複製。
This document is issued by the Company subject to its General Conditions of Service printed overleaf, available on request or accessible at www.sgs.com/terms_and_conditions.htm and, for electronic format documents, subject to Terms and Conditions for Electronic Documents at www.sgs.com/terms e-document.htm. Attention is drawn to the limitation of liability, indemnification and jurisdiction issues defined therein. Any holder of this document is advised that information contained hereon reflects the Company's findings at the time of its intervention only and within the limits of Client's instructions, if any. The Company's sole responsibility is to its Client and this document does not exonerate parties to a transaction from exercising all their rights and obligations under the transaction documents. This document cannot be reproduced except in full, without prior written approval of the Company. Any unauthorized alteration, forgery or falsification of the content or appearance of this document is unlawful and offenders may be prosecuted to the fullest extent of the law.

No.134,WuKungRoad,NewTaipeiIndustrialPark,WukuDistrict,NewTaipeiCity,Taiwan24803/新北市五股區新北產業園區五工路 134 號

台灣檢驗科技股份有限公司

t (886-2) 2299-3279

f (886-2) 2298-0488



Report No.: E2/2013/A0006 **Issue Date: Nov. 18, 2013**

Page: 34 of 118

802.11n 20M

6dB Band Width Test Data CH-Low



6dB Band Width Test Data CH-Mid



Unless otherwise stated the results shown in this test report refer only to the sample(s) tested and such sample(s) are retained for 90 days only.

除非另有說明,此報告結果僅對測試之樣品負責,同時此樣品僅保留90天。本報告未經本公司書面許可,不可部份複製。
This document is issued by the Company subject to its General Conditions of Service printed overleaf, available on request or accessible at www.sgs.com/terms_and_conditions.htm and, for elec-

tronic format documents, subject to Terms and Conditions for Electronic Documents at www.sgs.com/terms e-document.htm. Attention is drawn to the limitation of liability, indemnification and jurisdiction issues defined therein. Any holder of this document is advised that information contained hereon reflects the Company's findings at the time of its intervention only and within the limits of Client's instructions, if any. The Company's sole responsibility is to its Client and this document does not exonerate parties to a transaction from exercising all their rights and obligations under the transaction documents. This document cannot be reproduced except in full, without prior written approval of the Company. Any unauthorized alteration, forgery or falsification of the content or appearance of this document is unlawful and offenders may be prosecuted to the fullest extent of the law.

No.134,WuKungRoad,NewTaipeiIndustrialPark,WukuDistrict,NewTaipeiCity,Taiwan24803/新北市五股區新北產業園區五工路 134 號

台灣檢驗科技股份有限公司

f (886-2) 2298-0488



Report No.: E2/2013/A0006 **Issue Date: Nov. 18, 2013**

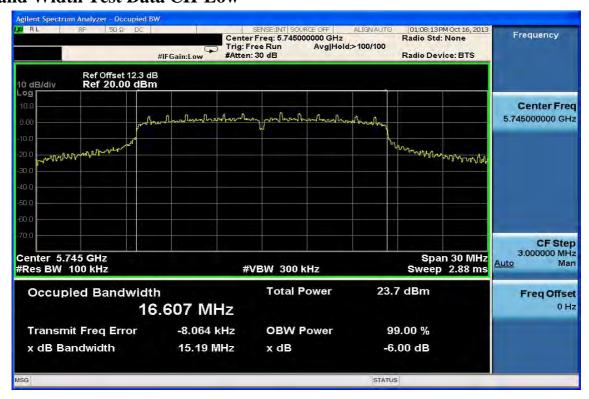
Page: 35 of 118

6dB Band Width Test Data CH-High



802.11a

6dB Band Width Test Data CH-Low



Unless otherwise stated the results shown in this test report refer only to the sample(s) tested and such sample(s) are retained for 90 days only

除非另有說明,此報告結果僅對測試之樣品負責,同時此樣品僅保留90天。本報告未經本公司書面許可,不可部份複製。
This document is issued by the Company subject to its General Conditions of Service printed overleaf, available on request or accessible at www.sgs.com/terms and conditions.htm and, for electronic format documents, subject to Terms and Conditions for Electronic Documents at www.sgs.com/terms e-document.htm. Attention is drawn to the limitation of liability, indemnification and jurisdiction issues defined therein. Any holder of this document is advised that information contained hereon reflects the Company's findings at the time of its intervention only and within the limits of Client's instructions, if any. The Company's sole responsibility is to its Client and this document does not exonerate parties to a transaction from exercising all their rights and obligations under the transaction documents. This document cannot be reproduced except in full, without prior written approval of the Company. Any unauthorized alteration, forgery or falsification of the content or appearance of this document is unlawful and offenders may be prosecuted to the fullest extent of the law.

No.134,WuKungRoad,NewTaipeiIndustrialPark,WukuDistrict,NewTaipeiCity,Taiwan24803/新北市五股區新北產業園區五工路 134 號

台灣檢驗科技股份有限公司

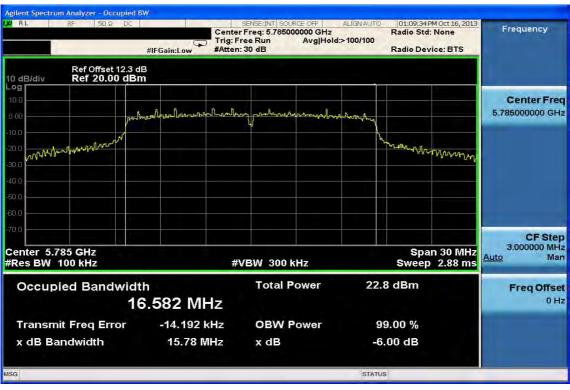
t (886-2) 2299-3279

f (886-2) 2298-0488

Report No.: E2/2013/A0006 **Issue Date: Nov. 18, 2013**

Page: 36 of 118

6dB Band Width Test Data CH-Mid



6dB Band Width Test Data CH-High



Unless otherwise stated the results shown in this test report refer only to the sample(s) tested and such sample(s) are retained for 90 days only.

除非另有說明,此報告結果僅對測試之樣品負責,同時此樣品僅保留90天。本報告未經本公司書面許可,不可部份複製。
This document is issued by the Company subject to its General Conditions of Service printed overleaf, available on request or accessible at www.sgs.com/terms and conditions.htm and, for electronic format documents, subject to Terms and Conditions for Electronic Documents at www.sgs.com/terms e-document.htm. Attention is drawn to the limitation of liability, indemnification and jurisdiction issues defined therein. Any holder of this document is advised that information contained hereon reflects the Company's findings at the time of its intervention only and within the limits of Client's instructions, if any. The Company's sole responsibility is to its Client and this document does not exonerate parties to a transaction from exercising all their rights and obligations under the transaction documents. This document cannot be reproduced except in full, without prior written approval of the Company. Any unauthorized alteration, forgery or falsification of the content or appearance of this document is unlawful and offenders may be prosecuted to the fullest extent of the law.

No.134,WuKungRoad,NewTaipeiIndustrialPark,WukuDistrict,NewTaipeiCity,Taiwan24803/新北市五股區新北產業園區五工路 134 號

台灣檢驗科技股份有限公司

t (886-2) 2299-3279

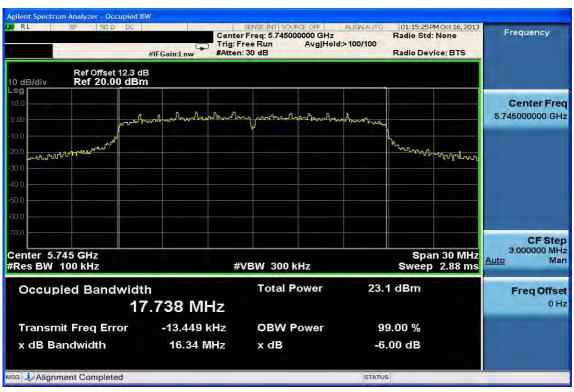
f (886-2) 2298-0488



Report No.: E2/2013/A0006 **Issue Date: Nov. 18, 2013**

Page: 37 of 118

802.11n (5GHz)_20M 6dB Band Width Test Data CH-Low



6dB Band Width Test Data CH-Mid



Unless otherwise stated the results shown in this test report refer only to the sample(s) tested and such sample(s) are retained for 90 days only

除非另有說明,此報告結果僅對測試之樣品負責,同時此樣品僅保留90天。本報告未經本公司書面許可,不可部份複製。
This document is issued by the Company subject to its General Conditions of Service printed overleaf, available on request or accessible at www.sgs.com/terms_and_conditions.htm and, for electronic format documents, subject to Terms and Conditions for Electronic Documents at www.sgs.com/terms e-document.htm. Attention is drawn to the limitation of liability, indemnification and jurisdiction issues defined therein. Any holder of this document is advised that information contained hereon reflects the Company's findings at the time of its intervention only and within the limits of Client's instructions, if any. The Company's sole responsibility is to its Client and this document does not exonerate parties to a transaction from exercising all their rights and obligations under the transaction documents. This document cannot be reproduced except in full, without prior written approval of the Company. Any unauthorized alteration, forgery or falsification of the content or appearance of this document is unlawful and offenders may be prosecuted to the fullest extent of the law.

SGS Taiwan Ltd. No.134,WuKungRoad,NewTaipeiIndustrialPark,WukuDistrict,NewTaipeiCity,Taiwan24803/新北市五股區新北產業園區五工路 134 號

台灣檢驗科技股份有限公司

t (886-2) 2299-3279

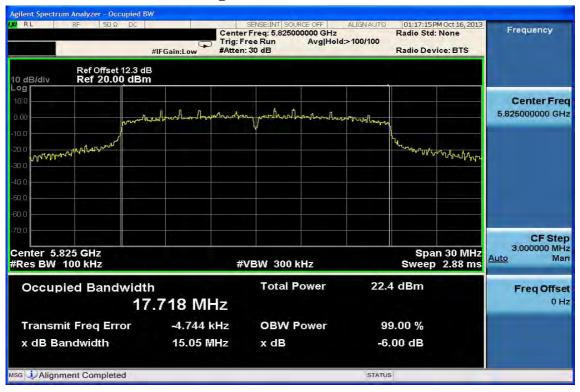
f (886-2) 2298-0488



Report No.: E2/2013/A0006 Issue Date: Nov. 18, 2013

Page: 38 of 118

6dB Band Width Test Data CH-High



Unless otherwise stated the results shown in this test report refer only to the sample(s) tested and such sample(s) are retained for 90 days only.

除非另有說明,此報告結果僅對測試之樣品負責,同時此樣品僅保留卽天。本報告未經本公司書面許可,不可部份複製。
This document is issued by the Company subject to its General Conditions of Service printed overleaf, available on request or accessible at www.sgs.com/terms and conditions.htm and, for electronic format documents, subject to Terms and Conditions for Electronic Documents at <a href="https://www.sgs.com/terms e-document.htm. Attention is drawn to the limitation of liability, indemnification and jurisdiction issues defined therein. Any holder of this document is advised that information contained hereon reflects the Company's findings at the time of its intervention only and within the limits of Client's instructions, if any. The Company's sole responsibility is to its Client and this document does not exonerate parties to a transaction from exercising all their rights and obligations under the transaction documents. This document cannot be reproduced except in full, without prior written approval of the Company. Any unauthorized alteration, forgery or falsification of the content or appearance of this document is unlawful and offenders may be prosecuted to the fullest extent of the law.

No.134, WuKungRoad, NewTaipeiIndustrialPark, WukuDistrict, NewTaipeiCity, Taiwan24803/新北市五股區新北產業園區五工路 134 號

台灣檢驗科技股份有限公司

t (886-2) 2299-3279

f (886-2) 2298-0488



Report No.: E2/2013/A0006 **Issue Date: Nov. 18, 2013**

Page: 39 of 118

BAND EDGES MEASUREMENT

Standard Applicable:

According to §15.247(d), in any 100 kHz bandwidth outside the frequency bands in which the spread spectrum intentional radiator in operating, the radio frequency power that is produced by the intentional radiator shall be at least 20dB below that in the 100 kHz bandwidth within the band that contains the highest level of the desired power, In addition, radiated emissions which fall in the restricted bands, as defined in §15.205(a), must also comply with the radiated emission limits specified in 15.209(a).

Measurement Equipment Used:

Conducted Emission at antenna port:

Refer to section 7.2 for details.

Unless otherwise stated the results shown in this test report refer only to the sample(s) tested and such sample(s) are retained for 90 days only. 除非另有說明,此報告結果僅對測試之樣品負責,同時此樣品僅保留90天。本報告未經本公司書面許可,不可部份複製。
This document is issued by the Company subject to its General Conditions of Service printed overleaf, available on request or accessible at www.sgs.com/terms and conditions.htm and, for elec-

tronic format documents, subject to Terms and Conditions for Electronic Documents at www.sqs.com/terms e-document.htm. Attention is drawn to the limitation of liability, indemnification and jurisdiction issues defined therein. Any holder of this document is advised that information contained hereon reflects the Company's findings at the time of its intervention only and within the limits of Client's instructions, if any. The Company's sole responsibility is to its Client and this document does not exonerate parties to a transaction from exercising all their rights and obligations under the transaction documents. This document cannot be reproduced except in full, without prior written approval of the Company. Any unauthorized alteration, forgery or falsification of the content or appearance of this document is unlawful and offenders may be prosecuted to the fullest extent of the law. SGS Taiwan Ltd.

No.134,WuKungRoad,NewTaipeiIndustrialPark,WukuDistrict,NewTaipeiCity,Taiwan24803/新北市五股區新北產業園區五工路 134 號

台灣檢驗科技股份有限公司 t (886-2) 2299-3279

f (886-2) 2298-0488



Report No.: E2/2013/A0006 **Issue Date: Nov. 18, 2013**

Page: 40 of 118

9.2.2 Radiated emission:

| | SGS SAC | Chamber No.C (| FCC/IC/NCC) | | |
|-------------------|----------------------|------------------------|------------------|---------------------|--------------------|
| Name of Equipment | Manufacturer | Model | Serial Number | Calibration Date | Calibration Due |
| EMI Test Receiver | R&S | ESU 40 | 100363 | 01/30/2013 | 01/29/2014 |
| Broadband Antenna | TESEQ | CBL 6112D | 35240 | 02/04/2013 | 02/03/2014 |
| Horn Antenna | ETS-Lindgren | 3117 | 00143272 | 01/16/2013 | 01/15/2014 |
| Horn Antenna | ETS-Lindgren | 3160-09 | 00117911 | 0214/2013 | 02/13/2014 |
| Pre-Amplifier | R&S | SCU-18 | 10203 | 01/21/2013 | 01/20/2014 |
| Pre-Amplifier | EM Electronics Corp. | EMC330 | 980096 | 01/04/2013 | 01/03/2014 |
| Pre-Amplifier | EM Electronics Corp. | EMC184045 | 980135 | 01/28/2013 | 01/27/2014 |
| Coaxial Cable | Huber+Suhner | SAC-C TX-30M-1GHz | TX1 | 04/22/2013 | 04/21/2014 |
| Coaxial Cable | Huber+Suhner | SAC-C TX-1-26.5GHz | TX2 | 04/22/2013 | 04/21/2014 |
| Coaxial Cable | Huber+Suhner | SAC-C RX-150k-30MHz | RX1 | 04/22/2013 | 04/21/2014 |
| Coaxial Cable | Huber+Suhner | SAC-C RX-30M-1GHz | RX2 | 04/22/2013 | 04/21/2014 |
| Coaxial Cable | Huber+Suhner | SAC-C RX-1-26.5GHz | RX3 | 04/22/2013 | 04/21/2014 |
| Controller | Chance Most | 886 | N/A | N.C.R. | N.C.R. |
| Antenna Master | Chance Most | N/A | N/A | N.C.R. | N.C.R. |
| Turn Table | Chance Most | N/A | N/A | N.C.R. | N.C.R. |
| Filter Bank | R&S | TS8996 | SCIN.EMC.1023.12 | 04/22/2013 | 04/21/2014 |
| Test Software | World-Pallas | Dr. E | V 3.0 Lite | N.C.R. | N.C.R. |

Unless otherwise stated the results shown in this test report refer only to the sample(s) tested and such sample(s) are retained for 90 days only. 除非另有說明,此報告結果僅對測試之樣品負責,同時此樣品僅保留90天。本報告未經本公司書面許可,不可部份複製。
This document is issued by the Company subject to its General Conditions of Service printed overleaf, available on request or accessible at www.sgs.com/terms and conditions.htm and, for electronic format documents, subject to Terms and Conditions for Electronic Documents at www.sgs.com/terms e-document.htm. Attention is drawn to the limitation of liability, indemnification and jurisdiction issues defined therein. Any holder of this document is advised that information contained hereon reflects the Company's findings at the time of its intervention only and within the limits of Client's instructions, if any. The Company's sole responsibility is to its Client and this document does not exonerate parties to a transaction from exercising all their rights and obligations under the transaction documents. This document cannot be reproduced except in full, without prior written approval of the Company. Any unauthorized alteration, forgery or falsification of the content or approximately the decidence may be respected to the low. pearance of this document is unlawful and offenders may be prosecuted to the fullest extent of the law.

SGS Taiwan Ltd.

No.134,WuKungRoad,NewTaipeiIndustrialPark,WukuDistrict,NewTaipeiCity,Taiwan24803/新北市五股區新北產業園區五工路 134 號

台灣檢驗科技股份有限公司 t (886-2) 2299-3279

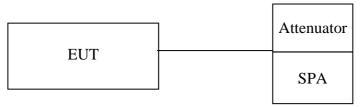


Report No.: E2/2013/A0006 **Issue Date: Nov. 18, 2013**

Page: 41 of 118

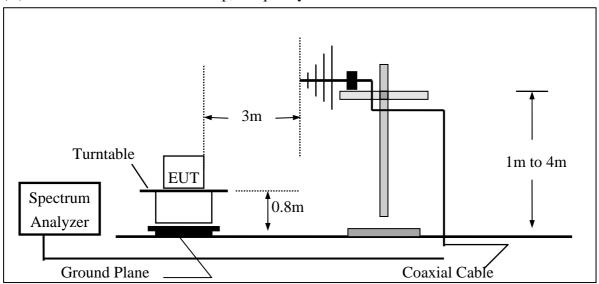
9.3 **Test SET-UP:**

Conducted Emission at antenna port:

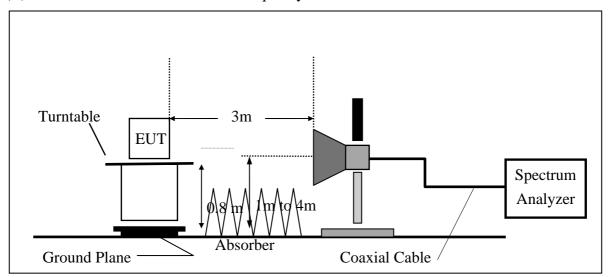


9.3.2 Radiated emission:

(A) Radiated Emission Test Set-Up, Frequency Below 1000MHz



(B) Radiated Emission Test Set-UP Frequency Over 1 GHz



Unless otherwise stated the results shown in this test report refer only to the sample(s) tested and such sample(s) are retained for 90 days only. 除非另有說明,此報告結果僅對測試之樣品負責,同時此樣品僅保留90天。本報告未經本公司書面許可,不可部份複製。
This document is issued by the Company subject to its General Conditions of Service printed overleaf, available on request or accessible at www.sgs.com/terms and conditions.htm and, for electronic format documents, subject to Terms and Conditions for Electronic Documents at www.sgs.com/terms edocument.htm. Attention is drawn to the limitation of liability, indemnification and jurisdiction issues defined therein. Any holder of this document is advised that information contained hereon reflects the Company's findings at the time of its intervention only and within the limits of Client's instructions, if any. The Company's sole responsibility is to its Client and this document does not exonerate parties to a transaction from exercising all their rights and obligations under the transaction documents. This document cannot be reproduced except in full, without prior written approval of the Company. Any unauthorized alteration, forgery or falsification of the content or appearance of this document is unlawful and offenders may be prosecuted to the fullest extent of the law.

No.134,WuKungRoad,NewTaipeiIndustrialPark,WukuDistrict,NewTaipeiCity,Taiwan24803/新北市五股區新北產業園區五工路 134 號

t (886-2) 2299-3279



Report No.: E2/2013/A0006 **Issue Date: Nov. 18, 2013**

Page: 42 of 118

Measurement Procedure:

Unwanted Emissions into Non-Restricted Frequency Bands, Measurement Procedure followed by 11.1 of KDB558074 D01

- 1. Place the EUT on the table and set it in transmitting mode.
- 2. Remove the antenna from the EUT and then connect a low loss RF cable from the antenna port to the spectrum analyzer.
- 3. Set start to edge frequency, and stop frequency of spectrum analyzer so as to encompass the spectrum to be examined.
- 4. Set the spectrum analyzer as RBW, VBW=300KHz, Detector = Peak, Sweep = auto
- 5. Mark the highest reading of the emission as the reference level measurement.
- 6. Set DL as the limit = reading on marker 1 20dBm
- 7. Marker on frequency, 2.3999GHz and 2.4836GHz, and examine shall 100 KHz immediately outside the authorized (2400~2483.5) be attenuated by 20dB at least relative to the maximum emission of power.
- 8. Repeat above procedures until all default test channel (low, middle, and high) was complete.

Unwanted Emission falling into Restricted Frequency Bands, Measurement Procedure followed by 12.1 of KDB558074 D01

- 1. The EUT was placed on a turn table which is 0.8m above ground plane.
- 2. The turn table shall rotate 360 degrees to determine the position of maximum emission level.
- 3.EUT is set 3m away from the receiving antenna which varied from 1m to 4m to find out the highest emissions.
- 4. When measurement procedures for electric field radiated emissions above 1 GHz the EUT measurement is to be made "while keeping the antenna in the 'cone of radiation' from that area and pointed at the area both in azimuth and elevation, with polarization oriented for maximum response." is still within the 3dB illumination BW of the measurement antenna.
- 5. Maximum procedure was performed on the six highest emissions to ensure EUT compliance.
- 6. And also, each emission was to be maximized by changing the polarization of receiving antenna both horizontal and vertical.
- 7.On spectrum, following 8.1.2, and RBW = 1MHz, VBW = 3MHz, & Marker 2390MHz, and 2483.5MHz (Peak Measurement). Average Measurement: following 8.2 with the modification span to 1MHz, &RBW = 1MHz, VBW = 3MHz and peak marker function to obtain the highest reading on 2390, and 2483.5MHz.
- 8. Repeat above procedures until all default test channel (low, middle, and high) was complete

Unless otherwise stated the results shown in this test report refer only to the sample(s) tested and such sample(s) are retained for 90 days only.

除非另有說明,此報告結果僅對測試之樣品負責,同時此樣品僅保留90天。本報告未經本公司書面許可,不可部份複製。
This document is issued by the Company subject to its General Conditions of Service printed overleaf, available on request or accessible at <u>www.sqs.com/terms_and_conditions.htm</u> and, for electronic format documents, subject to Terms and Conditions for Electronic Documents at www.sgs.com/terms-e-document.htm. Attention is drawn to the limitation of liability, indemnification and jurisdiction issues defined therein. Any holder of this document is advised that information contained hereon reflects the Company's findings at the time of its intervention only and within the limits of Client's instructions, if any. The Company's sole responsibility is to its Client and this document does not exonerate parties to a transaction from exercising all their rights and obligations under the transaction documents. This document cannot be reproduced except in full, without prior written approval of the Company. Any unauthorized alteration, forgery or falsification of the content or appearance of this document is unlawful and offenders may be prosecuted to the fullest extent of the law

> t (886-2) 2299-3279 f (886-2) 2298-0488 www.tw.sqs.com

No.134,WuKungRoad,NewTaipeiIndustrialPark,WukuDistrict,NewTaipeiCity,Taiwan24803/新北市五股區新北產業園區五工路 134 號

SGS Taiwan Ltd.



Report No.: E2/2013/A0006 **Issue Date: Nov. 18, 2013**

Page: 43 of 118

Field Strength Calculation: 9.5

The field strength is calculated by adding the Antenna Factor and Cable Factor and subtracting the Amplifier Gain and Duty Cycle Correction Factor (if any) from the measured reading. The basic equation with a sample calculation is as follows:

$$FS = RA + AF + CL - AG$$

| Where | FS = Field Strength | CL = Cable Attenuation Factor (Cable Loss) |
|-------|------------------------|--|
| | RA = Reading Amplitude | AG = Amplifier Gain |
| | AF = Antenna Factor | |

Measurement Result: 9.6

Note: Refer to next page spectrum analyzer data chart and tabular data sheets.

Unless otherwise stated the results shown in this test report refer only to the sample(s) tested and such sample(s) are retained for 90 days only.

除非另有說明,此報告結果僅對測試之樣品負責,同時此樣品僅保留旬天。本報告未經本公司書面許可,不可都份複製。
This document is issued by the Company subject to its General Conditions of Service printed overleaf, available on request or accessible at <u>www.sgs.com/terms_and_conditions.htm</u> and, for elec-

tronic format documents, subject to Terms and Conditions for Electronic Documents at www.sgs.com/terms e-document.htm. Attention is drawn to the limitation of liability, indemnification and jurisdiction issues defined therein. Any holder of this document is advised that information contained hereon reflects the Company's findings at the time of its intervention only and within the limits of Client's instructions, if any. The Company's sole responsibility is to its Client and this document does not exonerate parties to a transaction from exercising all their rights and obligations under the transaction documents. This document cannot be reproduced except in full, without prior written approval of the Company. Any unauthorized alteration, forgery or falsification of the content or appearance of this document is unlawful and offenders may be prosecuted to the fullest extent of the law.

SGS Taiwan Ltd. No.134,WuKungRoad,NewTaipeiIndustrialPark,WukuDistrict,NewTaipeiCity,Taiwan24803/新北市五股區新北產業園區五工路 134 號



Report No.: E2/2013/A0006 Issue Date: Nov. 18, 2013

Page: 44 of 118

802.11b - Unwanted Emissions into Non-Restricted Frequency Bands Band Edges Test Data CH-Low



Band Edges Test Data CH-High



Unless otherwise stated the results shown in this test report refer only to the sample(s) tested and such sample(s) are retained for 90 days only. 除非另有說明,此報告結果僅對測試之樣品負責,同時此樣品僅保留90天。本報告未經本公司書面許可,不可部份複製。
This document is issued by the Company subject to its General Conditions of Service printed overleaf, available on request or accessible at www.sgs.com/terms and conditions.htm and, for elec-

This document is issued by the Company subject to its General Conditions of Service printed overleaf, available on request or accessible at www.sgs.com/terms and conditions.htm and, for electronic format documents, subject to Terms and Conditions for Electronic Documents at www.sgs.com/terms e-document.htm. Attention is drawn to the limitation of liability, indemnification and jurisdiction issues defined therein. Any holder of this document is advised that information contained hereon reflects the Company's findings at the time of its intervention only and within the limits of Client's instructions, if any. The Company's sole responsibility is to its Client and this document does not exonerate parties to a transaction from exercising all their rights and obligations under the transaction documents. This document cannot be reproduced except in full, without prior written approval of the Company. Any unauthorized alteration, forgery or falsification of the content or appearance of this document is unlawful and offenders may be prosecuted to the fullest extent of the law.

No.134,WuKungRoad,NewTaipeiindustrialPark,WukuDistrict,NewTaipeiCity,Taiwan24803/新北市五股區新北產業園區五工路 134 號

台灣檢驗科技股份有限公司

t (886-2) 2299-3279



Report No.: E2/2013/A0006 **Issue Date: Nov. 18, 2013**

Page: 45 of 118

Radiated Emission:

(Unwanted Emissions into Restricted Frequency Bands): 802.11 b mode

Operation Band :802.11 b Test Date :2013-11-17

Fundamental Frequency Temp./Humi. :25.4 deg C / 57 RH :2412 MHz

Operation Mode :Bandedge LOW Engineer :Vito

EUT Pol. :E2 Plan Measurement Antenna Pol. :VERTICAL

Actual FS($dB\mu V/m$) = SPA. Reading level($dB\mu V$) + Factor(dB)

 $Factor(dB) = Antenna Factor(dB\mu V/m) + Cable Loss(dB) - Pre_Amplifier Gain(dB)$

Note: "F": denotes Fundamental Frequency.; "H": denotes Harmonic Frequency.

"E": denotes Band Edge Frequency.; "S": denotes Spurious Frequency.

The trace on RE(radiation emission) plot is as colored blue, and the detection manner we've employed is peak detector.

| Freq. | Detector | Note | Spectrum | Factor | Actual | Limit | Margin |
|---------|----------|---------|---------------|--------|--------|--------|--------|
| | Mode | | Reading Level | | FS | @3m | |
| MHz | PK/QP/AV | F/H/E/S | dΒμV | dB | dBμV/m | dBμV/m | dB |
| 2385.46 | Peak | S | 53.67 | 3.12 | 56.79 | 74.00 | -17.21 |
| 2385.46 | Average | S | 45.15 | 3.12 | 48.27 | 54.00 | -5.73 |
| 2390.00 | Peak | E | 52.76 | 3.14 | 55.90 | 74.00 | -18.10 |
| 2390.00 | Average | E | 41.76 | 3.14 | 44.90 | 54.00 | -9.10 |

Operation Band Test Date :802.11 b :2013-11-17

Fundamental Frequency :2412 MHz Temp./Humi. :25.4 deg C / 57 RH

Operation Mode :Bandedge LOW Engineer

EUT Pol. :E2 Plan :HORIZONTAL Measurement Antenna Pol.

Actual $FS(dB\mu V/m) = SPA$. Reading level $(dB\mu V) + Factor(dB)$

 $Factor(dB) = Antenna Factor(dB\mu V/m) + Cable Loss(dB) - Pre_Amplifier Gain(dB)$

"F": denotes Fundamental Frequency.; "H": denotes Harmonic Frequency. Note:

"E": denotes Band Edge Frequency.; "S": denotes Spurious Frequency.

The trace on RE(radiation emission) plot is as colored blue, and the detection manner we've employed is peak detector.

| Freq. | Detector | Note | Spectrum | Factor | Actual | Limit | Margin |
|---------|----------|---------|---------------|--------|--------|--------|--------|
| | Mode | | Reading Level | | FS | @3m | |
| MHz | PK/QP/AV | F/H/E/S | dΒμV | dB | dBμV/m | dBμV/m | dB |
| 2330.57 | Peak | S | 57.05 | 2.95 | 59.99 | 74.00 | -14.01 |
| 2330.57 | Average | S | 35.37 | 2.95 | 38.32 | 54.00 | -15.68 |
| 2390.00 | Peak | E | 57.96 | 3.14 | 61.10 | 74.00 | -12.90 |
| 2390.00 | Average | E | 46.71 | 3.14 | 49.85 | 54.00 | -4.15 |

Unless otherwise stated the results shown in this test report refer only to the sample(s) tested and such sample(s) are retained for 90 days only.

除非另有說明,此報告結果僅對測試之樣品負責,同時此樣品僅保留90天。本報告未經本公司書面許可,不可部份複製。
This document is issued by the Company subject to its General Conditions of Service printed overleaf, available on request or accessible at www.sgs.com/terms_and_conditions.htm and, for electronic format documents, subject to Terms and Conditions for Electronic Documents at www.sgs.com/terms e-document.htm. Attention is drawn to the limitation of liability, indemnification and jurisdiction issues defined therein. Any holder of this document is advised that information contained hereon reflects the Company's findings at the time of its intervention only and within the limits of Client's instructions, if any. The Company's sole responsibility is to its Client and this document does not exonerate parties to a transaction from exercising all their rights and obligations under the transaction documents. This document cannot be reproduced except in full, without prior written approval of the Company. Any unauthorized alteration, forgery or falsification of the content or appearance of this document is unlawful and offenders may be prosecuted to the fullest extent of the law

SGS Taiwan Ltd. No.134,WuKungRoad,NewTaipeilndustrialPark,WukuDistrict,NewTaipeiCity,Taiwan24803/新北市五股區新北產業園區五工路 134 號

台灣檢驗科技股份有限公司

t (886-2) 2299-3279



Report No.: E2/2013/A0006 **Issue Date: Nov. 18, 2013**

Page: 46 of 118

Operation Band :802.11 b Test Date :2013-11-17

Fundamental Frequency :2462 MHz Temp./Humi. :25.4 deg_C / 57 RH

Operation Mode :Bandedge HIGH Engineer

EUT Pol. :E2 Plan Measurement Antenna Pol. :VERTICAL

Actual $FS(dB\mu V/m) = SPA$. Reading level $(dB\mu V) + Factor(dB)$

 $Factor(dB) = Antenna Factor(dB\mu V/m) + Cable Loss(dB) - Pre_Amplifier Gain(dB)$

"F": denotes Fundamental Frequency.; "H": denotes Harmonic Frequency.

"E": denotes Band Edge Frequency.; "S": denotes Spurious Frequency.

The trace on RE(radiation emission) plot is as colored blue, and the detection manner we've employed is peak detector.

| Freq. | Detector | Note | Spectrum | Factor | Actual | Limit | Margin |
|---------|----------|---------|---------------|--------|--------|--------|--------|
| | Mode | | Reading Level | | FS | @3m | |
| MHz | PK/QP/AV | F/H/E/S | dΒμV | dB | dBμV/m | dBμV/m | dB |
| 2483.50 | Peak | E | 58.66 | 3.35 | 62.01 | 74.00 | -11.99 |
| 2483.50 | Average | E | 48.21 | 3.35 | 51.56 | 54.00 | -2.44 |

Operation Band :802.11 b Test Date :2013-11-17

Fundamental Frequency :2462 MHz Temp./Humi. :25.4 deg_C / 57 RH

:Bandedge HIGH Operation Mode Engineer :Vito

EUT Pol. :HORIZONTAL :E2 Plan Measurement Antenna Pol.

Actual $FS(dB\mu V/m) = SPA$. Reading level $(dB\mu V) + Factor(dB)$

 $Factor(dB) = Antenna \; Factor(dB\mu V/m) + Cable \; Loss(dB) - Pre_Amplifier \; Gain(dB)$

Note: "F": denotes Fundamental Frequency.; "H": denotes Harmonic Frequency.

"E": denotes Band Edge Frequency.; "S": denotes Spurious Frequency.

The trace on RE(radiation emission) plot is as colored blue, and the detection manner we've employed is peak detector.

| Freq. | Detector | Note | Spectrum | Factor | Actual | Limit | Margin |
|---------|----------|---------|---------------|--------|--------|--------|--------|
| | Mode | | Reading Level | | FS | @3m | |
| MHz | PK/QP/AV | F/H/E/S | dΒμV | dB | dBμV/m | dBμV/m | dB |
| 2483.50 | Peak | E | 58.58 | 3.35 | 61.94 | 74.00 | -12.07 |
| 2483.50 | Average | E | 47.79 | 3.35 | 51.14 | 54.00 | -2.86 |

Unless otherwise stated the results shown in this test report refer only to the sample(s) tested and such sample(s) are retained for 90 days only.

除非另有說明,此報告結果僅對測試之樣品負責,同時此樣品僅保留旬天。本報告未經本公司書面許可,不可都份複製。
This document is issued by the Company subject to its General Conditions of Service printed overleaf, available on request or accessible at <u>www.sgs.com/terms_and_conditions.htm</u> and, for electronic format documents, subject to Terms and Conditions for Electronic Documents at www.sgs.com/terms e-document.htm. Attention is drawn to the limitation of liability, indemnification and jurisdiction issues defined therein. Any holder of this document is advised that information contained hereon reflects the Company's findings at the time of its intervention only and within the limits of Client's instructions, if any. The Company's sole responsibility is to its Client and this document does not exonerate parties to a transaction from exercising all their rights and obligations under the transaction documents. This document cannot be reproduced except in full, without prior written approval of the Company. Any unauthorized alteration, forgery or falsification of the content or appearance of this document is unlawful and offenders may be prosecuted to the fullest extent of the law.

SGS Taiwan Ltd. No.134,WuKungRoad,NewTaipeiIndustrialPark,WukuDistrict,NewTaipeiCity,Taiwan24803/新北市五股區新北產業園區五工路 134 號 www.tw.sgs.com

台灣檢驗科技股份有限公司



Report No.: E2/2013/A0006 Issue Date: Nov. 18, 2013

Page: 47 of 118

802.11g - Unwanted Emissions into Non-Restricted Frequency Bands Band Edges Test Data CH-Low



Band Edges Test Data CH-High



Unless otherwise stated the results shown in this test report refer only to the sample(s) tested and such sample(s) are retained for 90 days only. 除非另有說明,此報告結果僅對測試之樣品負責,同時此樣品僅保留90天。本報告未經本公司書面許可,不可部份複製。
This document is issued by the Company subject to its General Conditions of Service printed overleaf, available on request or accessible at www.sgs.com/terms and conditions.htm and, for elec-

This document is issued by the Company subject to its General Conditions of Service printed overleaf, available on request or accessible at www.sgs.com/terms and conditions.htm and, for electronic format documents, subject to Terms and Conditions for Electronic Documents at www.sgs.com/terms e-document.htm. Attention is drawn to the limitation of liability, indemnification and jurisdiction issues defined therein. Any holder of this document is advised that information contained hereon reflects the Company's findings at the time of its intervention only and within the limits of Client's instructions, if any. The Company's sole responsibility is to its Client and this document does not exonerate parties to a transaction from exercising all their rights and obligations under the transaction documents. This document cannot be reproduced except in full, without prior written approval of the Company. Any unauthorized alteration, forgery or falsification of the content or appearance of this document is unlawful and offenders may be prosecuted to the fullest extent of the law.

No.134, WuKungRoad, NewTaipeiIndustrialPark, WukuDistrict, NewTaipeiCity, Taiwan24803/新北市五股區新北產業園區五工路 134 號

台灣檢驗科技股份有限公司

t (886-2) 2299-3279



Report No.: E2/2013/A0006 **Issue Date: Nov. 18, 2013**

Page: 48 of 118

Radiated Emission:

(Unwanted Emissions into Restricted Frequency Bands): 802.11 g mode

Operation Band :802.11 g Test Date :2013-11-17

Fundamental Frequency :2412 MHz Temp./Humi. :25.4 deg C / 57 RH

Operation Mode :Bandedge LOW Engineer :Vito

EUT Pol. :E2 Plan Measurement Antenna Pol. :VERTICAL

Actual $FS(dB\mu V/m) = SPA$. Reading level $(dB\mu V) + Factor(dB)$

Factor(dB) = Antenna Factor(dB μ V/m) + Cable Loss(dB) – Pre Amplifier Gain(dB)

Note: "F": denotes Fundamental Frequency.; "H": denotes Harmonic Frequency.

"E": denotes Band Edge Frequency.; "S": denotes Spurious Frequency.

The trace on RE(radiation emission) plot is as colored blue, and the detection manner we've employed is peak detector.

| Freq. | Detector | Note | Spectrum | Factor | Actual | Limit | Margin |
|---------|----------|---------|---------------|--------|--------|--------|--------|
| | Mode | | Reading Level | | FS | @3m | |
| MHz | PK/QP/AV | F/H/E/S | dΒμV | dB | dBμV/m | dBμV/m | dB |
| 2390.00 | Peak | E | 62.34 | 3.14 | 65.48 | 74.00 | -8.52 |
| 2390.00 | Average | E | 40.99 | 3.14 | 44.13 | 54.00 | -9.87 |

Operation Band Test Date :2013-11-17 :802.11 g

Fundamental Frequency :2412 MHz Temp./Humi. :25.4 deg_C / 57 RH

Operation Mode :Bandedge LOW Engineer :Vito

EUT Pol. :E2 Plan Measurement Antenna Pol. :HORIZONTAL

Actual $FS(dB\mu V/m) = SPA$. Reading level $(dB\mu V) + Factor(dB)$

 $Factor(dB) = Antenna Factor(dB\mu V/m) + Cable Loss(dB) - Pre_Amplifier Gain(dB)$

"F": denotes Fundamental Frequency.; "H": denotes Harmonic Frequency. Note:

"E": denotes Band Edge Frequency.; "S": denotes Spurious Frequency.

The trace on RE(radiation emission) plot is as colored blue, and the detection manner we've employed is peak detector.

| Freq. | Detector | Note | Spectrum | Factor | Actual | Limit | Margin |
|---------|----------|---------|---------------|--------|--------|--------|--------|
| | Mode | | Reading Level | | FS | @3m | |
| MHz | PK/QP/AV | F/H/E/S | dΒμV | dB | dBμV/m | dBμV/m | dB |
| 2389.75 | Peak | S | 66.06 | 3.14 | 69.19 | 74.00 | -4.81 |
| 2389.75 | Average | S | 42.60 | 3.14 | 45.74 | 54.00 | -8.26 |
| 2390.00 | Peak | E | 64.42 | 3.14 | 67.56 | 74.00 | -6.44 |
| 2390.00 | Average | E | 43.11 | 3.14 | 46.25 | 54.00 | -7.75 |

Unless otherwise stated the results shown in this test report refer only to the sample(s) tested and such sample(s) are retained for 90 days only.

除非另有說明,此報告結果僅對測試之樣品負責,同時此樣品僅保留旬天。本報告未經本公司書面許可,不可都份複製。
This document is issued by the Company subject to its General Conditions of Service printed overleaf, available on request or accessible at <u>www.sgs.com/terms_and_conditions.htm</u> and, for electronic format documents, subject to Terms and Conditions for Electronic Documents at www.sgs.com/terms e-document.htm. Attention is drawn to the limitation of liability, indemnification and jurisdiction issues defined therein. Any holder of this document is advised that information contained hereon reflects the Company's findings at the time of its intervention only and within the limits of Client's instructions, if any. The Company's sole responsibility is to its Client and this document does not exonerate parties to a transaction from exercising all their rights and obligations under the transaction documents. This document cannot be reproduced except in full, without prior written approval of the Company. Any unauthorized alteration, forgery or falsification of the content or appearance of this document is unlawful and offenders may be prosecuted to the fullest extent of the law

SGS Taiwan Ltd. No.134,WuKungRoad,NewTaipeiIndustrialPark,WukuDistrict,NewTaipeiCity,Taiwan24803/新北市五股區新北產業園區五工路 134 號 t (886-2) 2299-3279

台灣檢驗科技股份有限公司



Report No.: E2/2013/A0006 **Issue Date: Nov. 18, 2013**

Page: 49 of 118

Operation Band :802.11 g Test Date :2013-11-17

Fundamental Frequency :2462 MHz Temp./Humi. :25.4 deg_C / 57 RH

Operation Mode :Bandedge HIGH Engineer

EUT Pol. :E2 Plan Measurement Antenna Pol. :VERTICAL

Actual $FS(dB\mu V/m) = SPA$. Reading level $(dB\mu V) + Factor(dB)$

 $Factor(dB) = Antenna Factor(dB\mu V/m) + Cable Loss(dB) - Pre_Amplifier Gain(dB)$

"F": denotes Fundamental Frequency.; "H": denotes Harmonic Frequency.

"E": denotes Band Edge Frequency.; "S": denotes Spurious Frequency.

The trace on RE(radiation emission) plot is as colored blue, and the detection manner we've employed is peak detector.

| Freq. | Detector | Note | Spectrum | Factor | Actual | Limit | Margin |
|---------|----------|---------|---------------|--------|--------|--------|--------|
| | Mode | | Reading Level | | FS | @3m | |
| MHz | PK/QP/AV | F/H/E/S | dΒμV | dB | dBμV/m | dBμV/m | dB |
| 2483.50 | Peak | E | 66.89 | 3.35 | 70.25 | 74.00 | -3.75 |
| 2483.50 | Average | E | 44.85 | 3.35 | 48.20 | 54.00 | -5.80 |

Operation Band Test Date :2013-11-17 :802.11 g

Fundamental Frequency :2462 MHz Temp./Humi. :25.4 deg_C / 57 RH

Operation Mode :Bandedge HIGH Engineer :Vito

EUT Pol. :E2 Plan Measurement Antenna Pol. :HORIZONTAL

Actual $FS(dB\mu V/m) = SPA$. Reading level $(dB\mu V) + Factor(dB)$

 $Factor(dB) = Antenna Factor(dB\mu V/m) + Cable Loss(dB) - Pre_Amplifier Gain(dB)$

Note: "F": denotes Fundamental Frequency.; "H": denotes Harmonic Frequency.

"E": denotes Band Edge Frequency.; "S": denotes Spurious Frequency.

The trace on RE(radiation emission) plot is as colored blue, and the detection manner we've employed is peak detector.

| Freq. | Detector | Note | Spectrum | Factor | Actual | Limit | Margin |
|---------|----------|---------|---------------|--------|--------|--------|--------|
| | Mode | | Reading Level | | FS | @3m | |
| MHz | PK/QP/AV | F/H/E/S | dΒμV | dB | dBμV/m | dBμV/m | dB |
| 2483.50 | Peak | E | 68.61 | 3.35 | 71.97 | 74.00 | -2.03 |
| 2483.50 | Average | E | 45.63 | 3.35 | 48.98 | 54.00 | -5.02 |

Unless otherwise stated the results shown in this test report refer only to the sample(s) tested and such sample(s) are retained for 90 days only.

除非另有說明,此報告結果僅對測試之樣品負責,同時此樣品僅保留旬天。本報告未經本公司書面許可,不可都份複製。
This document is issued by the Company subject to its General Conditions of Service printed overleaf, available on request or accessible at <u>www.sgs.com/terms_and_conditions.htm</u> and, for electronic format documents, subject to Terms and Conditions for Electronic Documents at www.sqs.com/terms e-document.htm. Attention is drawn to the limitation of liability, indemnification and jurisdiction issues defined therein. Any holder of this document is advised that information contained hereon reflects the Company's findings at the time of its intervention only and within the limits of Client's instructions, if any. The Company's sole responsibility is to its Client and this document does not exonerate parties to a transaction from exercising all their rights and obligations under the transaction documents. This document cannot be reproduced except in full, without prior written approval of the Company. Any unauthorized alteration, forgery or falsification of the content or appearance of this document is unlawful and offenders may be prosecuted to the fullest extent of the law

SGS Taiwan Ltd. No.134,WuKungRoad,NewTaipeiIndustrialPark,WukuDistrict,NewTaipeiCity,Taiwan24803/新北市五股區新北產業園區五工路 134 號

台灣檢驗科技股份有限公司

t (886-2) 2299-3279



Report No.: E2/2013/A0006 Issue Date: Nov. 18, 2013

Page: 50 of 118

802.11n_20M- Unwanted Emissions into Non-Restricted Frequency Bands Band Edges Test Data CH-Low



Band Edges Test Data CH-High



Unless otherwise stated the results shown in this test report refer only to the sample(s) tested and such sample(s) are retained for 90 days only. 除非另有說明,此報告結果僅對測試之樣品負責,同時此樣品僅保留90天。本報告未經本公司書面許可,不可部份複製。
This document is issued by the Company subject to its General Conditions of Service printed overleaf, available on request or accessible at www.sgs.com/terms and conditions.htm and, for elec-

This document is issued by the Company subject to its General Conditions of Service printed overleaf, available on request or accessible at www.sgs.com/terms and conditions.htm and, for electronic format documents, subject to Terms and Conditions for Electronic Documents at www.sgs.com/terms e-document.htm. Attention is drawn to the limitation of liability, indemnification and jurisdiction issues defined therein. Any holder of this document is advised that information contained hereon reflects the Company's findings at the time of its intervention only and within the limits of Client's instructions, if any. The Company's sole responsibility is to its Client and this document does not exonerate parties to a transaction from exercising all their rights and obligations under the transaction documents. This document cannot be reproduced except in full, without prior written approval of the Company. Any unauthorized alteration, forgery or falsification of the content or appearance of this document is unlawful and offenders may be prosecuted to the fullest extent of the law.

No.134,WuKungRoad,NewTaipeiindustrialPark,WukuDistrict,NewTaipeiCity,Taiwan24803/新北市五股區新北產業園區五工路 134 號

台灣檢驗科技股份有限公司

t (886-2) 2299-3279



Report No.: E2/2013/A0006 **Issue Date: Nov. 18, 2013**

Page: 51 of 118

Radiated Emission:

(Unwanted Emissions into Restricted Frequency Bands): 802.11 n_20M mode

Test Date Operation Band :802.11 n20M :2013-11-17

Fundamental Frequency Temp./Humi. :25.4 deg_C / 57 RH :2412 MHz

Operation Mode :Bandedge LOW Engineer :Vito

EUT Pol. :E2 Plan Measurement Antenna Pol. :VERTICAL

Actual FS($dB\mu V/m$) = SPA. Reading level($dB\mu V$) + Factor(dB)

 $Factor(dB) = Antenna Factor(dB\mu V/m) + Cable Loss(dB) - Pre_Amplifier Gain(dB)$

Note: "F": denotes Fundamental Frequency.; "H": denotes Harmonic Frequency.

"E": denotes Band Edge Frequency.; "S": denotes Spurious Frequency.

The trace on RE(radiation emission) plot is as colored blue, and the detection manner we've employed is peak detector.

| Freq. | Detector | Note | Spectrum | Factor | Actual | Limit | Margin |
|---------|----------|---------|---------------|--------|--------|--------|--------|
| | Mode | | Reading Level | | FS | @3m | |
| MHz | PK/QP/AV | F/H/E/S | dΒμV | dB | dBμV/m | dBμV/m | dB |
| 2390.00 | Peak | E | 65.15 | 3.14 | 68.29 | 74.00 | -5.71 |
| 2390.00 | Average | E | 42.67 | 3.14 | 45.81 | 54.00 | -8.19 |

Operation Band :802.11 n20M Test Date :2013-11-17

Fundamental Frequency :2412 MHz Temp./Humi. :25.4 deg_C / 57 RH

Operation Mode :Bandedge LOW Engineer :Vito

EUT Pol. Measurement Antenna Pol. :HORIZONTAL :E2 Plan

Actual $FS(dB\mu V/m) = SPA$. Reading level $(dB\mu V) + Factor(dB)$

Factor(dB) = Antenna Factor(dB μ V/m) + Cable Loss(dB) – Pre_Amplifier Gain(dB)

Note: "F": denotes Fundamental Frequency.; "H": denotes Harmonic Frequency.

"E": denotes Band Edge Frequency.; "S": denotes Spurious Frequency.

The trace on RE(radiation emission) plot is as colored blue, and the detection manner we've employed is peak detector.

| Freq. | Detector | Note | Spectrum | Factor | Actual | Limit | Margin |
|---------|----------|---------|---------------|--------|--------|--------|--------|
| | Mode | | Reading Level | | FS | @3m | |
| MHz | PK/QP/AV | F/H/E/S | dΒμV | dB | dBμV/m | dBμV/m | dB |
| 2389.64 | Peak | S | 67.82 | 3.14 | 70.96 | 74.00 | -3.04 |
| 2389.64 | Average | S | 44.43 | 3.14 | 47.57 | 54.00 | -6.43 |
| 2390.00 | Peak | E | 65.59 | 3.14 | 68.73 | 74.00 | -5.27 |
| 2390.00 | Average | E | 45.21 | 3.14 | 48.35 | 54.00 | -5.65 |

Unless otherwise stated the results shown in this test report refer only to the sample(s) tested and such sample(s) are retained for 90 days only.

除非另有說明,此報告結果僅對測試之樣品負責,同時此樣品僅保留旬天。本報告未經本公司書面許可,不可都份複製。
This document is issued by the Company subject to its General Conditions of Service printed overleaf, available on request or accessible at <u>www.sgs.com/terms_and_conditions.htm</u> and, for electronic format documents, subject to Terms and Conditions for Electronic Documents at www.sgs.com/terms e-document.htm. Attention is drawn to the limitation of liability, indemnification and jurisdiction issues defined therein. Any holder of this document is advised that information contained hereon reflects the Company's findings at the time of its intervention only and within the limits of Client's instructions, if any. The Company's sole responsibility is to its Client and this document does not exonerate parties to a transaction from exercising all their rights and obligations under the transaction documents. This document cannot be reproduced except in full, without prior written approval of the Company. Any unauthorized alteration, forgery or falsification of the content or appearance of this document is unlawful and offenders may be prosecuted to the fullest extent of the law

SGS Taiwan Ltd. No.134,WuKungRoad,NewTaipeilndustrialPark,WukuDistrict,NewTaipeiCity,Taiwan24803/新北市五股區新北產業園區五工路 134 號

台灣檢驗科技股份有限公司

t (886-2) 2299-3279

f (886-2) 2298-0488 www.tw.sgs.com



Report No.: E2/2013/A0006 **Issue Date: Nov. 18, 2013**

Page: 52 of 118

Operation Band :802.11 n20M Test Date :2013-11-17

Fundamental Frequency :2462 MHz Temp./Humi. :25.4 deg_C / 57 RH

Operation Mode :Bandedge HIGH Engineer

EUT Pol. :E2 Plan Measurement Antenna Pol. :VERTICAL

Actual $FS(dB\mu V/m) = SPA$. Reading level $(dB\mu V) + Factor(dB)$

 $Factor(dB) = Antenna Factor(dB\mu V/m) + Cable Loss(dB) - Pre_Amplifier Gain(dB)$

"F": denotes Fundamental Frequency.; "H": denotes Harmonic Frequency.

"E": denotes Band Edge Frequency.; "S": denotes Spurious Frequency.

The trace on RE(radiation emission) plot is as colored blue, and the detection manner we've employed is peak detector.

| | Freq. | Detector | Note | Spectrum | Factor | Actual | Limit | Margin |
|---|---------|----------|---------|---------------|--------|--------|--------|--------|
| | | Mode | | Reading Level | | FS | @3m | |
| _ | MHz | PK/QP/AV | F/H/E/S | dΒμV | dB | dBμV/m | dBμV/m | dB |
| | 2483.50 | Peak | E | 69.74 | 3.35 | 73.09 | 74.00 | -0.91 |
| | 2483.50 | Average | E | 46.53 | 3.35 | 49.88 | 54.00 | -4.12 |

Operation Band :802.11 n20M Test Date :2013-11-17

Fundamental Frequency :2462 MHz Temp./Humi. :25.4 deg_C / 57 RH

Operation Mode :Bandedge HIGH Engineer :Vito

EUT Pol. :E2 Plan Measurement Antenna Pol. :HORIZONTAL

Actual $FS(dB\mu V/m) = SPA$. Reading level $(dB\mu V) + Factor(dB)$

 $Factor(dB) = Antenna Factor(dB\mu V/m) + Cable Loss(dB) - Pre_Amplifier Gain(dB)$

Note: "F": denotes Fundamental Frequency.; "H": denotes Harmonic Frequency.

"E": denotes Band Edge Frequency.; "S": denotes Spurious Frequency.

The trace on RE(radiation emission) plot is as colored blue, and the detection manner we've employed is peak detector.

| Freq. | Detector | Note | Spectrum | Factor | Actual | Limit | Margin |
|---------|----------|---------|---------------|--------|--------|--------|--------|
| | Mode | | Reading Level | | FS | @3m | |
| MHz | PK/QP/AV | F/H/E/S | dΒμV | dB | dBμV/m | dBμV/m | dB |
| 2483.50 | Peak | E | 70.28 | 3.35 | 73.63 | 74.00 | -0.37 |
| 2483.50 | Average | E | 47.23 | 3.35 | 50.58 | 54.00 | -3.42 |

Unless otherwise stated the results shown in this test report refer only to the sample(s) tested and such sample(s) are retained for 90 days only.

除非另有說明,此報告結果僅對測試之樣品負責,同時此樣品僅保留旬天。本報告未經本公司書面許可,不可都份複製。
This document is issued by the Company subject to its General Conditions of Service printed overleaf, available on request or accessible at <u>www.sgs.com/terms_and_conditions.htm</u> and, for electronic format documents, subject to Terms and Conditions for Electronic Documents at www.sqs.com/terms e-document.htm. Attention is drawn to the limitation of liability, indemnification and jurisdiction issues defined therein. Any holder of this document is advised that information contained hereon reflects the Company's findings at the time of its intervention only and within the limits of Client's instructions, if any. The Company's sole responsibility is to its Client and this document does not exonerate parties to a transaction from exercising all their rights and obligations under the transaction documents. This document cannot be reproduced except in full, without prior written approval of the Company. Any unauthorized alteration, forgery or falsification of the content or appearance of this document is unlawful and offenders may be prosecuted to the fullest extent of the law

SGS Taiwan Ltd. No.134,WuKungRoad,NewTaipeiIndustrialPark,WukuDistrict,NewTaipeiCity,Taiwan24803/新北市五股區新北產業園區五工路 134 號

台灣檢驗科技股份有限公司

t (886-2) 2299-3279



Report No.: E2/2013/A0006 Issue Date: Nov. 18, 2013

Page: 53 of 118

802.11a - Unwanted Emissions into Non-Restricted Frequency Bands Band Edges Test Data CH-Low



Band Edges Test Data CH-High



除非另有說明,此報告結果僅對測試之樣品負責,同時此樣品僅保留90天。本報告未經本公司書面許可,不可部份複製。
This document is issued by the Company subject to its General Conditions of Service printed overleaf, available on request or accessible at www.sgs.com/terms and conditions.htm and, for electronic format documents, subject to Terms and Conditions for Electronic Documents at www.sgs.com/terms and conditions.htm and, for electronic format documents, subject to Terms and Conditions for Electronic Documents at www.sgs.com/terms and conditions.htm and, for electronic Documents at www.sgs.com/terms and conditions.htm and, for electronic Documents at www.sgs.com/terms and conditions.htm and, for electronic Document, htm.

Attention is drawn to the limitation of liability, indemnification and jurisdiction issues defined therein. Any holder of this document is at the time of its intervention only and within the limits of Client's instructions, if any. The Company's sole responsibility is to its Client and this document does not exonerate parties to a transaction from exercising all their rights and obligations under the transaction documents. This document cannot be reproduced except in full, without prior written approval of the Company. Any unauthorized alteration, forgery or falsification of the content or appearance of this document is unlawful and offenders may be prosecuted to the fullest extent of the law.

No.134, WuKungRoad, NewTaipeiIndustrialPark, WukuDistrict, NewTaipeiCity, Taiwan24803/新北市五股區新北產業園區五工路 134 號

台灣檢驗科技股份有限公司

t (886-2) 2299-3279



Report No.: E2/2013/A0006 **Issue Date: Nov. 18, 2013**

Page: 54 of 118

802.11n (5GHz)_20M - Unwanted Emissions into Non-Restricted Frequency Bands **Band Edges Test Data CH-Low**



Band Edges Test Data CH-High



Unless otherwise stated the results shown in this test report refer only to the sample(s) tested and such sample(s) are retained for 90 days only.

除非另有說明,此報告結果僅對測試之樣品負責,同時此樣品僅保留90天。本報告未經本公司書面許可,不可部份複製。
This document is issued by the Company subject to its General Conditions of Service printed overleaf, available on request or accessible at www.sgs.com/terms_and_conditions.htm and, for electronic format documents, subject to Terms and Conditions for Electronic Documents at www.sgs.com/terms e-document.htm. Attention is drawn to the limitation of liability, indemnification and jurisdiction issues defined therein. Any holder of this document is advised that information contained hereon reflects the Company's findings at the time of its intervention only and within the limits of

Client's instructions, if any. The Company's sole responsibility is to its Client and this document does not exonerate parties to a transaction from exercising all their rights and obligations under the transaction documents. This document cannot be reproduced except in full, without prior written approval of the Company. Any unauthorized alteration, forgery or falsification of the content or ap-

pearance of this document is unlawful and offenders may be prosecuted to the fullest extent of the law.

No.134,WuKungRoad,NewTaipeiIndustrialPark,WukuDistrict,NewTaipeiCity,Taiwan24803/新北市五股區新北產業園區五工路 134 號



Report No.: E2/2013/A0006 **Issue Date: Nov. 18, 2013**

Page: 55 of 118

10 SPURIOUS EMISSION TEST

10.1 Standard Applicable

According to §15.247(d),

Emission at antenna port:

In any 100 kHz bandwidth outside the frequency band in which the spread spectrum or digitally modulated intentional radiator is operating, the radio frequency power that is produced by the intentional radiator shall be at least 20 dB below that in the 100 kHz bandwidth within the band that contains the highest level of the desired power, based on either an RF conducted or a radiated measurement, provided the transmitter demonstrates compliance with the peak conducted power limits. If the transmitter complies with the conducted power limits based on the use of RMS averaging over a time interval, as permitted under paragraph (b)(3) of this section, the attenuation required under this paragraph shall be 30 dB instead of 20 dB.

Radiated Spurious Emission

Attenuation below the general limits specified in § 15.209(a) is not required. In addition, radiated emissions which fall in the restricted bands, as defined in § 15.205(a), must also comply with the radiated emission limits specified in § 15.209(a) (see § 15.205(c)).

And according to §15.33(a) (1), for an intentional radiator operates below 10GHz, the frequency range of measurements: to the tenth harmonic of the highest fundamental frequency or to 40GHz, whichever is lower.

10.2 Measurement Equipment Used:

10.2.1 Conducted Emission at antenna port:

Refer to section 7.2 for details.

10.2.2 Radiated emission:

Refer to section 9.2.2 for details.

10.3 Test SET-UP:

10.3.1 Conducted Emission at antenna port:

Refer to section 7.3 for details.

10.3.2 Radiated emission:

Refer to section 9.3.2 for details.

Unless otherwise stated the results shown in this test report refer only to the sample(s) tested and such sample(s) are retained for 90 days only.

除非另有說明,此報告結果僅對測試之樣品負責,同時此樣品僅保留90天。本報告未經本公司書面許可,不可部份複製。
This document is issued by the Company subject to its General Conditions of Service printed overleaf, available on request or accessible at <u>www.sqs.com/terms_and_conditions.htm</u> and, for electronic format documents, subject to Terms and Conditions for Electronic Documents at www.sgs.com/terms-e-document.htm. Attention is drawn to the limitation of liability, indemnification and jurisdiction issues defined therein. Any holder of this document is advised that information contained hereon reflects the Company's findings at the time of its intervention only and within the limits of Client's instructions, if any. The Company's sole responsibility is to its Client and this document does not exonerate parties to a transaction from exercising all their rights and obligations under the transaction documents. This document cannot be reproduced except in full, without prior written approval of the Company. Any unauthorized alteration, forgery or falsification of the content or appearance of this document is unlawful and offenders may be prosecuted to the fullest extent of the law

SGS Taiwan Ltd. No.134,WuKungRoad,NewTaipeiIndustrialPark,WukuDistrict,NewTaipeiCity,Taiwan24803/新北市五股區新北產業園區五工路 134 號



Report No.: E2/2013/A0006 **Issue Date: Nov. 18, 2013**

Page: 56 of 118

10.4 Measurement Procedure:

Radiated Emission:

- 1. The EUT was placed on a turn table which is 0.8m above ground plane.
- 2. The turn table shall rotate 360 degrees to determine the position of maximum emission level.
- 3. EUT is set 3m away from the receiving antenna which varied from 1m to 4m to find out the highest emissions.
- 4. When measurement procedures for electric field radiated emissions above 1 GHz the EUT measurement is to be made "while keeping the antenna in the 'cone of radiation' from that area and pointed at the area both in azimuth and elevation, with polarization oriented for maximum response." is still within the 3dB illumination BW of the measurement antenna.
- 5. Maximum procedure was performed on the six highest emissions to ensure EUT compliance.
- 6. And also, each emission was to be maximized by changing the polarization of receiving antenna both horizontal and vertical. On spectrum, change spectrum mode in linear display mode, and reduce VBW = 10Hz if average reading is measured.
- 7. Repeat above procedures until all default test channel measured were complete.

Conducted Emission:

- To connect Antenna Port of EUT to Spectrum.
- Set RBW = 100K & VBW = 300K on Spectrum. 2.
- 3. Sweep the frequency to determine spurious emission as seen on spectrum from span of 30 to 3G, 3G to 8G, 8G to 13G, 13G to 18G and 18G to 26.5GHz, 18G to 40GHz (applicable if operation mode is 5GHz)
- Via Software, combine 5 spans of frequency range into one plot 4.
- Repeat above procedures until all default test channel measured were complete. 5.

Unless otherwise stated the results shown in this test report refer only to the sample(s) tested and such sample(s) are retained for 90 days only.

除非另有說明,此報告結果僅對測試之樣品負責,同時此樣品僅保留90天。本報告未經本公司書面許可,不可部份複製。

This document is issued by the Company subject to its General Conditions of Service printed overleaf, available on request or accessible at www.sqs.com/terms-and-conditions.htm and, for electronic format documents, subject to Terms and Conditions for Electronic Documents at www.sgs.com/terms-e-document.htm. Attention is drawn to the limitation of liability, indemnification and jurisdiction issues defined therein. Any holder of this document is advised that information contained hereon reflects the Company's findings at the time of its intervention only and within the limits of Client's instructions, if any. The Company's sole responsibility is to its Client and this document does not exonerate parties to a transaction from exercising all their rights and obligations under the transaction documents. This document cannot be reproduced except in full, without prior written approval of the Company. Any unauthorized alteration, forgery or falsification of the content or appearance of this document is unlawful and offenders may be prosecuted to the fullest extent of the law

> f (886-2) 2298-0488 www.tw.sqs.com

SGS Taiwan Ltd.



Report No.: E2/2013/A0006 **Issue Date: Nov. 18, 2013**

Page: 57 of 118

10.5 Field Strength Calculation

The field strength is calculated by adding the Antenna Factor and Cable Factor and subtracting the Amplifier Gain and Duty Cycle Correction Factor (if any) from the measured reading. The basic equation with a sample calculation is as follows:

$$FS = RA + AF + CL - AG$$

| Where | FS = Field Strength | CL = Cable Attenuation Factor (Cable Loss) | | |
|-------|------------------------|--|--|--|
| | RA = Reading Amplitude | AG = Amplifier Gain | | |
| | AF = Antenna Factor | | | |

10.6 Measurement Result:

Note: Refer to next page spectrum analyzer data chart and tabular data sheets.

Unless otherwise stated the results shown in this test report refer only to the sample(s) tested and such sample(s) are retained for 90 days only.

除非另有說明,此報告結果僅對測試之樣品負責,同時此樣品僅保留旬天。本報告未經本公司書面許可,不可都份複製。
This document is issued by the Company subject to its General Conditions of Service printed overleaf, available on request or accessible at <u>www.sgs.com/terms_and_conditions.htm</u> and, for electronic format documents, subject to Terms and Conditions for Electronic Documents at www.sgs.com/terms e-document.htm. Attention is drawn to the limitation of liability, indemnification and jurisdiction issues defined therein. Any holder of this document is advised that information contained hereon reflects the Company's findings at the time of its intervention only and within the limits of Client's instructions, if any. The Company's sole responsibility is to its Client and this document does not exonerate parties to a transaction from exercising all their rights and obligations under the transaction documents. This document cannot be reproduced except in full, without prior written approval of the Company. Any unauthorized alteration, forgery or falsification of the content or appearance of this document is unlawful and offenders may be prosecuted to the fullest extent of the law.

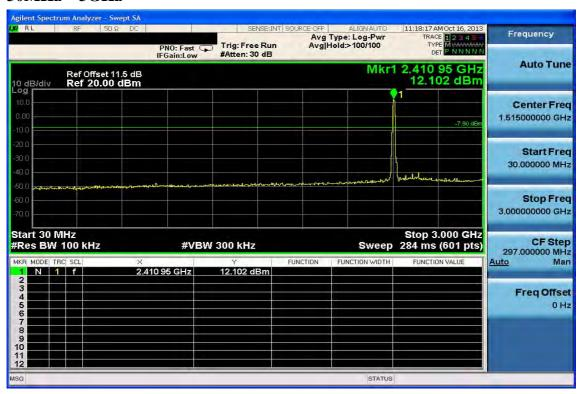
SGS Taiwan Ltd. No.134,WuKungRoad,NewTaipeiIndustrialPark,WukuDistrict,NewTaipeiCity,Taiwan24803/新北市五股區新北產業園區五工路 134 號



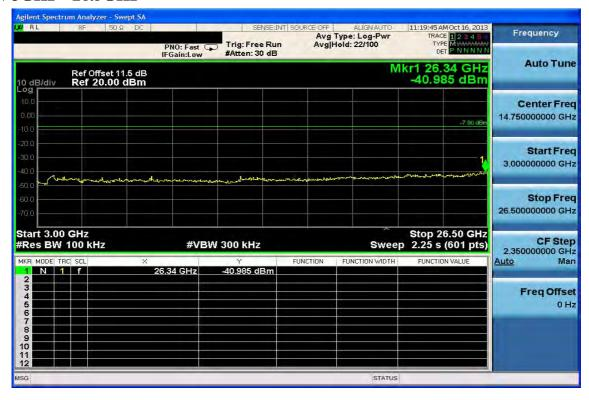
Report No.: E2/2013/A0006 **Issue Date: Nov. 18, 2013**

Page: 58 of 118

Conducted Spurious Emission Measurement Result (802.11b) Ch Low 30MHz - 3GHz



Ch Low 3GHz - 26.5GHz



Unless otherwise stated the results shown in this test report refer only to the sample(s) tested and such sample(s) are retained for 90 days only.

除非另有說明,此報告結果僅對測試之樣品負責,同時此樣品僅保留90天。本報告未經本公司書面許可,不可部份複製。
This document is issued by the Company subject to its General Conditions of Service printed overleaf, available on request or accessible at www.sgs.com/terms_and_conditions.htm and, for electronic format documents, subject to Terms and Conditions for Electronic Documents at www.sgs.com/terms e-document.htm. Attention is drawn to the limitation of liability, indemnification and jurisdiction issues defined therein. Any holder of this document is advised that information contained hereon reflects the Company's findings at the time of its intervention only and within the limits of Client's instructions, if any. The Company's sole responsibility is to its Client and this document does not exonerate parties to a transaction from exercising all their rights and obligations under the transaction documents. This document cannot be reproduced except in full, without prior written approval of the Company. Any unauthorized alteration, forgery or falsification of the content or appearance of this document is unlawful and offenders may be prosecuted to the fullest extent of the law.

No.134,WuKungRoad,NewTaipeiIndustrialPark,WukuDistrict,NewTaipeiCity,Taiwan24803/新北市五股區新北產業園區五工路 134 號

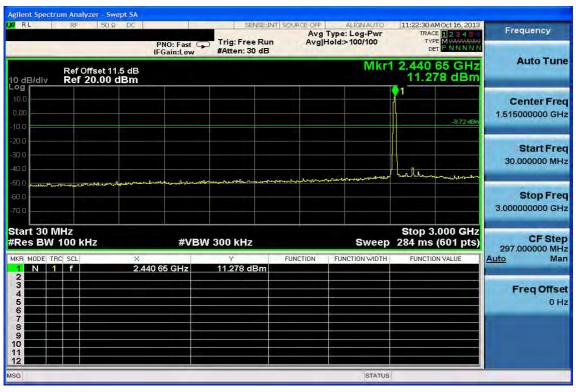
台灣檢驗科技股份有限公司

t (886-2) 2299-3279

Report No.: E2/2013/A0006 Issue Date: Nov. 18, 2013

Page: 59 of 118

Ch Mid 30MHz - 3GHz



Ch Mid 3GHz - 26.5GHz



Unless otherwise stated the results shown in this test report refer only to the sample(s) tested and such sample(s) are retained for 90 days only.

除非另有說明,此報告結果僅對測試之樣品負責,同時此樣品僅保留90天。本報告未經本公司書面許可,不可部份複製。
This document is issued by the Company subject to its General Conditions of Service printed overleaf, available on request or accessible at www.sgs.com/terms and conditions.htm and, for electronic format documents, subject to Terms and Conditions for Electronic Documents at www.sgs.com/terms and conditions.htm and, for electronic format documents, subject to Terms and Conditions for Electronic Documents at www.sgs.com/terms and conditions.htm and, for electronic Documents at www.sgs.com/terms and conditions.htm and, for electronic Documents at www.sgs.com/terms and conditions.htm and, for electronic Document, htm.

Attention is drawn to the limitation of liability, indemnification and jurisdiction issues defined therein. Any holder of this document is at the time of its intervention only and within the limits of Client's instructions, if any. The Company's sole responsibility is to its Client and this document does not exonerate parties to a transaction from exercising all their rights and obligations under the transaction documents. This document cannot be reproduced except in full, without prior written approval of the Company. Any unauthorized alteration, forgery or falsification of the content or appearance of this document is unlawful and offenders may be prosecuted to the fullest extent of the law.

Ltd. No. 134, WuKungRoad, NewTaipeiIndustrialPark, WukuDistrict, NewTaipeiCity, Taiwan 24803/新北市五股區新北產業園區五工路 134 號

台灣檢驗科技股份有限公司

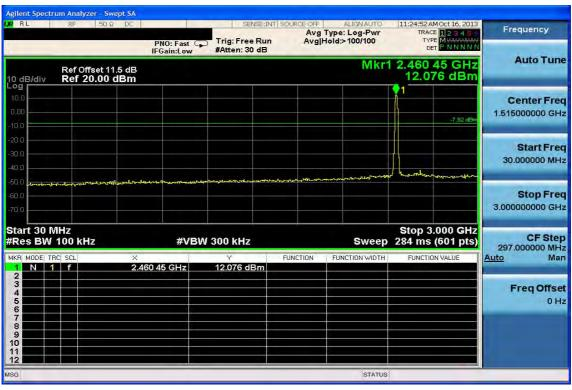
t (886-2) 2299-3279

f (886-2) 2298-0488

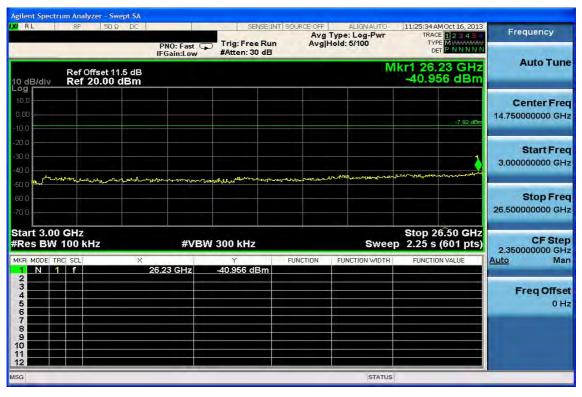
Report No.: E2/2013/A0006 **Issue Date: Nov. 18, 2013**

Page: 60 of 118

Ch High 30MHz - 3GHz



Ch High 3GHz - 26.5GHz



Unless otherwise stated the results shown in this test report refer only to the sample(s) tested and such sample(s) are retained for 90 days only.

除非另有說明,此報告結果僅對測試之樣品負責,同時此樣品僅保留90天。本報告未經本公司書面許可,不可部份複製。
This document is issued by the Company subject to its General Conditions of Service printed overleaf, available on request or accessible at www.sgs.com/terms_and_conditions.htm and, for electronic format documents, subject to Terms and Conditions for Electronic Documents at www.sgs.com/terms e-document.htm. Attention is drawn to the limitation of liability, indemnification and jurisdiction issues defined therein. Any holder of this document is advised that information contained hereon reflects the Company's findings at the time of its intervention only and within the limits of Client's instructions, if any. The Company's sole responsibility is to its Client and this document does not exonerate parties to a transaction from exercising all their rights and obligations under the transaction documents. This document cannot be reproduced except in full, without prior written approval of the Company. Any unauthorized alteration, forgery or falsification of the content or appearance of this document is unlawful and offenders may be prosecuted to the fullest extent of the law.

No.134,WuKungRoad,NewTaipeiIndustrialPark,WukuDistrict,NewTaipeiCity,Taiwan24803/新北市五股區新北產業園區五工路 134 號

台灣檢驗科技股份有限公司

t (886-2) 2299-3279

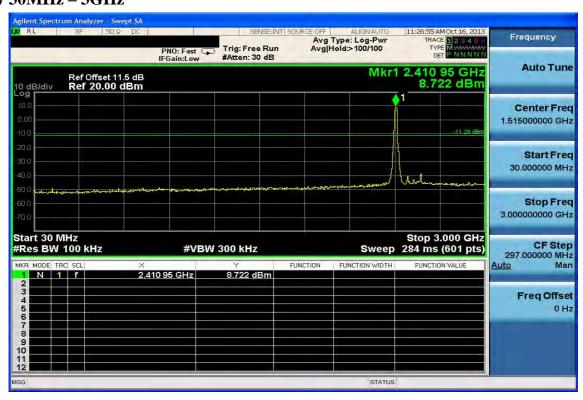
f (886-2) 2298-0488



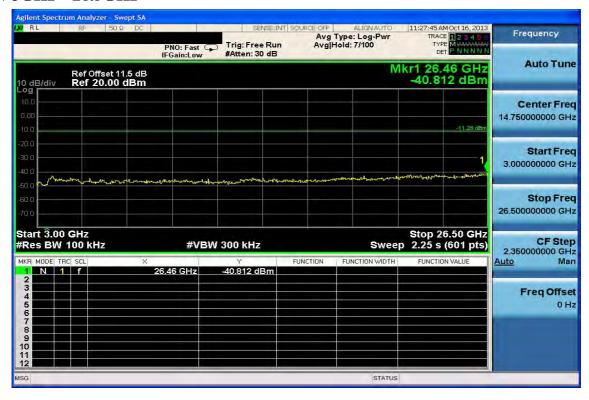
Report No.: E2/2013/A0006 **Issue Date: Nov. 18, 2013**

Page: 61 of 118

Conducted Spurious Emission Measurement Result (802.11g) Ch Low 30MHz - 3GHz



Ch Low 3GHz - 26.5GHz



Unless otherwise stated the results shown in this test report refer only to the sample(s) tested and such sample(s) are retained for 90 days only. 除非另有說明,此報告結果僅對測試之樣品負責,同時此樣品僅保留90天。本報告未經本公司書面許可,不可部份複製。
This document is issued by the Company subject to its General Conditions of Service printed overleaf, available on request or accessible at www.sgs.com/terms and conditions.htm and, for electronic format documents, subject to Terms and Conditions for Electronic Documents at www.sgs.com/terms e-document.htm. Attention is drawn to the limitation of liability, indemnification and jurisdiction issues defined therein. Any holder of this document is advised that information contained hereon reflects the Company's findings at the time of its intervention only and within the limits of Client's instructions, if any. The Company's sole responsibility is to its Client and this document does not exonerate parties to a transaction from exercising all their rights and obligations under the transaction documents. This document cannot be reproduced except in full, without prior written approval of the Company. Any unauthorized alteration, forgery or falsification of the content or appearance of this document is unlawful and offenders may be prosecuted to the fullest extent of the law.

No.134,WuKungRoad,NewTaipeiIndustrialPark,WukuDistrict,NewTaipeiCity,Taiwan24803/新北市五股區新北產業園區五工路 134 號

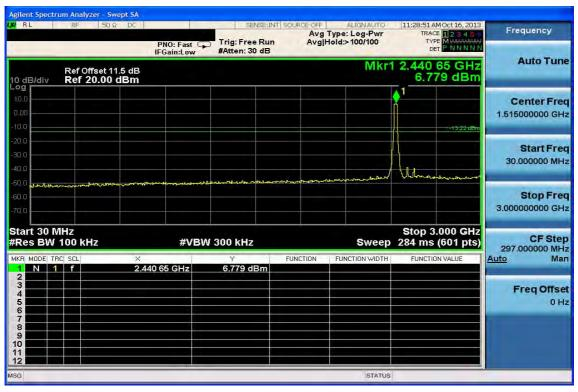
台灣檢驗科技股份有限公司

t (886-2) 2299-3279

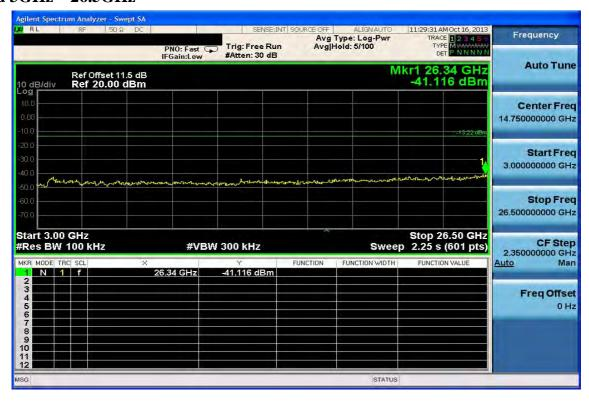
Report No.: E2/2013/A0006 **Issue Date: Nov. 18, 2013**

Page: 62 of 118

Ch Mid 30MHz - 3GHz



Ch Mid 3GHz - 26.5GHz



Unless otherwise stated the results shown in this test report refer only to the sample(s) tested and such sample(s) are retained for 90 days only.

除非另有說明,此報告結果僅對測試之樣品負責,同時此樣品僅保留90天。本報告未經本公司書面許可,不可部份複製。
This document is issued by the Company subject to its General Conditions of Service printed overleaf, available on request or accessible at www.sgs.com/terms_and_conditions.htm and, for electronic format documents, subject to Terms and Conditions for Electronic Documents at www.sgs.com/terms e-document.htm. Attention is drawn to the limitation of liability, indemnification and jurisdiction issues defined therein. Any holder of this document is advised that information contained hereon reflects the Company's findings at the time of its intervention only and within the limits of Client's instructions, if any. The Company's sole responsibility is to its Client and this document does not exonerate parties to a transaction from exercising all their rights and obligations under the transaction documents. This document cannot be reproduced except in full, without prior written approval of the Company. Any unauthorized alteration, forgery or falsification of the content or appearance of this document is unlawful and offenders may be prosecuted to the fullest extent of the law.

No.134,WuKungRoad,NewTaipeiIndustrialPark,WukuDistrict,NewTaipeiCity,Taiwan24803/新北市五股區新北產業園區五工路 134 號

台灣檢驗科技股份有限公司

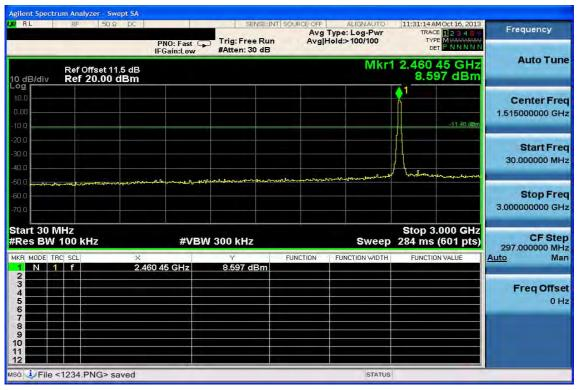
t (886-2) 2299-3279

f (886-2) 2298-0488

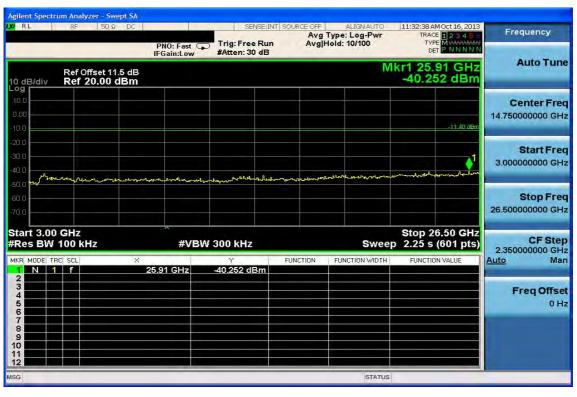
Report No.: E2/2013/A0006 **Issue Date: Nov. 18, 2013**

Page: 63 of 118

Ch High 30MHz - 3GHz



Ch High 3GHz - 26.5GHz



Unless otherwise stated the results shown in this test report refer only to the sample(s) tested and such sample(s) are retained for 90 days only.

除非另有說明,此報告結果僅對測試之樣品負責,同時此樣品僅保留90天。本報告未經本公司書面許可,不可部份複製。
This document is issued by the Company subject to its General Conditions of Service printed overleaf, available on request or accessible at www.sgs.com/terms_and_conditions.htm and, for electronic format documents, subject to Terms and Conditions for Electronic Documents at www.sgs.com/terms e-document.htm. Attention is drawn to the limitation of liability, indemnification and jurisdiction issues defined therein. Any holder of this document is advised that information contained hereon reflects the Company's findings at the time of its intervention only and within the limits of Client's instructions, if any. The Company's sole responsibility is to its Client and this document does not exonerate parties to a transaction from exercising all their rights and obligations under the transaction documents. This document cannot be reproduced except in full, without prior written approval of the Company. Any unauthorized alteration, forgery or falsification of the content or appearance of this document is unlawful and offenders may be prosecuted to the fullest extent of the law.

No.134,WuKungRoad,NewTaipeiIndustrialPark,WukuDistrict,NewTaipeiCity,Taiwan24803/新北市五股區新北產業園區五工路 134 號

台灣檢驗科技股份有限公司

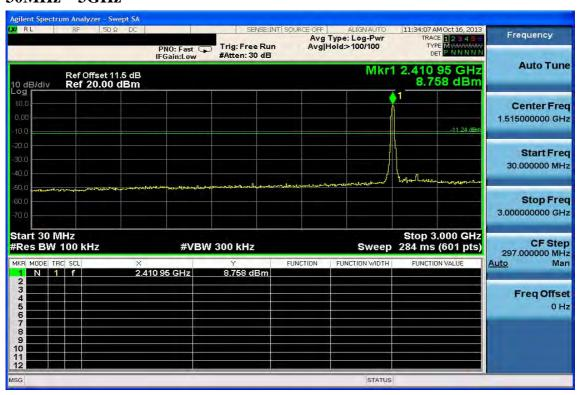
t (886-2) 2299-3279



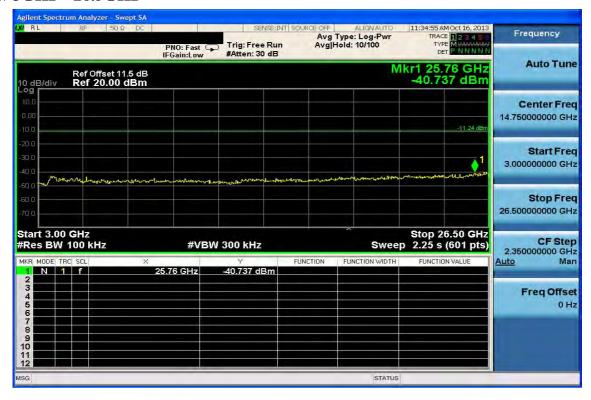
Report No.: E2/2013/A0006 **Issue Date: Nov. 18, 2013**

Page: 64 of 118

Conducted Spurious Emission Measurement Result (802.11n_20M) Ch Low 30MHz - 3GHz



Ch Low 3GHz - 26.5GHz



Unless otherwise stated the results shown in this test report refer only to the sample(s) tested and such sample(s) are retained for 90 days only. 除非另有說明,此報告結果僅對測試之樣品負責,同時此樣品僅保留90天。本報告未經本公司書面許可,不可部份複製。
This document is issued by the Company subject to its General Conditions of Service printed overleaf, available on request or accessible at www.sgs.com/terms and conditions.htm and, for elec-

tronic format documents, subject to Terms and Conditions for Electronic Documents at www.sgs.com/terms e-document.htm. Attention is drawn to the limitation of liability, indemnification and jurisdiction issues defined therein. Any holder of this document is advised that information contained hereon reflects the Company's findings at the time of its intervention only and within the limits of Client's instructions, if any. The Company's sole responsibility is to its Client and this document does not exonerate parties to a transaction from exercising all their rights and obligations under the transaction documents. This document cannot be reproduced except in full, without prior written approval of the Company. Any unauthorized alteration, forgery or falsification of the content or appearance of this document is unlawful and offenders may be prosecuted to the fullest extent of the law.

No.134,WuKungRoad,NewTaipeiIndustrialPark,WukuDistrict,NewTaipeiCity,Taiwan24803/新北市五股區新北產業園區五工路 134 號

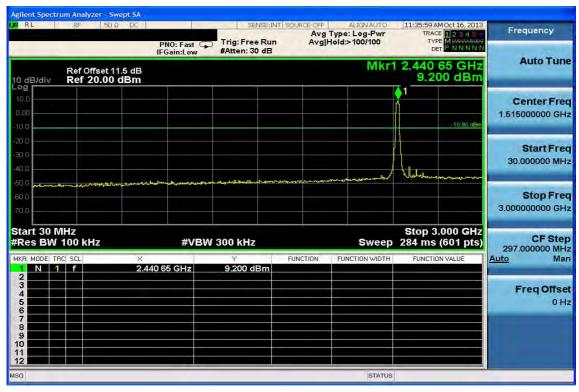
台灣檢驗科技股份有限公司

t (886-2) 2299-3279

Report No.: E2/2013/A0006 **Issue Date: Nov. 18, 2013**

Page: 65 of 118

Ch Mid 30MHz - 3GHz



Ch Mid 3GHz - 26.5GHz



Unless otherwise stated the results shown in this test report refer only to the sample(s) tested and such sample(s) are retained for 90 days only.

除非另有說明,此報告結果僅對測試之樣品負責,同時此樣品僅保留90天。本報告未經本公司書面許可,不可部份複製。
This document is issued by the Company subject to its General Conditions of Service printed overleaf, available on request or accessible at www.sgs.com/terms_and_conditions.htm and, for electronic format documents, subject to Terms and Conditions for Electronic Documents at www.sgs.com/terms e-document.htm. Attention is drawn to the limitation of liability, indemnification and jurisdiction issues defined therein. Any holder of this document is advised that information contained hereon reflects the Company's findings at the time of its intervention only and within the limits of Client's instructions, if any. The Company's sole responsibility is to its Client and this document does not exonerate parties to a transaction from exercising all their rights and obligations under the transaction documents. This document cannot be reproduced except in full, without prior written approval of the Company. Any unauthorized alteration, forgery or falsification of the content or appearance of this document is unlawful and offenders may be prosecuted to the fullest extent of the law.

No.134,WuKungRoad,NewTaipeiIndustrialPark,WukuDistrict,NewTaipeiCity,Taiwan24803/新北市五股區新北產業園區五工路 134 號

台灣檢驗科技股份有限公司

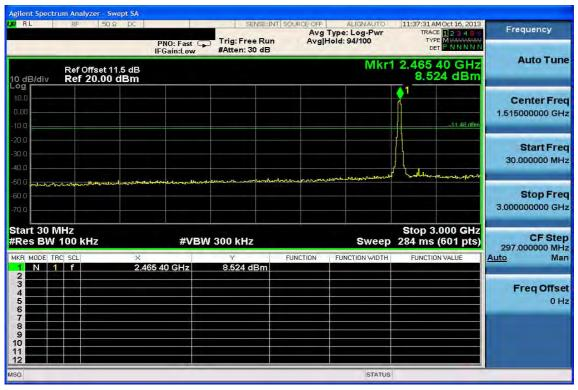
t (886-2) 2299-3279

f (886-2) 2298-0488

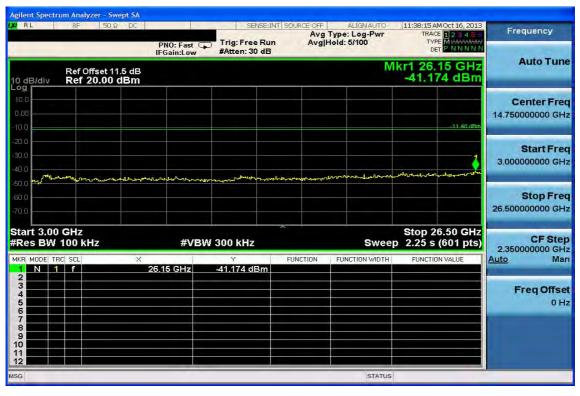
Report No.: E2/2013/A0006 **Issue Date: Nov. 18, 2013**

Page: 66 of 118

Ch High 30MHz - 3GHz



Ch High 3GHz - 26.5GHz



Unless otherwise stated the results shown in this test report refer only to the sample(s) tested and such sample(s) are retained for 90 days only.

除非另有說明,此報告結果僅對測試之樣品負責,同時此樣品僅保留90天。本報告未經本公司書面許可,不可部份複製。
This document is issued by the Company subject to its General Conditions of Service printed overleaf, available on request or accessible at www.sgs.com/terms_and_conditions.htm and, for electronic format documents, subject to Terms and Conditions for Electronic Documents at www.sgs.com/terms e-document.htm. Attention is drawn to the limitation of liability, indemnification and jurisdiction issues defined therein. Any holder of this document is advised that information contained hereon reflects the Company's findings at the time of its intervention only and within the limits of Client's instructions, if any. The Company's sole responsibility is to its Client and this document does not exonerate parties to a transaction from exercising all their rights and obligations under the transaction documents. This document cannot be reproduced except in full, without prior written approval of the Company. Any unauthorized alteration, forgery or falsification of the content or appearance of this document is unlawful and offenders may be prosecuted to the fullest extent of the law.

No.134,WuKungRoad,NewTaipeiIndustrialPark,WukuDistrict,NewTaipeiCity,Taiwan24803/新北市五股區新北產業園區五工路 134 號

台灣檢驗科技股份有限公司

t (886-2) 2299-3279

f (886-2) 2298-0488

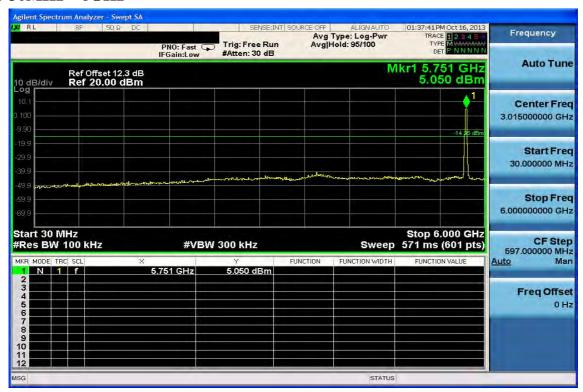


Report No.: E2/2013/A0006 **Issue Date: Nov. 18, 2013**

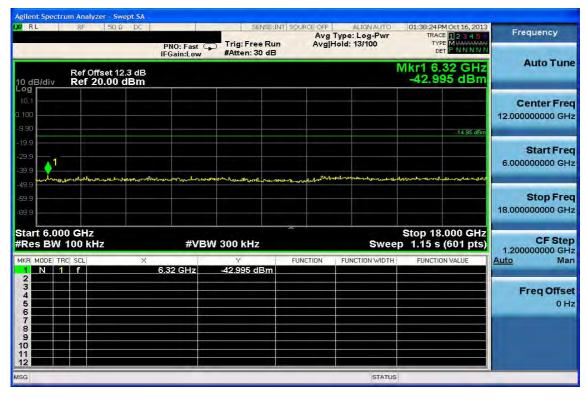
Page: 67 of 118

Conducted Spurious Emission Measurement Result (802.11a)

Ch Low 30MHz - 6GHz



Ch Low 6GHz - 18GHz



Unless otherwise stated the results shown in this test report refer only to the sample(s) tested and such sample(s) are retained for 90 days only. 除非另有說明,此報告結果僅對測試之樣品負責,同時此樣品僅保留90天。本報告未經本公司書面許可,不可部份複製。
This document is issued by the Company subject to its General Conditions of Service printed overleaf, available on request or accessible at www.sgs.com/terms and conditions.htm and, for electronic format documents, subject to Terms and Conditions for Electronic Documents at www.sgs.com/terms e-document.htm. Attention is drawn to the limitation of liability, indemnification and jurisdiction issues defined therein. Any holder of this document is advised that information contained hereon reflects the Company's findings at the time of its intervention only and within the limits of Client's instructions, if any. The Company's sole responsibility is to its Client and this document does not exonerate parties to a transaction from exercising all their rights and obligations under the transaction documents. This document cannot be reproduced except in full, without prior written approval of the Company. Any unauthorized alteration, forgery or falsification of the content or appearance of this document is unlawful and offenders may be prosecuted to the fullest extent of the law.

No.134,WuKungRoad,NewTaipeiIndustrialPark,WukuDistrict,NewTaipeiCity,Taiwan24803/新北市五股區新北產業園區五工路 134 號

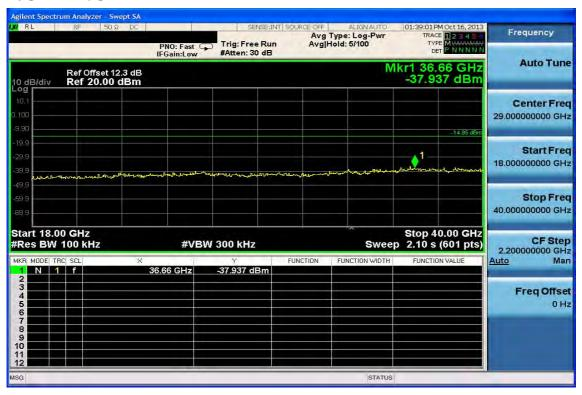
台灣檢驗科技股份有限公司

t (886-2) 2299-3279

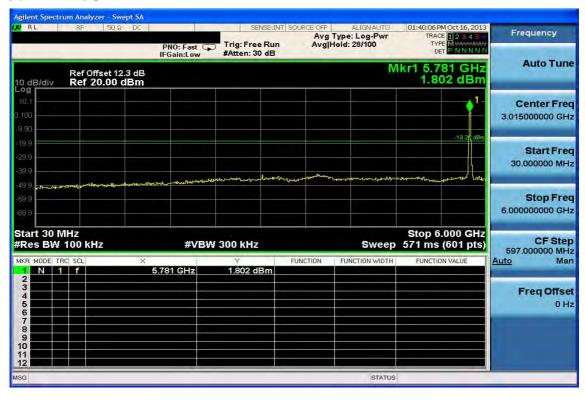
Report No.: E2/2013/A0006 **Issue Date: Nov. 18, 2013**

Page: 68 of 118

Ch Low 18GHz - 40GHz



Ch Mid 30MHz - 6GHz



Unless otherwise stated the results shown in this test report refer only to the sample(s) tested and such sample(s) are retained for 90 days only.

除非另有說明,此報告結果僅對測試之樣品負責,同時此樣品僅保留90天。本報告未經本公司書面許可,不可部份複製。
This document is issued by the Company subject to its General Conditions of Service printed overleaf, available on request or accessible at www.sgs.com/terms_and_conditions.htm and, for electronic format documents, subject to Terms and Conditions for Electronic Documents at www.sgs.com/terms e-document.htm. Attention is drawn to the limitation of liability, indemnification and jurisdiction issues defined therein. Any holder of this document is advised that information contained hereon reflects the Company's findings at the time of its intervention only and within the limits of Client's instructions, if any. The Company's sole responsibility is to its Client and this document does not exonerate parties to a transaction from exercising all their rights and obligations under the transaction documents. This document cannot be reproduced except in full, without prior written approval of the Company. Any unauthorized alteration, forgery or falsification of the content or appearance of this document is unlawful and offenders may be prosecuted to the fullest extent of the law.

No.134,WuKungRoad,NewTaipeiIndustrialPark,WukuDistrict,NewTaipeiCity,Taiwan24803/新北市五股區新北產業園區五工路 134 號

台灣檢驗科技股份有限公司

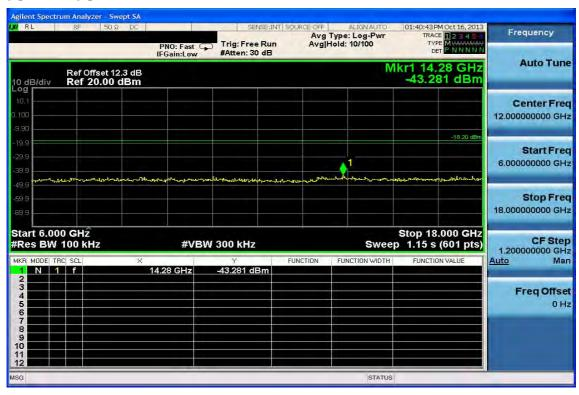
t (886-2) 2299-3279

f (886-2) 2298-0488

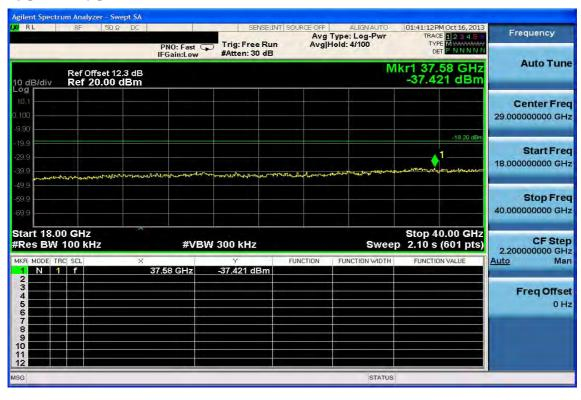
Report No.: E2/2013/A0006 **Issue Date: Nov. 18, 2013**

Page: 69 of 118

Ch Mid 6GHz - 18GHz



Ch Mid 18GHz - 40GHz



Unless otherwise stated the results shown in this test report refer only to the sample(s) tested and such sample(s) are retained for 90 days only.

除非另有說明,此報告結果僅對測試之樣品負責,同時此樣品僅保留90天。本報告未經本公司書面許可,不可部份複製。
This document is issued by the Company subject to its General Conditions of Service printed overleaf, available on request or accessible at www.sgs.com/terms_and_conditions.htm and, for electronic format documents, subject to Terms and Conditions for Electronic Documents at www.sgs.com/terms e-document.htm. Attention is drawn to the limitation of liability, indemnification and jurisdiction issues defined therein. Any holder of this document is advised that information contained hereon reflects the Company's findings at the time of its intervention only and within the limits of Client's instructions, if any. The Company's sole responsibility is to its Client and this document does not exonerate parties to a transaction from exercising all their rights and obligations under the transaction documents. This document cannot be reproduced except in full, without prior written approval of the Company. Any unauthorized alteration, forgery or falsification of the content or appearance of this document is unlawful and offenders may be prosecuted to the fullest extent of the law.

No.134,WuKungRoad,NewTaipeiIndustrialPark,WukuDistrict,NewTaipeiCity,Taiwan24803/新北市五股區新北產業園區五工路 134 號

台灣檢驗科技股份有限公司

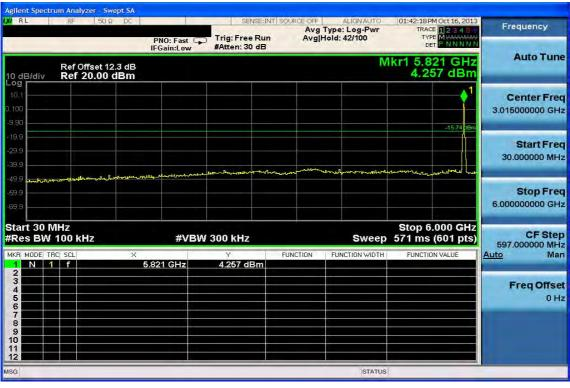
t (886-2) 2299-3279

f (886-2) 2298-0488

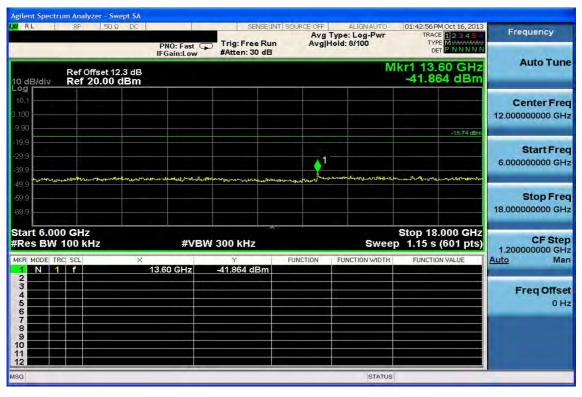
Report No.: E2/2013/A0006 **Issue Date: Nov. 18, 2013**

Page: 70 of 118

Ch High 30MHz - 6GHz



Ch High 6GHz - 18GHz



Unless otherwise stated the results shown in this test report refer only to the sample(s) tested and such sample(s) are retained for 90 days only.

Offices Other Wine States and the County of the Company subject to its General Conditions of Service printed overleaf, available on request or accessible at <u>www.sgs.com/terms_and_conditions.htm</u> and, for electronic format documents, subject to Terms and Conditions for Electronic Documents at www.sgs.com/terms e-document.htm. Attention is drawn to the limitation of liability, indemnification and jurisdiction issues defined therein. Any holder of this document is advised that information contained hereon reflects the Company's findings at the time of its intervention only and within the limits of Client's instructions, if any. The Company's sole responsibility is to its Client and this document does not exonerate parties to a transaction from exercising all their rights and obligations under the transaction documents. This document cannot be reproduced except in full, without prior written approval of the Company. Any unauthorized alteration, forgery or falsification of the content or appearance of this document is unlawful and offenders may be prosecuted to the fullest extent of the law.

No.134,WuKungRoad,NewTaipeiIndustrialPark,WukuDistrict,NewTaipeiCity,Taiwan24803/新北市五股區新北產業園區五工路 134 號

台灣檢驗科技股份有限公司

t (886-2) 2299-3279

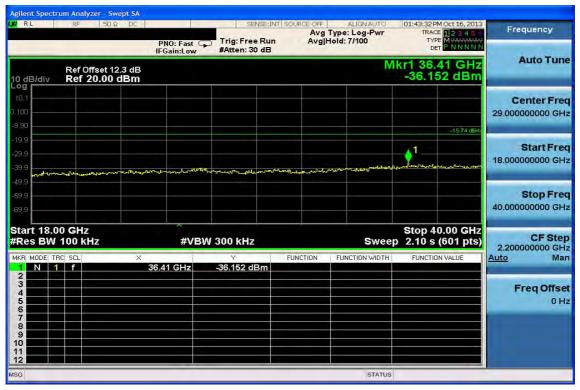
f (886-2) 2298-0488



Report No.: E2/2013/A0006 **Issue Date: Nov. 18, 2013**

Page: 71 of 118

Ch High 18GHz - 40GHz



Unless otherwise stated the results shown in this test report refer only to the sample(s) tested and such sample(s) are retained for 90 days only.
除非另有說明,此報告結果僅對測試之樣品負責,同時此樣品僅保留90天。本報告未經本公司書面許可,不可部份複製。
This document is issued by the Company subject to its General Conditions of Service printed overleaf, available on request or accessible at www.sgs.com/terms and conditions.htm and, for electronic format documents, subject to Terms and Conditions for Electronic Documents at www.sgs.com/terms e-document.htm. Attention is drawn to the limitation of liability, indemnification and jurisdiction issues defined therein. Any holder of this document is advised that information contained hereon reflects the Company's findings at the time of its intervention only and within the limits of the control of the contro Client's instructions, if any. The Company's sole responsibility is to its Client and this document does not exonerate parties to a transaction from exercising all their rights and obligations under the transaction documents. This document cannot be reproduced except in full, without prior written approval of the Company. Any unauthorized alteration, forgery or falsification of the content or appearance of this document is unlawful and offenders may be prosecuted to the fullest extent of the law.

No.134,WuKungRoad,NewTaipeilndustrialPark,WukuDistrict,NewTaipeiCity,Taiwan24803/新北市五股區新北產業園區五工路 134 號

台灣檢驗科技股份有限公司

t (886-2) 2299-3279

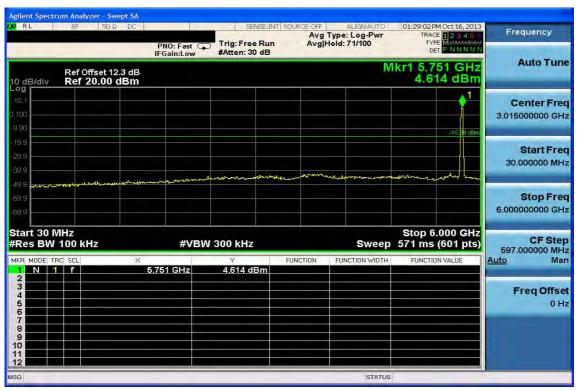
f (886-2) 2298-0488



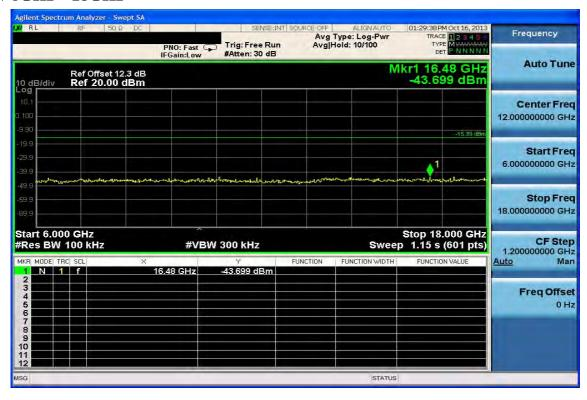
Report No.: E2/2013/A0006 Issue Date: Nov. 18, 2013

Page: 72 of 118

Conducted Spurious Emission Measurement Result (802.11n (5GHz)_20M) Ch Low 30MHz – 6GHz



Ch Low 6GHz - 18GHz



Unless otherwise stated the results shown in this test report refer only to the sample(s) tested and such sample(s) are retained for 90 days only. 除非另有說明,此報告結果僅對測試之樣品負責,同時此樣品僅保留90天。本報告未經本公司書面許可,不可部份複製。
This document is issued by the Company subject to its General Conditions of Service printed overleaf, available on request or accessible at www.sgs.com/terms and conditions.htm and, for elec-

This document is issued by the Company subject to its General Conditions of Service printed overleaf, available on request or accessible at www.sgs.com/terms and conditions.htm and, for electronic format documents, subject to Terms and Conditions for Electronic Documents at www.sgs.com/terms e-document.htm. Attention is drawn to the limitation of liability, indemnification and jurisdiction issues defined therein. Any holder of this document is advised that information contained hereon reflects the Company's findings at the time of its intervention only and within the limits of Client's instructions, if any. The Company's sole responsibility is to its Client and this document does not exonerate parties to a transaction from exercising all their rights and obligations under the transaction documents. This document cannot be reproduced except in full, without prior written approval of the Company. Any unauthorized alteration, forgery or falsification of the content or appearance of this document is unlawful and offenders may be prosecuted to the fullest extent of the law.

No.134, WuKungRoad, NewTaipeiIndustrialPark, WukuDistrict, NewTaipeiCity, Taiwan24803/新北市五股區新北產業園區五工路 134 號

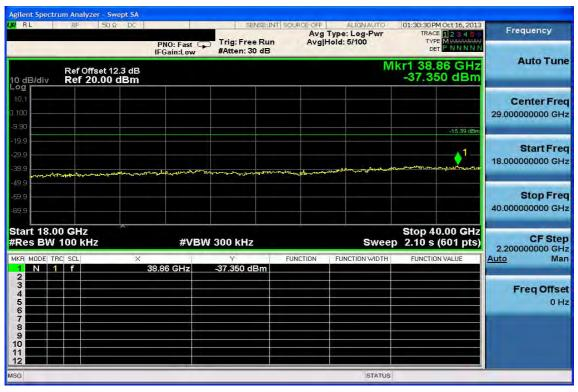
台灣檢驗科技股份有限公司

t (886-2) 2299-3279

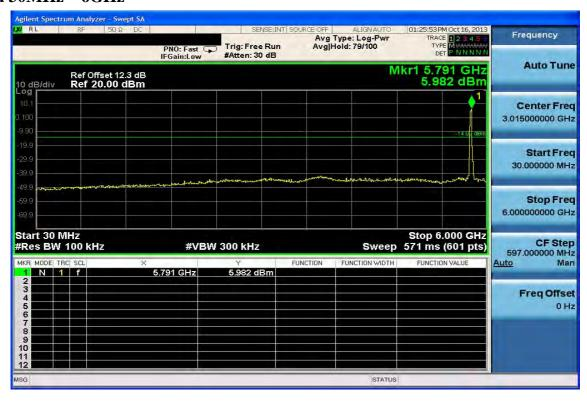
Report No.: E2/2013/A0006 **Issue Date: Nov. 18, 2013**

Page: 73 of 118

Ch Low 18GHz - 40GHz



Ch Mid 30MHz - 6GHz



Unless otherwise stated the results shown in this test report refer only to the sample(s) tested and such sample(s) are retained for 90 days only.

Offices Other Wine States and the County of the Company subject to its General Conditions of Service printed overleaf, available on request or accessible at <u>www.sgs.com/terms_and_conditions.htm</u> and, for electronic format documents, subject to Terms and Conditions for Electronic Documents at www.sgs.com/terms e-document.htm. Attention is drawn to the limitation of liability, indemnification and jurisdiction issues defined therein. Any holder of this document is advised that information contained hereon reflects the Company's findings at the time of its intervention only and within the limits of Client's instructions, if any. The Company's sole responsibility is to its Client and this document does not exonerate parties to a transaction from exercising all their rights and obligations under the transaction documents. This document cannot be reproduced except in full, without prior written approval of the Company. Any unauthorized alteration, forgery or falsification of the content or appearance of this document is unlawful and offenders may be prosecuted to the fullest extent of the law.

No.134,WuKungRoad,NewTaipeiIndustrialPark,WukuDistrict,NewTaipeiCity,Taiwan24803/新北市五股區新北產業園區五工路 134 號

台灣檢驗科技股份有限公司

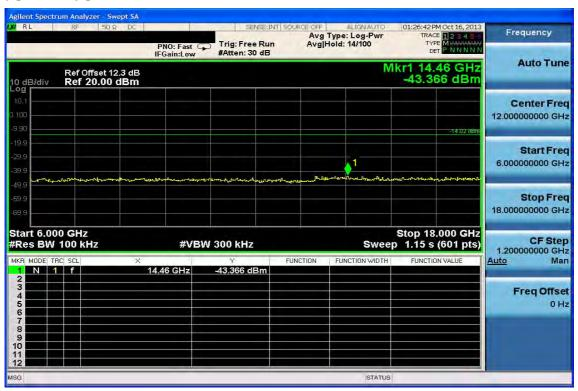
t (886-2) 2299-3279

f (886-2) 2298-0488

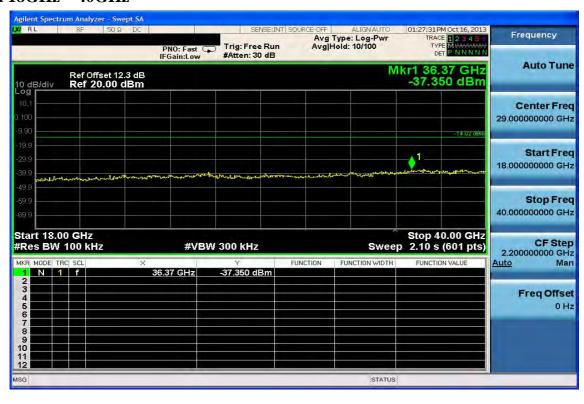
Report No.: E2/2013/A0006 **Issue Date: Nov. 18, 2013**

Page: 74 of 118

Ch Mid 6GHz - 18GHz



Ch Mid 18GHz - 40GHz



Unless otherwise stated the results shown in this test report refer only to the sample(s) tested and such sample(s) are retained for 90 days only.

除非另有說明,此報告結果僅對測試之樣品負責,同時此樣品僅保留90天。本報告未經本公司書面許可,不可部份複製。
This document is issued by the Company subject to its General Conditions of Service printed overleaf, available on request or accessible at www.sgs.com/terms_and_conditions.htm and, for electronic format documents, subject to Terms and Conditions for Electronic Documents at www.sgs.com/terms e-document.htm. Attention is drawn to the limitation of liability, indemnification and jurisdiction issues defined therein. Any holder of this document is advised that information contained hereon reflects the Company's findings at the time of its intervention only and within the limits of Client's instructions, if any. The Company's sole responsibility is to its Client and this document does not exonerate parties to a transaction from exercising all their rights and obligations under the transaction documents. This document cannot be reproduced except in full, without prior written approval of the Company. Any unauthorized alteration, forgery or falsification of the content or appearance of this document is unlawful and offenders may be prosecuted to the fullest extent of the law.

No.134,WuKungRoad,NewTaipeiIndustrialPark,WukuDistrict,NewTaipeiCity,Taiwan24803/新北市五股區新北產業園區五工路 134 號

台灣檢驗科技股份有限公司

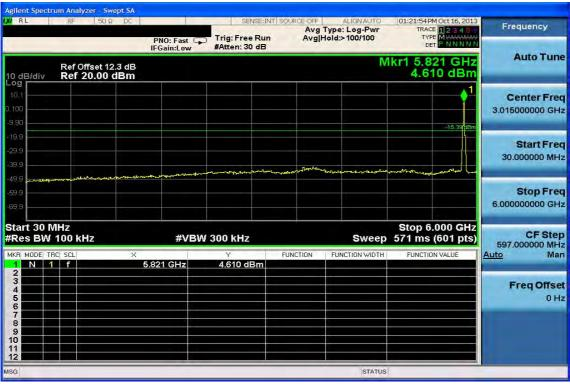
t (886-2) 2299-3279

f (886-2) 2298-0488

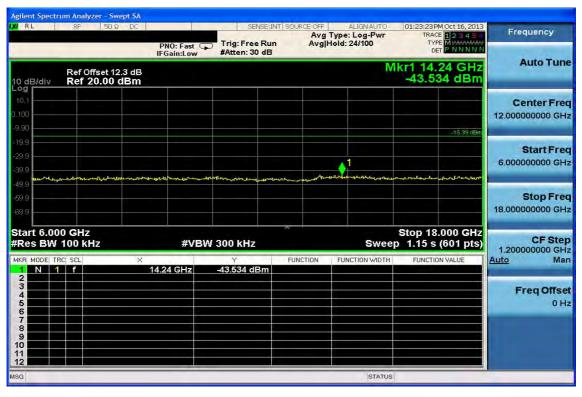
Report No.: E2/2013/A0006 **Issue Date: Nov. 18, 2013**

Page: 75 of 118

Ch High 30MHz - 6GHz



Ch High 6GHz - 18GHz



Unless otherwise stated the results shown in this test report refer only to the sample(s) tested and such sample(s) are retained for 90 days only.

Offices Other Wine States and the County of the Company subject to its General Conditions of Service printed overleaf, available on request or accessible at <u>www.sgs.com/terms_and_conditions.htm</u> and, for electronic format documents, subject to Terms and Conditions for Electronic Documents at www.sgs.com/terms e-document.htm. Attention is drawn to the limitation of liability, indemnification and jurisdiction issues defined therein. Any holder of this document is advised that information contained hereon reflects the Company's findings at the time of its intervention only and within the limits of Client's instructions, if any. The Company's sole responsibility is to its Client and this document does not exonerate parties to a transaction from exercising all their rights and obligations under the transaction documents. This document cannot be reproduced except in full, without prior written approval of the Company. Any unauthorized alteration, forgery or falsification of the content or appearance of this document is unlawful and offenders may be prosecuted to the fullest extent of the law.

No.134,WuKungRoad,NewTaipeiIndustrialPark,WukuDistrict,NewTaipeiCity,Taiwan24803/新北市五股區新北產業園區五工路 134 號

台灣檢驗科技股份有限公司

t (886-2) 2299-3279

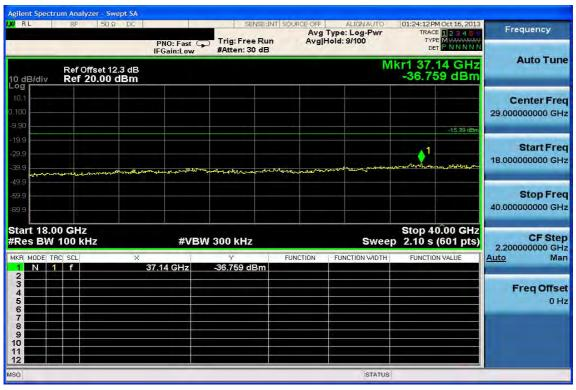
f (886-2) 2298-0488



Report No.: E2/2013/A0006 **Issue Date: Nov. 18, 2013**

Page: 76 of 118

Ch High 18GHz - 40GHz



Unless otherwise stated the results shown in this test report refer only to the sample(s) tested and such sample(s) are retained for 90 days only.
除非另有說明,此報告結果僅對測試之樣品負責,同時此樣品僅保留90天。本報告未經本公司書面許可,不可部份複製。
This document is issued by the Company subject to its General Conditions of Service printed overleaf, available on request or accessible at www.sgs.com/terms and conditions.htm and, for electronic format documents, subject to Terms and Conditions for Electronic Documents at www.sgs.com/terms e-document.htm. Attention is drawn to the limitation of liability, indemnification and jurisdiction issues defined therein. Any holder of this document is advised that information contained hereon reflects the Company's findings at the time of its intervention only and within the limits of the control of the contro Client's instructions, if any. The Company's sole responsibility is to its Client and this document does not exonerate parties to a transaction from exercising all their rights and obligations under the transaction documents. This document cannot be reproduced except in full, without prior written approval of the Company. Any unauthorized alteration, forgery or falsification of the content or appearance of this document is unlawful and offenders may be prosecuted to the fullest extent of the law.

No.134,WuKungRoad,NewTaipeilndustrialPark,WukuDistrict,NewTaipeiCity,Taiwan24803/新北市五股區新北產業園區五工路 134 號

台灣檢驗科技股份有限公司

t (886-2) 2299-3279

f (886-2) 2298-0488



Report No.: E2/2013/A0006 **Issue Date: Nov. 18, 2013**

Page: 77 of 118

Radiated Spurious Emission Measurement Result (802.11b)

Operation Band :802.11 b Test Date :2013-11-17

Fundamental Frequency :2412 MHz Temp./Humi. :24 deg_C / 61 RH

Operation Mode :TX LOW Engineer :Vito

EUT Pol. :E2 Plan Measurement Antenna Pol. :VERTICAL

Actual $FS(dB\mu V/m) = SPA$. Reading level $(dB\mu V) + Factor(dB)$

 $Factor(dB) = Antenna Factor(dB\mu V/m) + Cable Loss(dB) - Pre_Amplifier Gain(dB)$

"F": denotes Fundamental Frequency.; "H": denotes Harmonic Frequency.

"E": denotes Band Edge Frequency.; "S": denotes Spurious Frequency.

"---": denotes Noise Floor.

| Freq. | Detector | Note | Spectrum | Factor | Actual | Limit | Margin |
|----------|----------|---------|---------------|--------|--------|--------|--------|
| | Mode | | Reading Level | | FS | @3m | |
| MHz | PK/QP/AV | F/H/E/S | dΒμV | dB | dBμV/m | dBμV/m | dB |
| | | | | | | | |
| 47.46 | Peak | S | 52.14 | -25.34 | 26.80 | 40.00 | -13.20 |
| 93.05 | Peak | S | 56.59 | -24.20 | 32.39 | 43.50 | -11.11 |
| 97.90 | Peak | S | 59.34 | -23.50 | 35.85 | 43.50 | -7.65 |
| 100.81 | Peak | S | 56.54 | -23.05 | 33.49 | 43.50 | -10.01 |
| 130.88 | Peak | S | 41.89 | -21.55 | 20.35 | 43.50 | -23.15 |
| 298.69 | Peak | S | 38.11 | -19.09 | 19.02 | 46.00 | -26.98 |
| 2570.00 | Peak | S | 55.22 | -4.52 | 50.70 | 74.00 | -23.30 |
| 2570.00 | Average | S | 30.59 | -4.52 | 26.07 | 54.00 | -27.93 |
| 4824.00 | Peak | Н | 45.88 | 0.38 | 46.26 | 74.00 | -27.74 |
| 4824.00 | Average | Н | 41.57 | 0.38 | 41.95 | 54.00 | -12.05 |
| 7236.00 | Peak | Н | 44.86 | 4.72 | 49.58 | 74.00 | -24.42 |
| 7236.00 | Average | Н | 38.47 | 4.72 | 43.19 | 54.00 | -10.81 |
| 9648.00 | Peak | Н | - | | | | |
| 12060.00 | Peak | Н | - | | | | |
| 14472.00 | Peak | Н | - | | | | |
| 16884.00 | Peak | Н | - | | | | |
| 19296.00 | Peak | Н | - | | | | |
| 21708.00 | Peak | Н | - | | | | |
| 24120.00 | Peak | Н | - | | | | |

Unless otherwise stated the results shown in this test report refer only to the sample(s) tested and such sample(s) are retained for 90 days only. 除非另有說明,此報告結果僅對測試之樣品負責,同時此樣品僅保留90天。本報告未經本公司書面許可,不可部份複製。
This document is issued by the Company subject to its General Conditions of Service printed overleaf, available on request or accessible at www.sgs.com/terms and conditions.htm and, for elec-

tronic format documents, subject to Terms and Conditions for Electronic Documents at www.sgs.com/terms e-document.htm. Attention is drawn to the limitation of liability, indemnification and jurisdiction issues defined therein. Any holder of this document is advised that information contained hereon reflects the Company's findings at the time of its intervention only and within the limits of Client's instructions, if any. The Company's sole responsibility is to its Client and this document does not exonerate parties to a transaction from exercising all their rights and obligations under the transaction documents. This document cannot be reproduced except in full, without prior written approval of the Company. Any unauthorized alteration, forgery or falsification of the content or appearance of this document is unlawful and offenders may be prosecuted to the fullest extent of the law.

SGS Taiwan Ltd. No.134,WuKungRoad,NewTaipeiIndustrialPark,WukuDistrict,NewTaipeiCity,Taiwan24803/新北市五股區新北產業園區五工路 134 號

f (886-2) 2298-0488



Report No.: E2/2013/A0006 **Issue Date: Nov. 18, 2013**

Page: 78 of 118

Operation Band :802.11 b Test Date :2013-11-17

Fundamental Frequency :2412 MHz Temp./Humi. :24 deg_C / 61 RH

Operation Mode :TX LOW Engineer :Vito EUT Pol. :E2 Plan Measurement Antenna Pol. :HORIZONTAL

Actual $FS(dB\mu V/m) = SPA$. Reading level $(dB\mu V) + Factor(dB)$

 $Factor(dB) = Antenna Factor(dB\mu V/m) + Cable Loss(dB) - Pre_Amplifier Gain(dB)$

"F": denotes Fundamental Frequency.; "H": denotes Harmonic Frequency.

"E": denotes Band Edge Frequency.; "S": denotes Spurious Frequency.

"---": denotes Noise Floor.

| Freq. | Detector | Note | Spectrum | Factor | Actual | Limit | Margin |
|----------|----------|---------|---------------|--------|--------|--------|--------|
| | Mode | | Reading Level | | FS | @3m | |
| MHz | PK/QP/AV | F/H/E/S | dΒμV | dB | dBμV/m | dBμV/m | dB |
| | | | | | | | |
| 93.05 | Peak | S | 52.93 | -24.20 | 28.73 | 43.50 | -14.77 |
| 97.90 | Peak | S | 57.57 | -23.50 | 34.08 | 43.50 | -9.42 |
| 100.81 | Peak | S | 51.26 | -23.05 | 28.21 | 43.50 | -15.29 |
| 153.19 | Peak | S | 44.63 | -23.00 | 21.63 | 43.50 | -21.87 |
| 237.58 | Peak | S | 46.88 | -21.88 | 24.99 | 46.00 | -21.01 |
| 960.23 | Peak | S | 46.73 | -8.94 | 37.79 | 54.00 | -16.21 |
| 2386.00 | Peak | S | 60.85 | -5.07 | 55.77 | 74.00 | -18.23 |
| 2386.00 | Average | S | 52.33 | -5.07 | 47.26 | 54.00 | -6.74 |
| 2570.00 | Peak | S | 51.27 | -4.52 | 46.75 | 74.00 | -27.25 |
| 2570.00 | Average | S | 31.32 | -4.52 | 26.80 | 54.00 | -27.20 |
| 4824.00 | Peak | Н | 44.00 | 0.38 | 44.39 | 74.00 | -29.61 |
| 4824.00 | Average | Н | 38.49 | 0.38 | 38.87 | 54.00 | -15.13 |
| 7236.00 | Peak | Н | - | | | | |
| 9648.00 | Peak | Н | - | | | | |
| 12060.00 | Peak | Н | - | | | | |
| 14472.00 | Peak | Н | - | | | | |
| 16884.00 | Peak | Н | - | | | | |
| 19296.00 | Peak | Н | - | | | | |
| 21708.00 | Peak | Н | - | | | | |
| 24120.00 | Peak | Н | - | | | | |

Unless otherwise stated the results shown in this test report refer only to the sample(s) tested and such sample(s) are retained for 90 days only. 除非另有說明,此報告結果僅對測試之樣品負責,同時此樣品僅保留90天。本報告未經本公司書面許可,不可部份複製。
This document is issued by the Company subject to its General Conditions of Service printed overleaf, available on request or accessible at www.sgs.com/terms and conditions.htm and, for electronic format documents, subject to Terms and Conditions for Electronic Documents at www.sgs.com/terms e-document.htm. Attention is drawn to the limitation of liability, indemnification and jurisdiction issues defined therein. Any holder of this document is advised that information contained hereon reflects the Company's findings at the time of its intervention only and within the limits of Client's instructions, if any. The Company's sole responsibility is to its Client and this document does not exonerate parties to a transaction from exercising all their rights and obligations under the transaction documents. This document cannot be reproduced except in full, without prior written approval of the Company. Any unauthorized alteration, forgery or falsification of the content or appearance of this document is unlawful and offenders may be prosecuted to the fullest extent of the law.



Report No.: E2/2013/A0006 **Issue Date: Nov. 18, 2013**

Page: 79 of 118

Operation Band :802.11 b Test Date :2013-11-17

Fundamental Frequency :2437 MHz Temp./Humi. :24 deg_C / 61 RH

Operation Mode :TX MID Engineer :Vito EUT Pol. :E2 Plan Measurement Antenna Pol. :VERTICAL

Actual $FS(dB\mu V/m) = SPA$. Reading level $(dB\mu V) + Factor(dB)$

 $Factor(dB) = Antenna Factor(dB\mu V/m) + Cable Loss(dB) - Pre_Amplifier Gain(dB)$

"F": denotes Fundamental Frequency.; "H": denotes Harmonic Frequency.

"E": denotes Band Edge Frequency.; "S": denotes Spurious Frequency.

"---": denotes Noise Floor.

| Freq. | Detector | Note | Spectrum | Factor | Actual | Limit | Margin |
|----------|----------|---------|---------------|--------|--------|--------|--------|
| | Mode | | Reading Level | | FS | @3m | |
| MHz | PK/QP/AV | F/H/E/S | dΒμV | dB | dBμV/m | dBμV/m | dB |
| | | | | | | | |
| 37.76 | Peak | S | 44.97 | -19.82 | 25.15 | 40.00 | -14.85 |
| 47.46 | Peak | S | 50.40 | -25.34 | 25.06 | 40.00 | -14.94 |
| 93.05 | Peak | S | 56.06 | -24.20 | 31.85 | 43.50 | -11.65 |
| 97.90 | Peak | S | 58.10 | -23.50 | 34.61 | 43.50 | -8.89 |
| 101.78 | Peak | S | 55.60 | -22.93 | 32.67 | 43.50 | -10.83 |
| 298.69 | Peak | S | 38.51 | -19.09 | 19.42 | 46.00 | -26.58 |
| 2522.00 | Peak | S | 47.53 | -4.65 | 42.88 | 74.00 | -31.12 |
| 2522.00 | Average | S | 31.56 | -4.65 | 26.91 | 54.00 | -27.09 |
| 4874.00 | Peak | Н | 46.16 | 0.41 | 46.57 | 74.00 | -27.43 |
| 4874.00 | Average | Н | 41.81 | 0.41 | 42.22 | 54.00 | -11.78 |
| 7311.00 | Peak | Н | 45.66 | 4.83 | 50.48 | 74.00 | -23.52 |
| 7311.00 | Average | Н | 39.14 | 4.83 | 43.97 | 54.00 | -10.04 |
| 9748.00 | Peak | Н | - | | | | |
| 12185.00 | Peak | Н | - | | | | |
| 14622.00 | Peak | Н | - | | | | |
| 17059.00 | Peak | Н | - | | | | |
| 19496.00 | Peak | Н | - | | | | |
| 21933.00 | Peak | Н | - | | | | |
| 24370.00 | Peak | H | - | | | | |

Unless otherwise stated the results shown in this test report refer only to the sample(s) tested and such sample(s) are retained for 90 days only. 除非另有說明,此報告結果僅對測試之樣品負責,同時此樣品僅保留90天。本報告未經本公司書面許可,不可部份複製。
This document is issued by the Company subject to its General Conditions of Service printed overleaf, available on request or accessible at www.sgs.com/terms and conditions.htm and, for electronic format documents, subject to Terms and Conditions for Electronic Documents at www.sgs.com/terms e-document.htm. Attention is drawn to the limitation of liability, indemnification and jurisdiction issues defined therein. Any holder of this document is advised that information contained hereon reflects the Company's findings at the time of its intervention only and within the limits of Client's instructions, if any. The Company's sole responsibility is to its Client and this document does not exonerate parties to a transaction from exercising all their rights and obligations under the transaction documents. This document cannot be reproduced except in full, without prior written approval of the Company. Any unauthorized alteration, forgery or falsification of the content or appearance of this document is unlawful and offenders may be prosecuted to the fullest extent of the law.

SGS Taiwan Ltd. No.134,WuKungRoad,NewTaipeilndustrialPark,WukuDistrict,NewTaipeiCity,Taiwan24803/新北市五股區新北產業園區五工路 134 號 www.tw.sqs.com

台灣檢驗科技股份有限公司 | t (886-2) 2299-3279



Report No.: E2/2013/A0006 **Issue Date: Nov. 18, 2013**

Page: 80 of 118

Operation Band :802.11 b Test Date :2013-11-17

Fundamental Frequency :2437 MHz Temp./Humi. :24 deg_C / 61 RH

Operation Mode :TX MID Engineer :Vito

EUT Pol. :E2 Plan Measurement Antenna Pol. :HORIZONTAL

Actual $FS(dB\mu V/m) = SPA$. Reading level $(dB\mu V) + Factor(dB)$

 $Factor(dB) = Antenna Factor(dB\mu V/m) + Cable Loss(dB) - Pre_Amplifier Gain(dB)$

"F": denotes Fundamental Frequency.; "H": denotes Harmonic Frequency.

"E": denotes Band Edge Frequency.; "S": denotes Spurious Frequency.

"---": denotes Noise Floor.

| Freq. | Detector | Note | Spectrum | Factor | Actual | Limit | Margin |
|----------|----------|---------|---------------|--------|--------|--------|--------|
| | Mode | | Reading Level | | FS | @3m | |
| MHz | PK/QP/AV | F/H/E/S | dΒμV | dB | dBμV/m | dBμV/m | dB |
| | | | | | | | |
| 93.05 | Peak | S | 51.79 | -24.20 | 27.59 | 43.50 | -15.91 |
| 97.90 | Peak | S | 57.10 | -23.50 | 33.60 | 43.50 | -9.90 |
| 100.81 | Peak | S | 53.17 | -23.05 | 30.12 | 43.50 | -13.38 |
| 153.19 | Peak | S | 41.17 | -23.00 | 18.16 | 43.50 | -25.34 |
| 236.61 | Peak | S | 45.35 | -21.97 | 23.38 | 46.00 | -22.62 |
| 960.23 | Peak | S | 41.16 | -8.94 | 32.23 | 54.00 | -21.77 |
| 2594.00 | Peak | S | 45.05 | -4.46 | 40.59 | 74.00 | -33.41 |
| 2594.00 | Average | S | 30.35 | -4.46 | 25.89 | 54.00 | -28.11 |
| 4874.00 | Peak | Н | 44.01 | 0.41 | 44.42 | 74.00 | -29.58 |
| 4874.00 | Average | Н | 38.85 | 0.41 | 39.26 | 54.00 | -14.74 |
| 7311.00 | Peak | Н | 42.66 | 4.83 | 47.48 | 74.00 | -26.52 |
| 7311.00 | Average | Н | 34.74 | 4.83 | 39.57 | 54.00 | -14.44 |
| 9748.00 | Peak | Н | - | | | | |
| 12185.00 | Peak | Н | - | | | | |
| 14622.00 | Peak | Н | - | | | | |
| 17059.00 | Peak | Н | - | | | | |
| 19496.00 | Peak | Н | - | | | | |
| 21933.00 | Peak | Н | - | | | | |
| 24370.00 | Peak | Н | - | | | | |

Unless otherwise stated the results shown in this test report refer only to the sample(s) tested and such sample(s) are retained for 90 days only. 除非另有說明,此報告結果僅對測試之樣品負責,同時此樣品僅保留90天。本報告未經本公司書面許可,不可部份複製。
This document is issued by the Company subject to its General Conditions of Service printed overleaf, available on request or accessible at www.sgs.com/terms and conditions.htm and, for electronic format documents, subject to Terms and Conditions for Electronic Documents at www.sgs.com/terms e-document.htm. Attention is drawn to the limitation of liability, indemnification and jurisdiction issues defined therein. Any holder of this document is advised that information contained hereon reflects the Company's findings at the time of its intervention only and within the limits of Client's instructions, if any. The Company's sole responsibility is to its Client and this document does not exonerate parties to a transaction from exercising all their rights and obligations under the transaction documents. This document cannot be reproduced except in full, without prior written approval of the Company. Any unauthorized alteration, forgery or falsification of the content or appearance of this document is unlawful and offenders may be prosecuted to the fullest extent of the law.



Report No.: E2/2013/A0006 **Issue Date: Nov. 18, 2013**

Page: 81 of 118

Operation Band :802.11 b Test Date :2013-11-17

Fundamental Frequency :2462 MHz Temp./Humi. :24 deg_C / 61 RH

Operation Mode :TX HIGH Engineer :Vito EUT Pol. :E2 Plan Measurement Antenna Pol. :VERTICAL

Actual $FS(dB\mu V/m) = SPA$. Reading level $(dB\mu V) + Factor(dB)$

 $Factor(dB) = Antenna Factor(dB\mu V/m) + Cable Loss(dB) - Pre_Amplifier Gain(dB)$

"F": denotes Fundamental Frequency.; "H": denotes Harmonic Frequency.

"E": denotes Band Edge Frequency.; "S": denotes Spurious Frequency.

"---": denotes Noise Floor.

| Freq. | Detector | Note | Spectrum | Factor | Actual | Limit | Margin |
|----------|----------|---------|---------------|--------|--------|--------|--------|
| | Mode | | Reading Level | | FS | @3m | |
| MHz | PK/QP/AV | F/H/E/S | dΒμV | dB | dBμV/m | dBμV/m | dB |
| | | | | | | | |
| 37.76 | Peak | S | 43.70 | -19.82 | 23.88 | 40.00 | -16.12 |
| 93.05 | Peak | S | 54.34 | -24.20 | 30.14 | 43.50 | -13.36 |
| 97.90 | Peak | S | 57.63 | -23.50 | 34.13 | 43.50 | -9.37 |
| 101.78 | Peak | S | 53.36 | -22.93 | 30.43 | 43.50 | -13.07 |
| 186.17 | Peak | S | 40.99 | -24.34 | 16.65 | 43.50 | -26.85 |
| 298.69 | Peak | S | 35.60 | -19.09 | 16.51 | 46.00 | -29.49 |
| 2546.00 | Peak | S | 47.24 | -4.59 | 42.65 | 74.00 | -31.35 |
| 2546.00 | Average | S | 30.70 | -4.59 | 26.11 | 54.00 | -27.89 |
| 4924.00 | Peak | Н | 47.98 | 0.50 | 48.48 | 74.00 | -25.52 |
| 4924.00 | Average | Н | 43.60 | 0.50 | 44.10 | 54.00 | -9.90 |
| 7386.00 | Peak | Н | 48.25 | 5.03 | 53.27 | 74.00 | -20.73 |
| 7386.00 | Average | Н | 40.22 | 5.03 | 45.25 | 54.00 | -8.75 |
| 9848.00 | Peak | Н | - | | | | |
| 12310.00 | Peak | Н | - | | | | |
| 14772.00 | Peak | Н | - | | | | |
| 17234.00 | Peak | Н | - | | | | |
| 19696.00 | Peak | Н | - | | | | |
| 22158.00 | Peak | Н | - | | | | |
| 24620.00 | Peak | Н | - | | | | |

Unless otherwise stated the results shown in this test report refer only to the sample(s) tested and such sample(s) are retained for 90 days only. 除非另有說明,此報告結果僅對測試之樣品負責,同時此樣品僅保留90天。本報告未經本公司書面許可,不可部份複製。
This document is issued by the Company subject to its General Conditions of Service printed overleaf, available on request or accessible at www.sgs.com/terms and conditions.htm and, for electronic format documents, subject to Terms and Conditions for Electronic Documents at www.sgs.com/terms e-document.htm. Attention is drawn to the limitation of liability, indemnification and jurisdiction issues defined therein. Any holder of this document is advised that information contained hereon reflects the Company's findings at the time of its intervention only and within the limits of Client's instructions, if any. The Company's sole responsibility is to its Client and this document does not exonerate parties to a transaction from exercising all their rights and obligations under the transaction documents. This document cannot be reproduced except in full, without prior written approval of the Company. Any unauthorized alteration, forgery or falsification of the content or appearance of this document is unlawful and offenders may be prosecuted to the fullest extent of the law.

SGS Taiwan Ltd. No.134,WuKungRoad,NewTaipeilndustrialPark,WukuDistrict,NewTaipeiCity,Taiwan24803/新北市五股區新北產業園區五工路 134 號 t (886-2) 2299-3279

台灣檢驗科技股份有限公司



Report No.: E2/2013/A0006 **Issue Date: Nov. 18, 2013**

Page: 82 of 118

Operation Band :802.11 b Test Date :2013-11-17

Fundamental Frequency :2462 MHz Temp./Humi. :24 deg_C / 61 RH

Operation Mode Engineer :TX HIGH :Vito

EUT Pol. :E2 Plan Measurement Antenna Pol. :HORIZONTAL

Actual $FS(dB\mu V/m) = SPA$. Reading level $(dB\mu V) + Factor(dB)$

 $Factor(dB) = Antenna Factor(dB\mu V/m) + Cable Loss(dB) - Pre_Amplifier Gain(dB)$

"F": denotes Fundamental Frequency.; "H": denotes Harmonic Frequency.

"E": denotes Band Edge Frequency.; "S": denotes Spurious Frequency.

"---": denotes Noise Floor.

| Freq. | Detector | Note | Spectrum | Factor | Actual | Limit | Margin |
|----------|----------|---------|---------------|--------|--------|--------|--------|
| | Mode | | Reading Level | | FS | @3m | |
| MHz | PK/QP/AV | F/H/E/S | dΒμV | dB | dBμV/m | dBμV/m | dB |
| | | | | | | | |
| 93.05 | Peak | S | 51.71 | -24.20 | 27.50 | 43.50 | -16.00 |
| 97.90 | Peak | S | 57.64 | -23.50 | 34.15 | 43.50 | -9.35 |
| 100.81 | Peak | S | 52.54 | -23.05 | 29.48 | 43.50 | -14.02 |
| 123.12 | Peak | S | 38.60 | -21.63 | 16.97 | 43.50 | -26.53 |
| 234.67 | Peak | S | 44.79 | -22.20 | 22.59 | 46.00 | -23.41 |
| 960.23 | Peak | S | 44.52 | -8.94 | 35.59 | 54.00 | -18.41 |
| 2304.00 | Peak | S | 50.32 | -5.39 | 44.93 | 74.00 | -29.07 |
| 2304.00 | Average | S | 28.42 | -5.39 | 23.03 | 54.00 | -30.97 |
| 2488.00 | Peak | S | 52.74 | -4.75 | 47.99 | 74.00 | -26.01 |
| 2488.00 | Average | S | 43.08 | -4.75 | 38.33 | 54.00 | -15.67 |
| 4924.00 | Peak | Н | 45.34 | 0.50 | 45.84 | 74.00 | -28.16 |
| 4924.00 | Average | Н | 39.18 | 0.50 | 39.68 | 54.00 | -14.32 |
| 7386.00 | Peak | Н | 44.12 | 5.03 | 49.15 | 74.00 | -24.85 |
| 7386.00 | Average | Н | 37.20 | 5.03 | 42.23 | 54.00 | -11.78 |
| 9848.00 | Peak | Н | - | | | | |
| 12310.00 | Peak | Н | - | | | | |
| 14772.00 | Peak | Н | - | | | | |
| 17234.00 | Peak | Н | - | | | | |
| 19696.00 | Peak | Н | - | | | | |
| 22158.00 | Peak | Н | - | | | | |
| 24620.00 | Peak | Н | - | | | | |

Unless otherwise stated the results shown in this test report refer only to the sample(s) tested and such sample(s) are retained for 90 days only. 除非另有說明,此報告結果僅對測試之樣品負責,同時此樣品僅保留90天。本報告未經本公司書面許可,不可部份複製。
This document is issued by the Company subject to its General Conditions of Service printed overleaf, available on request or accessible at www.sgs.com/terms and conditions.htm and, for electronic format documents, subject to Terms and Conditions for Electronic Documents at www.sgs.com/terms e-document.htm. Attention is drawn to the limitation of liability, indemnification and jurisdiction issues defined therein. Any holder of this document is advised that information contained hereon reflects the Company's findings at the time of its intervention only and within the limits of Client's instructions, if any. The Company's sole responsibility is to its Client and this document does not exonerate parties to a transaction from exercising all their rights and obligations under the transaction documents. This document cannot be reproduced except in full, without prior written approval of the Company. Any unauthorized alteration, forgery or falsification of the content or appearance of this document is unlawful and offenders may be prosecuted to the fullest extent of the law.



Report No.: E2/2013/A0006 **Issue Date: Nov. 18, 2013**

Page: 83 of 118

Radiated Spurious Emission Measurement Result (802.11g)

Operation Band :802.11 g Test Date :2013-11-17

Fundamental Frequency :2412 MHz Temp./Humi. :24 deg_C / 61 RH

Operation Mode :TX LOW Engineer :Vito EUT Pol. :E2 Plan Measurement Antenna Pol. :VERTICAL

Actual FS($dB\mu V/m$) = SPA. Reading level($dB\mu V$) + Factor(dB)

 $Factor(dB) = Antenna \; Factor(dB\mu V/m) + Cable \; Loss(dB) - Pre_Amplifier \; Gain(dB)$

"F": denotes Fundamental Frequency.; "H": denotes Harmonic Frequency.

"E": denotes Band Edge Frequency.; "S": denotes Spurious Frequency.

"---": denotes Noise Floor.

| Freq. | Detector | Note | Spectrum | Factor | Actual | Limit | Margin |
|----------|----------|---------|---------------|--------|--------|--------|--------|
| | Mode | | Reading Level | | FS | @3m | |
| MHz | PK/QP/AV | F/H/E/S | dΒμV | dB | dBμV/m | dBμV/m | dB |
| | | | | | | | |
| 37.74 | Peak | S | 44.63 | -19.81 | 24.83 | 40.00 | -15.17 |
| 47.46 | Peak | S | 50.27 | -25.34 | 24.93 | 40.00 | -15.07 |
| 93.05 | Peak | S | 55.12 | -24.20 | 30.91 | 43.50 | -12.59 |
| 97.90 | Peak | S | 58.17 | -23.50 | 34.67 | 43.50 | -8.83 |
| 101.78 | Peak | S | 53.16 | -22.93 | 30.23 | 43.50 | -13.27 |
| 191.99 | Peak | S | 40.95 | -24.06 | 16.89 | 43.50 | -26.61 |
| 2386.00 | Peak | S | 50.02 | -5.07 | 44.95 | 74.00 | -29.05 |
| 2386.00 | Average | S | 28.24 | -5.07 | 23.17 | 54.00 | -30.83 |
| 2578.00 | Peak | S | 49.66 | -4.50 | 45.16 | 74.00 | -28.84 |
| 2578.00 | Average | S | 27.85 | -4.50 | 23.35 | 54.00 | -30.65 |
| 4824.00 | Peak | Н | 44.76 | 0.39 | 45.15 | 74.00 | -28.85 |
| 4824.00 | Average | Н | 29.49 | 0.39 | 29.88 | 54.00 | -24.13 |
| 7236.00 | Peak | Н | - | | | | |
| 9648.00 | Peak | Н | - | | | | |
| 12060.00 | Peak | Н | - | | | | |
| 14472.00 | Peak | Н | - | | | | |
| 16884.00 | Peak | Н | - | | | | |
| 19296.00 | Peak | Н | - | | | | |
| 21708.00 | Peak | Н | - | | | | |
| 24120.00 | Peak | H | - | | | | |

Unless otherwise stated the results shown in this test report refer only to the sample(s) tested and such sample(s) are retained for 90 days only. 除非另有說明,此報告結果僅對測試之樣品負責,同時此樣品僅保留90天。本報告未經本公司書面許可,不可部份複製。
This document is issued by the Company subject to its General Conditions of Service printed overleaf, available on request or accessible at www.sgs.com/terms and conditions.htm and, for electronic format documents, subject to Terms and Conditions for Electronic Documents at www.sgs.com/terms e-document.htm. Attention is drawn to the limitation of liability, indemnification and jurisdiction issues defined therein. Any holder of this document is advised that information contained hereon reflects the Company's findings at the time of its intervention only and within the limits of Client's instructions, if any. The Company's sole responsibility is to its Client and this document does not exonerate parties to a transaction from exercising all their rights and obligations under the transaction documents. This document cannot be reproduced except in full, without prior written approval of the Company. Any unauthorized alteration, forgery or falsification of the content or appearance of this document is unlawful and offenders may be prosecuted to the fullest extent of the law.

No.134,WuKungRoad,NewTaipeiIndustrialPark,WukuDistrict,NewTaipeiCity,Taiwan24803/新北市五股區新北產業園區五工路 134 號 SGS Taiwan Ltd.

台灣檢驗科技股份有限公司



Report No.: E2/2013/A0006 **Issue Date: Nov. 18, 2013**

Page: 84 of 118

Operation Band :802.11 g Test Date :2013-11-17

Fundamental Frequency :2412 MHz Temp./Humi. :24 deg_C / 61 RH

Operation Mode :TX LOW Engineer :Vito

EUT Pol. :E2 Plan Measurement Antenna Pol. :HORIZONTAL

Actual $FS(dB\mu V/m) = SPA$. Reading level $(dB\mu V) + Factor(dB)$

 $Factor(dB) = Antenna Factor(dB\mu V/m) + Cable Loss(dB) - Pre_Amplifier Gain(dB)$

"F": denotes Fundamental Frequency.; "H": denotes Harmonic Frequency.

"E": denotes Band Edge Frequency.; "S": denotes Spurious Frequency.

"---": denotes Noise Floor.

| Freq. | Detector | Note | Spectrum | Factor | Actual | Limit | Margin |
|----------|----------|---------|---------------|--------|--------|--------|--------|
| | Mode | | Reading Level | | FS | @3m | |
| MHz | PK/QP/AV | F/H/E/S | dΒμV | dB | dBμV/m | dBμV/m | dB |
| | | | | | | | |
| 93.05 | Peak | S | 51.57 | -24.20 | 27.36 | 43.50 | -16.14 |
| 97.90 | Peak | S | 57.26 | -23.50 | 33.76 | 43.50 | -9.74 |
| 100.81 | Peak | S | 51.20 | -23.05 | 28.15 | 43.50 | -15.35 |
| 129.91 | Peak | S | 38.76 | -21.52 | 17.24 | 43.50 | -26.26 |
| 236.61 | Peak | S | 44.99 | -21.97 | 23.02 | 46.00 | -22.98 |
| 960.23 | Peak | S | 42.53 | -8.94 | 33.59 | 54.00 | -20.41 |
| 2390.00 | Peak | S | 62.33 | -5.06 | 57.27 | 74.00 | -16.73 |
| 2390.00 | Average | S | 36.51 | -5.06 | 31.45 | 54.00 | -22.55 |
| 4824.00 | Peak | Н | 42.10 | 0.38 | 42.48 | 74.00 | -31.52 |
| 4824.00 | Average | Н | 29.43 | 0.38 | 29.81 | 54.00 | -24.19 |
| 7236.00 | Peak | Н | - | | | | |
| 9648.00 | Peak | Н | - | | | | |
| 12060.00 | Peak | Н | - | | | | |
| 14472.00 | Peak | Н | - | | | | |
| 16884.00 | Peak | Н | - | | | | |
| 19296.00 | Peak | Н | - | | | | |
| 21708.00 | Peak | Н | - | | | | |
| 24120.00 | Peak | Н | - | | | | |

Unless otherwise stated the results shown in this test report refer only to the sample(s) tested and such sample(s) are retained for 90 days only. 除非另有說明,此報告結果僅對測試之樣品負責,同時此樣品僅保留90天。本報告未經本公司書面許可,不可部份複製。
This document is issued by the Company subject to its General Conditions of Service printed overleaf, available on request or accessible at www.sgs.com/terms and conditions.htm and, for elec-

tronic format documents, subject to Terms and Conditions for Electronic Documents at www.sgs.com/terms e-document.htm. Attention is drawn to the limitation of liability, indemnification and jurisdiction issues defined therein. Any holder of this document is advised that information contained hereon reflects the Company's findings at the time of its intervention only and within the limits of Client's instructions, if any. The Company's sole responsibility is to its Client and this document does not exonerate parties to a transaction from exercising all their rights and obligations under the transaction documents. This document cannot be reproduced except in full, without prior written approval of the Company. Any unauthorized alteration, forgery or falsification of the content or appearance of this document is unlawful and offenders may be prosecuted to the fullest extent of the law.



Report No.: E2/2013/A0006 **Issue Date: Nov. 18, 2013**

Page: 85 of 118

Operation Band :802.11 g Test Date :2013-11-17

Fundamental Frequency :2437 MHz Temp./Humi. :24 deg_C / 61 RH

Operation Mode Engineer :TX MID :Vito EUT Pol. :E2 Plan Measurement Antenna Pol. :VERTICAL

Actual $FS(dB\mu V/m) = SPA$. Reading level $(dB\mu V) + Factor(dB)$

 $Factor(dB) = Antenna Factor(dB\mu V/m) + Cable Loss(dB) - Pre_Amplifier Gain(dB)$

"F": denotes Fundamental Frequency.; "H": denotes Harmonic Frequency.

"E": denotes Band Edge Frequency.; "S": denotes Spurious Frequency.

"---": denotes Noise Floor.

| Freq. | Detector | Note | Spectrum | Factor | Actual | Limit | Margin |
|----------|----------|---------|---------------|--------|--------|--------|--------|
| | Mode | | Reading Level | | FS | @3m | |
| MHz | PK/QP/AV | F/H/E/S | dΒμV | dB | dBμV/m | dBμV/m | dB |
| | | | | | | | |
| 36.79 | Peak | S | 43.66 | -19.45 | 24.21 | 40.00 | -15.79 |
| 93.05 | Peak | S | 54.51 | -24.20 | 30.31 | 43.50 | -13.19 |
| 97.90 | Peak | S | 59.33 | -23.50 | 35.83 | 43.50 | -7.67 |
| 100.81 | Peak | S | 55.38 | -23.05 | 32.33 | 43.50 | -11.17 |
| 187.14 | Peak | S | 41.30 | -24.31 | 16.99 | 43.50 | -26.51 |
| 298.69 | Peak | S | 35.88 | -19.09 | 16.78 | 46.00 | -29.22 |
| 2514.00 | Peak | S | 47.21 | -4.67 | 42.54 | 74.00 | -31.46 |
| 2514.00 | Average | S | 28.76 | -4.67 | 24.09 | 54.00 | -29.91 |
| 4874.00 | Peak | Н | 42.26 | 0.41 | 42.67 | 74.00 | -31.33 |
| 4874.00 | Average | Н | 29.69 | 0.41 | 30.10 | 54.00 | -23.90 |
| 7311.00 | Peak | Н | - | | | | |
| 9748.00 | Peak | Н | - | | | | |
| 12185.00 | Peak | Н | - | | | | |
| 14622.00 | Peak | Н | - | | | | |
| 17059.00 | Peak | Н | - | | | | |
| 19496.00 | Peak | Н | - | | | | |
| 21933.00 | Peak | Н | - | | | | |
| 24370.00 | Peak | Н | - | | | | |

Unless otherwise stated the results shown in this test report refer only to the sample(s) tested and such sample(s) are retained for 90 days only. 除非另有說明,此報告結果僅對測試之樣品負責,同時此樣品僅保留90天。本報告未經本公司書面許可,不可部份複製。
This document is issued by the Company subject to its General Conditions of Service printed overleaf, available on request or accessible at www.sgs.com/terms and conditions.htm and, for electronic format documents, subject to Terms and Conditions for Electronic Documents at www.sgs.com/terms e-document.htm. Attention is drawn to the limitation of liability, indemnification and jurisdiction issues defined therein. Any holder of this document is advised that information contained hereon reflects the Company's findings at the time of its intervention only and within the limits of Client's instructions, if any. The Company's sole responsibility is to its Client and this document does not exonerate parties to a transaction from exercising all their rights and obligations under the transaction documents. This document cannot be reproduced except in full, without prior written approval of the Company. Any unauthorized alteration, forgery or falsification of the content or appearance of this document is unlawful and offenders may be prosecuted to the fullest extent of the law.



Report No.: E2/2013/A0006 **Issue Date: Nov. 18, 2013**

Page: 86 of 118

Operation Band :802.11 g Test Date :2013-11-17

Fundamental Frequency :2437 MHz Temp./Humi. :24 deg_C / 61 RH

Operation Mode Engineer :TX MID :Vito EUT Pol. :E2 Plan Measurement Antenna Pol. :HORIZONTAL

Actual $FS(dB\mu V/m) = SPA$. Reading level $(dB\mu V) + Factor(dB)$

 $Factor(dB) = Antenna Factor(dB\mu V/m) + Cable Loss(dB) - Pre_Amplifier Gain(dB)$

"F": denotes Fundamental Frequency.; "H": denotes Harmonic Frequency.

"E": denotes Band Edge Frequency.; "S": denotes Spurious Frequency.

"---": denotes Noise Floor.

| Freq. | Detector | Note | Spectrum | Factor | Actual | Limit | Margin |
|----------|----------|---------|---------------|--------|--------|--------|--------|
| | Mode | | Reading Level | | FS | @3m | |
| MHz | PK/QP/AV | F/H/E/S | dΒμV | dB | dBμV/m | dBμV/m | dB |
| | | | | | | | |
| 93.05 | Peak | S | 52.05 | -24.20 | 27.85 | 43.50 | -15.65 |
| 97.90 | Peak | S | 57.35 | -23.50 | 33.85 | 43.50 | -9.65 |
| 101.78 | Peak | S | 52.38 | -22.93 | 29.45 | 43.50 | -14.05 |
| 153.19 | Peak | S | 41.82 | -23.00 | 18.82 | 43.50 | -24.68 |
| 235.64 | Peak | S | 45.46 | -22.08 | 23.38 | 46.00 | -22.62 |
| 960.23 | Peak | S | 46.57 | -8.94 | 37.63 | 54.00 | -16.37 |
| 4874.00 | Peak | Н | 43.47 | 0.41 | 43.87 | 74.00 | -30.13 |
| 4874.00 | Average | Н | 29.35 | 0.41 | 29.76 | 54.00 | -24.24 |
| 7311.00 | Peak | Н | - | | | | |
| 9748.00 | Peak | Н | - | | | | |
| 12185.00 | Peak | Н | - | | | | |
| 14622.00 | Peak | Н | - | | | | |
| 17059.00 | Peak | Н | - | | | | |
| 19496.00 | Peak | Н | - | | | | |
| 21933.00 | Peak | Н | - | | | | |
| 24370.00 | Peak | Н | _ | | | | |

Unless otherwise stated the results shown in this test report refer only to the sample(s) tested and such sample(s) are retained for 90 days only. 除非另有說明,此報告結果僅對測試之樣品負責,同時此樣品僅保留90天。本報告未經本公司書面許可,不可部份複製。
This document is issued by the Company subject to its General Conditions of Service printed overleaf, available on request or accessible at www.sgs.com/terms and conditions.htm and, for electronic format documents, subject to Terms and Conditions for Electronic Documents at www.sgs.com/terms e-document.htm. Attention is drawn to the limitation of liability, indemnification and jurisdiction issues defined therein. Any holder of this document is advised that information contained hereon reflects the Company's findings at the time of its intervention only and within the limits of Client's instructions, if any. The Company's sole responsibility is to its Client and this document does not exonerate parties to a transaction from exercising all their rights and obligations under the transaction documents. This document cannot be reproduced except in full, without prior written approval of the Company. Any unauthorized alteration, forgery or falsification of the content or appearance of this document is unlawful and offenders may be prosecuted to the fullest extent of the law.



Report No.: E2/2013/A0006 **Issue Date: Nov. 18, 2013**

Page: 87 of 118

Operation Band :802.11 g Test Date :2013-11-17

Fundamental Frequency :2462 MHz Temp./Humi. :24 deg_C / 61 RH

Operation Mode :TX HIGH Engineer :Vito EUT Pol. :E2 Plan Measurement Antenna Pol. :VERTICAL

Actual $FS(dB\mu V/m) = SPA$. Reading level $(dB\mu V) + Factor(dB)$

 $Factor(dB) = Antenna Factor(dB\mu V/m) + Cable Loss(dB) - Pre_Amplifier Gain(dB)$

"F": denotes Fundamental Frequency.; "H": denotes Harmonic Frequency.

"E": denotes Band Edge Frequency.; "S": denotes Spurious Frequency.

"---": denotes Noise Floor.

| Freq. | Detector | Note | Spectrum | Factor | Actual | Limit | Margin |
|----------|----------|---------|---------------|--------|--------|--------|--------|
| | Mode | | Reading Level | | FS | @3m | |
| MHz | PK/QP/AV | F/H/E/S | dΒμV | dB | dBμV/m | dBμV/m | dB |
| | | | | | | | |
| 37.76 | Peak | S | 43.13 | -19.82 | 23.31 | 40.00 | -16.69 |
| 47.46 | Peak | S | 48.21 | -25.34 | 22.87 | 40.00 | -17.13 |
| 93.05 | Peak | S | 54.42 | -24.20 | 30.22 | 43.50 | -13.28 |
| 97.90 | Peak | S | 59.36 | -23.50 | 35.87 | 43.50 | -7.63 |
| 100.81 | Peak | S | 56.15 | -23.05 | 33.10 | 43.50 | -10.40 |
| 960.23 | Peak | S | 33.76 | -8.94 | 24.82 | 54.00 | -29.18 |
| 2628.00 | Peak | S | 50.69 | -4.35 | 46.34 | 74.00 | -27.66 |
| 2628.00 | Average | S | 28.04 | -4.35 | 23.69 | 54.00 | -30.31 |
| 4924.00 | Peak | Н | 43.55 | 0.50 | 44.05 | 74.00 | -29.95 |
| 4924.00 | Average | Н | 29.86 | 0.50 | 30.36 | 54.00 | -23.64 |
| 7386.00 | Peak | Н | - | | | | |
| 9848.00 | Peak | Н | - | | | | |
| 12310.00 | Peak | Н | - | | | | |
| 14772.00 | Peak | Н | - | | | | |
| 17234.00 | Peak | Н | - | | | | |
| 19696.00 | Peak | Н | - | | | | |
| 22158.00 | Peak | Н | - | | | | |
| 24620.00 | Peak | Н | - | | | | |

Unless otherwise stated the results shown in this test report refer only to the sample(s) tested and such sample(s) are retained for 90 days only. 除非另有說明,此報告結果僅對測試之樣品負責,同時此樣品僅保留90天。本報告未經本公司書面許可,不可部份複製。
This document is issued by the Company subject to its General Conditions of Service printed overleaf, available on request or accessible at www.sgs.com/terms and conditions.htm and, for electronic format documents, subject to Terms and Conditions for Electronic Documents at www.sgs.com/terms e-document.htm. Attention is drawn to the limitation of liability, indemnification and jurisdiction issues defined therein. Any holder of this document is advised that information contained hereon reflects the Company's findings at the time of its intervention only and within the limits of Client's instructions, if any. The Company's sole responsibility is to its Client and this document does not exonerate parties to a transaction from exercising all their rights and obligations under the transaction documents. This document cannot be reproduced except in full, without prior written approval of the Company. Any unauthorized alteration, forgery or falsification of the content or appearance of this document is unlawful and offenders may be prosecuted to the fullest extent of the law.



Report No.: E2/2013/A0006 **Issue Date: Nov. 18, 2013**

Page: 88 of 118

Operation Band :802.11 g Test Date :2013-11-17

Fundamental Frequency :2462 MHz Temp./Humi. :24 deg_C / 61 RH

Operation Mode :TX HIGH Engineer :Vito EUT Pol. :E2 Plan Measurement Antenna Pol. :HORIZONTAL

Actual $FS(dB\mu V/m) = SPA$. Reading level $(dB\mu V) + Factor(dB)$

 $Factor(dB) = Antenna Factor(dB\mu V/m) + Cable Loss(dB) - Pre_Amplifier Gain(dB)$

"F": denotes Fundamental Frequency.; "H": denotes Harmonic Frequency.

"E": denotes Band Edge Frequency.; "S": denotes Spurious Frequency.

"---": denotes Noise Floor.

| Freq. | Detector | Note | Spectrum | Factor | Actual | Limit | Margin |
|----------|----------|---------|---------------|--------|--------|--------|--------|
| | Mode | | Reading Level | | FS | @3m | |
| MHz | PK/QP/AV | F/H/E/S | dΒμV | dB | dBμV/m | dBμV/m | dB |
| | | | | | | | |
| 93.05 | Peak | S | 51.33 | -24.20 | 27.12 | 43.50 | -16.38 |
| 97.90 | Peak | S | 57.11 | -23.50 | 33.62 | 43.50 | -9.88 |
| 101.78 | Peak | S | 52.33 | -22.93 | 29.40 | 43.50 | -14.10 |
| 152.22 | Peak | S | 39.37 | -22.90 | 16.47 | 43.50 | -27.03 |
| 239.52 | Peak | S | 45.65 | -21.66 | 23.99 | 46.00 | -22.01 |
| 961.20 | Peak | S | 41.43 | -8.93 | 32.49 | 54.00 | -21.51 |
| 2488.00 | Peak | S | 53.55 | -4.75 | 48.80 | 74.00 | -25.20 |
| 2488.00 | Average | S | 33.18 | -4.75 | 28.43 | 54.00 | -25.57 |
| 2628.00 | Peak | S | 49.16 | -4.35 | 44.82 | 74.00 | -29.18 |
| 2628.00 | Average | S | 28.34 | -4.35 | 23.99 | 54.00 | -30.01 |
| 4924.00 | Peak | Н | 42.59 | 0.50 | 43.09 | 74.00 | -30.91 |
| 4924.00 | Average | Н | 29.58 | 0.50 | 30.08 | 54.00 | -23.92 |
| 7386.00 | Peak | Н | - | | | | |
| 9848.00 | Peak | Н | - | | | | |
| 12310.00 | Peak | Н | - | | | | |
| 14772.00 | Peak | Н | - | | | | |
| 17234.00 | Peak | Н | - | | | | |
| 19696.00 | Peak | Н | - | | | | |
| 22158.00 | Peak | Н | - | | | | |
| 24620.00 | Peak | H | - | | | | |

Unless otherwise stated the results shown in this test report refer only to the sample(s) tested and such sample(s) are retained for 90 days only. 除非另有說明,此報告結果僅對測試之樣品負責,同時此樣品僅保留90天。本報告未經本公司書面許可,不可部份複製。
This document is issued by the Company subject to its General Conditions of Service printed overleaf, available on request or accessible at www.sgs.com/terms and conditions.htm and, for electronic format documents, subject to Terms and Conditions for Electronic Documents at www.sgs.com/terms e-document.htm. Attention is drawn to the limitation of liability, indemnification and jurisdiction issues defined therein. Any holder of this document is advised that information contained hereon reflects the Company's findings at the time of its intervention only and within the limits of Client's instructions, if any. The Company's sole responsibility is to its Client and this document does not exonerate parties to a transaction from exercising all their rights and obligations under the transaction documents. This document cannot be reproduced except in full, without prior written approval of the Company. Any unauthorized alteration, forgery or falsification of the content or appearance of this document is unlawful and offenders may be prosecuted to the fullest extent of the law.



Report No.: E2/2013/A0006 **Issue Date: Nov. 18, 2013**

Page: 89 of 118

Radiated Spurious Emission Measurement Result (802.11n_20M)

Operation Band :802.11 n20M Test Date :2013-11-17

Fundamental Frequency :2412 MHz Temp./Humi. :24 deg_C / 61 RH Operation Mode :TX LOW Engineer

:Vito EUT Pol. :E2 Plan Measurement Antenna Pol. :VERTICAL

Actual FS($dB\mu V/m$) = SPA. Reading level($dB\mu V$) + Factor(dB)

 $Factor(dB) = Antenna \; Factor(dB\mu V/m) + Cable \; Loss(dB) - Pre_Amplifier \; Gain(dB)$

"F": denotes Fundamental Frequency.; "H": denotes Harmonic Frequency. Note:

"E": denotes Band Edge Frequency.; "S": denotes Spurious Frequency.

"---": denotes Noise Floor.

| Freq. | Detector | Note | Spectrum | Factor | Actual | Limit | Margin |
|----------|----------|---------|---------------|--------|--------|--------|--------|
| | Mode | | Reading Level | | FS | @3m | |
| MHz | PK/QP/AV | F/H/E/S | dΒμV | dB | dBμV/m | dBμV/m | dB |
| | | | | | | | |
| 37.76 | Peak | S | 44.68 | -19.82 | 24.87 | 40.00 | -15.13 |
| 93.05 | Peak | S | 54.86 | -24.20 | 30.66 | 43.50 | -12.84 |
| 97.90 | Peak | S | 58.89 | -23.50 | 35.39 | 43.50 | -8.11 |
| 99.84 | Peak | S | 55.49 | -23.19 | 32.30 | 43.50 | -11.20 |
| 186.17 | Peak | S | 40.67 | -24.34 | 16.32 | 43.50 | -27.18 |
| 298.69 | Peak | S | 36.54 | -19.09 | 17.44 | 46.00 | -28.56 |
| 2390.00 | Peak | S | 55.50 | -5.06 | 50.44 | 74.00 | -23.56 |
| 2390.00 | Average | S | 28.85 | -5.06 | 23.79 | 54.00 | -30.21 |
| 2580.00 | Peak | S | 48.02 | -4.49 | 43.52 | 74.00 | -30.48 |
| 2580.00 | Average | S | 28.25 | -4.49 | 23.76 | 54.00 | -30.24 |
| 4824.00 | Peak | Н | 43.68 | 0.38 | 44.06 | 74.00 | -29.94 |
| 4824.00 | Average | Н | 29.75 | 0.38 | 30.13 | 54.00 | -23.87 |
| 7236.00 | Peak | Н | - | | | | |
| 9648.00 | Peak | Н | - | | | | |
| 12060.00 | Peak | Н | - | | | | |
| 14472.00 | Peak | Н | - | | | | |
| 16884.00 | Peak | Н | - | | | | |
| 19296.00 | Peak | Н | - | | | | |
| 21708.00 | Peak | Н | - | | | | |
| 24120.00 | Peak | H | - | | | | |

Unless otherwise stated the results shown in this test report refer only to the sample(s) tested and such sample(s) are retained for 90 days only. 除非另有說明,此報告結果僅對測試之樣品負責,同時此樣品僅保留90天。本報告未經本公司書面許可,不可部份複製。
This document is issued by the Company subject to its General Conditions of Service printed overleaf, available on request or accessible at www.sgs.com/terms and conditions.htm and, for elec-

tronic format documents, subject to Terms and Conditions for Electronic Documents at www.sgs.com/terms e-document.htm. Attention is drawn to the limitation of liability, indemnification and jurisdiction issues defined therein. Any holder of this document is advised that information contained hereon reflects the Company's findings at the time of its intervention only and within the limits of Client's instructions, if any. The Company's sole responsibility is to its Client and this document does not exonerate parties to a transaction from exercising all their rights and obligations under the transaction documents. This document cannot be reproduced except in full, without prior written approval of the Company. Any unauthorized alteration, forgery or falsification of the content or appearance of this document is unlawful and offenders may be prosecuted to the fullest extent of the law.

SGS Taiwan Ltd. No.134,WuKungRoad,NewTaipeilndustrialPark,WukuDistrict,NewTaipeiCity,Taiwan24803/新北市五股區新北產業園區五工路 134 號

台灣檢驗科技股份有限公司

t (886-2) 2299-3279

f (886-2) 2298-0488



Report No.: E2/2013/A0006 **Issue Date: Nov. 18, 2013**

Page: 90 of 118

:Vito

Operation Band :802.11 n20M Test Date :2013-11-17

Fundamental Frequency :2412 MHz Temp./Humi. :24 deg_C / 61 RH Operation Mode :TX LOW

Engineer

EUT Pol. :E2 Plan Measurement Antenna Pol. :HORIZONTAL

Actual $FS(dB\mu V/m) = SPA$. Reading level $(dB\mu V) + Factor(dB)$

 $Factor(dB) = Antenna Factor(dB\mu V/m) + Cable Loss(dB) - Pre_Amplifier Gain(dB)$

"F": denotes Fundamental Frequency.; "H": denotes Harmonic Frequency.

"E": denotes Band Edge Frequency.; "S": denotes Spurious Frequency.

"---": denotes Noise Floor.

| Freq. | Detector | Note | Spectrum | Factor | Actual | Limit | Margin |
|----------|----------|---------|---------------|--------|--------|--------|--------|
| | Mode | | Reading Level | | FS | @3m | |
| MHz | PK/QP/AV | F/H/E/S | dΒμV | dB | dBμV/m | dBμV/m | dB |
| | | | | | | | |
| 93.05 | Peak | S | 51.65 | -24.20 | 27.45 | 43.50 | -16.05 |
| 97.90 | Peak | S | 57.39 | -23.50 | 33.90 | 43.50 | -9.60 |
| 101.78 | Peak | S | 51.97 | -22.93 | 29.04 | 43.50 | -14.46 |
| 152.22 | Peak | S | 42.05 | -22.90 | 19.15 | 43.50 | -24.35 |
| 236.61 | Peak | S | 46.62 | -21.97 | 24.66 | 46.00 | -21.34 |
| 961.20 | Peak | S | 46.36 | -8.93 | 37.43 | 54.00 | -16.57 |
| 2390.00 | Peak | S | 61.92 | -5.06 | 56.86 | 74.00 | -17.14 |
| 2390.00 | Average | S | 42.15 | -5.06 | 37.09 | 54.00 | -16.91 |
| 2498.00 | Peak | S | 49.55 | -4.72 | 44.84 | 74.00 | -29.16 |
| 2498.00 | Average | S | 29.16 | -4.72 | 24.44 | 54.00 | -29.56 |
| 4824.00 | Peak | Н | 42.65 | 0.38 | 43.03 | 74.00 | -30.97 |
| 4824.00 | Average | Н | 29.62 | 0.38 | 30.00 | 54.00 | -24.00 |
| 7236.00 | Peak | Н | - | | | | |
| 9648.00 | Peak | Н | - | | | | |
| 12060.00 | Peak | Н | - | | | | |
| 14472.00 | Peak | Н | - | | | | |
| 16884.00 | Peak | Н | - | | | | |
| 19296.00 | Peak | Н | - | | | | |
| 21708.00 | Peak | Н | - | | | | |
| 24120.00 | Peak | Н | - | | | | |

Unless otherwise stated the results shown in this test report refer only to the sample(s) tested and such sample(s) are retained for 90 days only. 除非另有說明,此報告結果僅對測試之樣品負責,同時此樣品僅保留90天。本報告未經本公司書面許可,不可部份複製。
This document is issued by the Company subject to its General Conditions of Service printed overleaf, available on request or accessible at www.sgs.com/terms and conditions.htm and, for electronic format documents, subject to Terms and Conditions for Electronic Documents at www.sgs.com/terms e-document.htm. Attention is drawn to the limitation of liability, indemnification and jurisdiction issues defined therein. Any holder of this document is advised that information contained hereon reflects the Company's findings at the time of its intervention only and within the limits of Client's instructions, if any. The Company's sole responsibility is to its Client and this document does not exonerate parties to a transaction from exercising all their rights and obligations under the transaction documents. This document cannot be reproduced except in full, without prior written approval of the Company. Any unauthorized alteration, forgery or falsification of the content or appearance of this document is unlawful and offenders may be prosecuted to the fullest extent of the law.

SGS Taiwan Ltd. No.134,WuKungRoad,NewTaipeilndustrialPark,WukuDistrict,NewTaipeiCity,Taiwan24803/新北市五股區新北產業園區五工路 134 號

台灣檢驗科技股份有限公司

t (886-2) 2299-3279

f (886-2) 2298-0488



Report No.: E2/2013/A0006 **Issue Date: Nov. 18, 2013**

Page: 91 of 118

Operation Band :802.11 n20M Test Date :2013-11-17

Fundamental Frequency :2437 MHz Temp./Humi. :24 deg_C / 61 RH

Operation Mode :TX MID Engineer :Vito EUT Pol. :E2 Plan Measurement Antenna Pol. :VERTICAL

Actual $FS(dB\mu V/m) = SPA$. Reading level $(dB\mu V) + Factor(dB)$

 $Factor(dB) = Antenna Factor(dB\mu V/m) + Cable Loss(dB) - Pre_Amplifier Gain(dB)$

"F": denotes Fundamental Frequency.; "H": denotes Harmonic Frequency.

"E": denotes Band Edge Frequency.; "S": denotes Spurious Frequency.

"---": denotes Noise Floor.

| Freq. | Detector | Note | Spectrum | Factor | Actual | Limit | Margin |
|----------|----------|---------|---------------|--------|--------|--------|--------|
| | Mode | | Reading Level | | FS | @3m | |
| MHz | PK/QP/AV | F/H/E/S | dΒμV | dB | dBμV/m | dBμV/m | dB |
| | | | | | | | |
| 47.46 | Peak | S | 49.13 | -25.34 | 23.79 | 40.00 | -16.21 |
| 93.05 | Peak | S | 53.95 | -24.20 | 29.75 | 43.50 | -13.75 |
| 97.90 | Peak | S | 56.46 | -23.50 | 32.96 | 43.50 | -10.54 |
| 101.78 | Peak | S | 51.49 | -22.93 | 28.56 | 43.50 | -14.94 |
| 298.69 | Peak | S | 36.91 | -19.09 | 17.82 | 46.00 | -28.18 |
| 528.58 | Peak | S | 34.14 | -13.56 | 20.58 | 46.00 | -25.42 |
| 2604.00 | Peak | S | 45.26 | -4.43 | 40.84 | 74.00 | -33.16 |
| 2604.00 | Average | S | 28.12 | -4.43 | 23.69 | 54.00 | -30.31 |
| 4874.00 | Peak | Н | 42.20 | 0.41 | 42.61 | 74.00 | -31.39 |
| 4874.00 | Average | Н | 29.34 | 0.41 | 29.75 | 54.00 | -24.25 |
| 7311.00 | Peak | Н | - | | | | |
| 9748.00 | Peak | Н | - | | | | |
| 12185.00 | Peak | Н | - | | | | |
| 14622.00 | Peak | Н | - | | | | |
| 17059.00 | Peak | Н | - | | | | |
| 19496.00 | Peak | Н | - | | | | |
| 21933.00 | Peak | Н | - | | | | |
| 24370.00 | Peak | Н | - | | | | |

Unless otherwise stated the results shown in this test report refer only to the sample(s) tested and such sample(s) are retained for 90 days only. 除非另有說明,此報告結果僅對測試之樣品負責,同時此樣品僅保留90天。本報告未經本公司書面許可,不可部份複製。
This document is issued by the Company subject to its General Conditions of Service printed overleaf, available on request or accessible at www.sgs.com/terms and conditions.htm and, for electronic format documents, subject to Terms and Conditions for Electronic Documents at www.sgs.com/terms e-document.htm. Attention is drawn to the limitation of liability, indemnification and jurisdiction issues defined therein. Any holder of this document is advised that information contained hereon reflects the Company's findings at the time of its intervention only and within the limits of Client's instructions, if any. The Company's sole responsibility is to its Client and this document does not exonerate parties to a transaction from exercising all their rights and obligations under the transaction documents. This document cannot be reproduced except in full, without prior written approval of the Company. Any unauthorized alteration, forgery or falsification of the content or appearance of this document is unlawful and offenders may be prosecuted to the fullest extent of the law.

SGS Taiwan Ltd. No.134,WuKungRoad,NewTaipeilndustrialPark,WukuDistrict,NewTaipeiCity,Taiwan24803/新北市五股區新北產業園區五工路 134 號

台灣檢驗科技股份有限公司

t (886-2) 2299-3279

f (886-2) 2298-0488



Report No.: E2/2013/A0006 **Issue Date: Nov. 18, 2013**

Page: 92 of 118

Operation Band :802.11 n20M Test Date :2013-11-17

Fundamental Frequency :2437 MHz Temp./Humi. :24 deg_C / 61 RH

Operation Mode Engineer :TX MID :Vito

EUT Pol. :E2 Plan Measurement Antenna Pol. :HORIZONTAL

Actual $FS(dB\mu V/m) = SPA$. Reading level $(dB\mu V) + Factor(dB)$

 $Factor(dB) = Antenna Factor(dB\mu V/m) + Cable Loss(dB) - Pre_Amplifier Gain(dB)$

"F": denotes Fundamental Frequency.; "H": denotes Harmonic Frequency.

"E": denotes Band Edge Frequency.; "S": denotes Spurious Frequency.

"---": denotes Noise Floor.

| Freq. | Detector | Note | Spectrum | Factor | Actual | Limit | Margin |
|----------|----------|---------|---------------|--------|--------|--------|--------|
| | Mode | | Reading Level | | FS | @3m | |
| MHz | PK/QP/AV | F/H/E/S | dΒμV | dB | dBμV/m | dBμV/m | dB |
| | | | | | | | |
| 93.05 | Peak | S | 51.46 | -24.20 | 27.25 | 43.50 | -16.25 |
| 97.90 | Peak | S | 56.87 | -23.50 | 33.38 | 43.50 | -10.12 |
| 101.78 | Peak | S | 52.07 | -22.93 | 29.14 | 43.50 | -14.36 |
| 154.16 | Peak | S | 40.18 | -23.09 | 17.09 | 43.50 | -26.41 |
| 237.58 | Peak | S | 45.58 | -21.88 | 23.69 | 46.00 | -22.31 |
| 961.20 | Peak | S | 46.03 | -8.93 | 37.09 | 54.00 | -16.91 |
| 2524.00 | Peak | S | 47.83 | -4.65 | 43.18 | 74.00 | -30.82 |
| 2524.00 | Average | S | 29.06 | -4.65 | 24.41 | 54.00 | -29.59 |
| 2602.00 | Peak | S | 48.15 | -4.43 | 43.71 | 74.00 | -30.29 |
| 2602.00 | Average | S | 28.32 | -4.43 | 23.89 | 54.00 | -30.11 |
| 4874.00 | Peak | Н | 42.96 | 0.41 | 43.37 | 74.00 | -30.63 |
| 4874.00 | Average | Н | 29.36 | 0.41 | 29.77 | 54.00 | -24.23 |
| 7311.00 | Peak | Н | - | | | | |
| 9748.00 | Peak | Н | - | | | | |
| 12185.00 | Peak | Н | - | | | | |
| 14622.00 | Peak | Н | - | | | | |
| 17059.00 | Peak | Н | - | | | | |
| 19496.00 | Peak | Н | - | | | | |
| 21933.00 | Peak | Н | - | | | | |
| 24370.00 | Peak | Н | - | | | | |

Unless otherwise stated the results shown in this test report refer only to the sample(s) tested and such sample(s) are retained for 90 days only. 除非另有說明,此報告結果僅對測試之樣品負責,同時此樣品僅保留90天。本報告未經本公司書面許可,不可部份複製。
This document is issued by the Company subject to its General Conditions of Service printed overleaf, available on request or accessible at www.sgs.com/terms and conditions.htm and, for electronic format documents, subject to Terms and Conditions for Electronic Documents at www.sgs.com/terms e-document.htm. Attention is drawn to the limitation of liability, indemnification and jurisdiction issues defined therein. Any holder of this document is advised that information contained hereon reflects the Company's findings at the time of its intervention only and within the limits of Client's instructions, if any. The Company's sole responsibility is to its Client and this document does not exonerate parties to a transaction from exercising all their rights and obligations under the transaction documents. This document cannot be reproduced except in full, without prior written approval of the Company. Any unauthorized alteration, forgery or falsification of the content or appearance of this document is unlawful and offenders may be prosecuted to the fullest extent of the law.



Report No.: E2/2013/A0006 **Issue Date: Nov. 18, 2013**

Page: 93 of 118

:VERTICAL

Operation Band :802.11 n20M Test Date :2013-11-17

Fundamental Frequency :2462 MHz Temp./Humi. :24 deg_C / 61 RH

Measurement Antenna Pol.

Operation Mode :TX HIGH Engineer :Vito EUT Pol.

Actual $FS(dB\mu V/m) = SPA$. Reading level $(dB\mu V) + Factor(dB)$

:E2 Plan

 $Factor(dB) = Antenna Factor(dB\mu V/m) + Cable Loss(dB) - Pre_Amplifier Gain(dB)$

"F": denotes Fundamental Frequency.; "H": denotes Harmonic Frequency.

"E": denotes Band Edge Frequency.; "S": denotes Spurious Frequency.

"---": denotes Noise Floor.

| Freq. | Detector | Note | Spectrum | Factor | Actual | Limit | Margin |
|----------|----------|---------|---------------|--------|--------|--------|--------|
| | Mode | | Reading Level | | FS | @3m | |
| MHz | PK/QP/AV | F/H/E/S | dΒμV | dB | dBμV/m | dBμV/m | dB |
| | | | | | | | |
| 38.44 | Peak | S | 44.58 | -20.20 | 24.38 | 40.00 | -15.62 |
| 47.46 | Peak | S | 50.18 | -25.34 | 24.84 | 40.00 | -15.16 |
| 93.05 | Peak | S | 53.65 | -24.20 | 29.45 | 43.50 | -14.05 |
| 97.90 | Peak | S | 55.81 | -23.50 | 32.31 | 43.50 | -11.19 |
| 101.78 | Peak | S | 50.83 | -22.93 | 27.90 | 43.50 | -15.60 |
| 299.66 | Peak | S | 36.44 | -19.05 | 17.39 | 46.00 | -28.61 |
| 2546.00 | Peak | S | 45.89 | -4.59 | 41.30 | 74.00 | -32.70 |
| 2546.00 | Average | S | 28.12 | -4.59 | 23.53 | 54.00 | -30.47 |
| 2626.00 | Peak | S | 45.46 | -4.35 | 41.11 | 74.00 | -32.89 |
| 2626.00 | Average | S | 27.96 | -4.35 | 23.61 | 54.00 | -30.39 |
| 4924.00 | Peak | Н | 42.28 | 0.50 | 42.78 | 74.00 | -31.22 |
| 4924.00 | Average | Н | 29.75 | 0.50 | 30.25 | 54.00 | -23.75 |
| 7386.00 | Peak | Н | - | | | | |
| 9848.00 | Peak | Н | - | | | | |
| 12310.00 | Peak | Н | - | | | | |
| 14772.00 | Peak | Н | - | | | | |
| 17234.00 | Peak | Н | - | | | | |
| 19696.00 | Peak | Н | - | | | | |
| 22158.00 | Peak | Н | - | | | | |
| 24620.00 | Peak | H | - | | | | |

Unless otherwise stated the results shown in this test report refer only to the sample(s) tested and such sample(s) are retained for 90 days only. 除非另有說明,此報告結果僅對測試之樣品負責,同時此樣品僅保留90天。本報告未經本公司書面許可,不可部份複製。
This document is issued by the Company subject to its General Conditions of Service printed overleaf, available on request or accessible at www.sgs.com/terms and conditions.htm and, for elec-

tronic format documents, subject to Terms and Conditions for Electronic Documents at www.sgs.com/terms e-document.htm. Attention is drawn to the limitation of liability, indemnification and jurisdiction issues defined therein. Any holder of this document is advised that information contained hereon reflects the Company's findings at the time of its intervention only and within the limits of Client's instructions, if any. The Company's sole responsibility is to its Client and this document does not exonerate parties to a transaction from exercising all their rights and obligations under the transaction documents. This document cannot be reproduced except in full, without prior written approval of the Company. Any unauthorized alteration, forgery or falsification of the content or appearance of this document is unlawful and offenders may be prosecuted to the fullest extent of the law.



Report No.: E2/2013/A0006 **Issue Date: Nov. 18, 2013**

Page: 94 of 118

Operation Band :802.11 n20M Test Date :2013-11-17

Fundamental Frequency :2462 MHz Temp./Humi. :24 deg_C / 61 RH

Operation Mode :TX HIGH Engineer :Vito

EUT Pol. :E2 Plan Measurement Antenna Pol. :HORIZONTAL

Actual $FS(dB\mu V/m) = SPA$. Reading level $(dB\mu V) + Factor(dB)$

 $Factor(dB) = Antenna Factor(dB\mu V/m) + Cable Loss(dB) - Pre_Amplifier Gain(dB)$

"F": denotes Fundamental Frequency.; "H": denotes Harmonic Frequency.

"E": denotes Band Edge Frequency.; "S": denotes Spurious Frequency.

"---": denotes Noise Floor.

| Freq. | Detector | Note | Spectrum | Factor | Actual | Limit | Margin |
|----------|----------|---------|---------------|--------|--------|--------|--------|
| | Mode | | Reading Level | | FS | @3m | |
| MHz | PK/QP/AV | F/H/E/S | dΒμV | dB | dBμV/m | dBμV/m | dB |
| | | | | | | | |
| 93.05 | Peak | S | 49.43 | -24.20 | 25.23 | 43.50 | -18.27 |
| 97.90 | Peak | S | 56.34 | -23.50 | 32.84 | 43.50 | -10.66 |
| 101.78 | Peak | S | 52.56 | -22.93 | 29.63 | 43.50 | -13.87 |
| 153.19 | Peak | S | 42.66 | -23.00 | 19.65 | 43.50 | -23.85 |
| 244.37 | Peak | S | 42.29 | -20.99 | 21.30 | 46.00 | -24.70 |
| 961.20 | Peak | S | 44.91 | -8.93 | 35.98 | 54.00 | -18.02 |
| 2488.00 | Peak | S | 55.55 | -4.75 | 50.80 | 74.00 | -23.20 |
| 2488.00 | Average | S | 30.90 | -4.75 | 26.15 | 54.00 | -27.85 |
| 2628.00 | Peak | S | 48.17 | -4.35 | 43.82 | 74.00 | -30.18 |
| 2628.00 | Average | S | 27.25 | -4.35 | 22.90 | 54.00 | -31.10 |
| 4924.00 | Peak | Н | 43.14 | 0.50 | 43.64 | 74.00 | -30.36 |
| 4924.00 | Average | Н | 29.37 | 0.50 | 29.87 | 54.00 | -24.13 |
| 7386.00 | Peak | Н | - | | | | |
| 9848.00 | Peak | Н | - | | | | |
| 12310.00 | Peak | Н | - | | | | |
| 14772.00 | Peak | Н | - | | | | |
| 17234.00 | Peak | Н | - | | | | |
| 19696.00 | Peak | Н | - | | | | |
| 22158.00 | Peak | Н | - | | | | |
| 24620.00 | Peak | Н | - | | | | |

Unless otherwise stated the results shown in this test report refer only to the sample(s) tested and such sample(s) are retained for 90 days only. 除非另有說明,此報告結果僅對測試之樣品負責,同時此樣品僅保留90天。本報告未經本公司書面許可,不可部份複製。
This document is issued by the Company subject to its General Conditions of Service printed overleaf, available on request or accessible at www.sgs.com/terms and conditions.htm and, for elec-

tronic format documents, subject to Terms and Conditions for Electronic Documents at www.sgs.com/terms e-document.htm. Attention is drawn to the limitation of liability, indemnification and jurisdiction issues defined therein. Any holder of this document is advised that information contained hereon reflects the Company's findings at the time of its intervention only and within the limits of Client's instructions, if any. The Company's sole responsibility is to its Client and this document does not exonerate parties to a transaction from exercising all their rights and obligations under the transaction documents. This document cannot be reproduced except in full, without prior written approval of the Company. Any unauthorized alteration, forgery or falsification of the content or appearance of this document is unlawful and offenders may be prosecuted to the fullest extent of the law.

SGS Taiwan Ltd. No.134,WuKungRoad,NewTaipeilndustrialPark,WukuDistrict,NewTaipeiCity,Taiwan24803/新北市五股區新北產業園區五工路 134 號

台灣檢驗科技股份有限公司 | t (886-2) 2299-3279

f (886-2) 2298-0488



Report No.: E2/2013/A0006 Issue Date: Nov. 18, 2013

Page: 95 of 118

Radiated Spurious Emission Measurement Result (802.11a)

Operation Band :802.11 a Test Date :2013-11-17

Fundamental Frequency :5745 MHz Temp./Humi. :25.6 deg_C/55RH

Operation Mode :TX LOW Engineer :Vito

EUT Pol. :E2 Plan Measurement Antenna Pol. :VERTICAL

Actual $FS(dB\mu V/m) = SPA$. Reading level $(dB\mu V) + Factor(dB)$

 $Factor(dB) = Antenna \; Factor(dB\mu V/m) + Cable \; Loss(dB) - Pre_Amplifier \; Gain(dB)$

Note: "F": denotes Fundamental Frequency.; "H": denotes Harmonic Frequency.

"E": denotes Band Edge Frequency.; "S": denotes Spurious Frequency.

"---": denotes Noise Floor.

| Freq. | Detector | Note | Spectrum | Factor | Actual | Limit | Margin |
|----------|----------|---------|---------------|--------|--------|--------|--------|
| | Mode | | Reading Level | | FS | @3m | |
| MHz | PK/QP/AV | F/H/E/S | dΒμV | dB | dBμV/m | dBμV/m | dB |
| | | | | | | | |
| 31.94 | Peak | S | 41.43 | -16.84 | 24.59 | 40.00 | -15.41 |
| 36.79 | Peak | S | 42.91 | -19.45 | 23.46 | 40.00 | -16.54 |
| 91.11 | Peak | S | 58.28 | -24.53 | 33.75 | 43.50 | -9.75 |
| 93.05 | Peak | S | 62.36 | -24.20 | 38.16 | 43.50 | -5.34 |
| 97.90 | Peak | S | 63.39 | -23.50 | 39.89 | 43.50 | -3.61 |
| 101.78 | Peak | S | 63.10 | -22.93 | 40.17 | 43.50 | -3.33 |
| 1917.00 | Peak | S | 51.37 | -6.74 | 44.63 | 74.00 | -29.37 |
| 1917.00 | Average | S | 48.45 | -6.74 | 41.71 | 54.00 | -12.29 |
| 5543.00 | Peak | S | 49.05 | 1.62 | 50.67 | 74.00 | -23.33 |
| 5543.00 | Average | S | 39.42 | 1.62 | 41.04 | 54.00 | -12.96 |
| 11490.00 | Peak | Н | 41.63 | 10.13 | 51.76 | 74.00 | -22.24 |
| 11490.00 | Average | Н | 32.62 | 10.13 | 42.75 | 54.00 | -11.25 |
| 17235.00 | Peak | Н | - | | | | |
| 22980.00 | Peak | Н | - | | | | |
| 28725.00 | Peak | Н | - | | | | |
| 34470.00 | Peak | Н | - | | | | |

Unless otherwise stated the results shown in this test report refer only to the sample(s) tested and such sample(s) are retained for 90 days only.
除非另有說明,此報告結果僅對測試之樣品負責,同時此樣品僅保留90天。本報告未經本公司書面許可,不可部份複製。
This document is issued by the Company subject to its General Conditions of Service printed overleaf, available on request or accessible at www.sgs.com/terms and conditions.htm and, for elec-

Inis document is issued by the Company subject to its General Conditions of Service printed overleat, available on request or accessible at www.sgs.com/lerms e-document.htm. Attention is drawn to the limitation of liability, indemnification and jurisdiction issues defined therein. Any holder of this document is advised that information contained hereon reflects the Company's findings at the time of its intervention only and within the limits of Client's instructions, if any. The Company's sole responsibility is to its Client and this document does not exonerate parties to a transaction from exercising all their rights and obligations under the transaction documents. This document cannot be reproduced except in full, without prior written approval of the Company. Any unauthorized alteration, forgery or falsification of the content or appearance of this document is unlawful and offenders may be prosecuted to the fullest extent of the law.

SGS Taiwan Ltd. No.134,WuKungRoad,NewTaipeiIndustrialPark,WukuDistrict,NewTaipeiCity,Taiwan24803/新北市五股區新北產業園區五工路 134 號

台灣檢驗科技股份有限公司

t (886-2) 2299-3279

f (886-2) 2298-0488



Report No.: E2/2013/A0006 **Issue Date: Nov. 18, 2013**

Page: 96 of 118

Operation Band :802.11 a Test Date :2013-11-17

Fundamental Frequency :5745 MHz Temp./Humi. :25.6 deg_C/55RH

Operation Mode :TX LOW Engineer

EUT Pol. :E2 Plan Measurement Antenna Pol. :HORIZONTAL

Actual $FS(dB\mu V/m) = SPA$. Reading level $(dB\mu V) + Factor(dB)$

 $Factor(dB) = Antenna Factor(dB\mu V/m) + Cable Loss(dB) - Pre_Amplifier Gain(dB)$

"F": denotes Fundamental Frequency.; "H": denotes Harmonic Frequency.

"E": denotes Band Edge Frequency.; "S": denotes Spurious Frequency.

"---": denotes Noise Floor.

| Freq. | Detector | Note | Spectrum | Factor | Actual | Limit | Margin |
|----------|----------|---------|---------------|--------|--------|--------|--------|
| | Mode | | Reading Level | | FS | @3m | |
| MHz | PK/QP/AV | F/H/E/S | dΒμV | dB | dBμV/m | dBμV/m | dB |
| | | | | | | | |
| 93.05 | Peak | S | 58.62 | -24.20 | 34.41 | 43.50 | -9.09 |
| 97.90 | Peak | S | 56.31 | -23.50 | 32.82 | 43.50 | -10.68 |
| 101.78 | Peak | S | 55.37 | -22.93 | 32.44 | 43.50 | -11.06 |
| 107.60 | Peak | S | 46.68 | -22.28 | 24.39 | 43.50 | -19.11 |
| 423.82 | Peak | S | 40.50 | -15.22 | 25.28 | 46.00 | -20.72 |
| 960.23 | Peak | S | 48.23 | -8.94 | 39.29 | 54.00 | -14.71 |
| 1917.00 | Peak | S | 53.33 | -5.74 | 47.59 | 74.00 | -26.41 |
| 1917.00 | Average | S | 51.00 | -5.74 | 45.26 | 54.00 | -8.74 |
| 5270.00 | Peak | S | 49.39 | 1.22 | 50.61 | 74.00 | -23.39 |
| 5270.00 | Average | S | 43.59 | 1.22 | 44.81 | 54.00 | -9.19 |
| 11490.00 | Peak | Н | 41.06 | 10.13 | 51.19 | 74.00 | -22.81 |
| 11490.00 | Average | Н | 27.57 | 10.13 | 37.70 | 54.00 | -16.30 |
| 17235.00 | Peak | Н | - | | | | |
| 22980.00 | Peak | Н | - | | | | |
| 28725.00 | Peak | Н | - | | | | |
| 34470.00 | Peak | Н | - | | | | |

Unless otherwise stated the results shown in this test report refer only to the sample(s) tested and such sample(s) are retained for 90 days only. 除非另有說明,此報告結果僅對測試之樣品負責,同時此樣品僅保留90天。本報告未經本公司書面許可,不可部份複製。
This document is issued by the Company subject to its General Conditions of Service printed overleaf, available on request or accessible at www.sgs.com/terms and conditions.htm and, for electronic format documents, subject to Terms and Conditions for Electronic Documents at www.sgs.com/terms e-document.htm. Attention is drawn to the limitation of liability, indemnification and jurisdiction issues defined therein. Any holder of this document is advised that information contained hereon reflects the Company's findings at the time of its intervention only and within the limits of Client's instructions, if any. The Company's sole responsibility is to its Client and this document does not exonerate parties to a transaction from exercising all their rights and obligations under the transaction documents. This document cannot be reproduced except in full, without prior written approval of the Company. Any unauthorized alteration, forgery or falsification of the content or appearance of this document is unlawful and offenders may be prosecuted to the fullest extent of the law.



Report No.: E2/2013/A0006 **Issue Date: Nov. 18, 2013**

Page: 97 of 118

Operation Band :802.11 a Test Date :2013-11-17

Fundamental Frequency :5785 MHz Temp./Humi. :25.6 deg_C/55RH

Operation Mode Engineer :TX MID :Vito

EUT Pol. :E2 Plan Measurement Antenna Pol. :VERTICAL

Actual $FS(dB\mu V/m) = SPA$. Reading level $(dB\mu V) + Factor(dB)$

 $Factor(dB) = Antenna Factor(dB\mu V/m) + Cable Loss(dB) - Pre_Amplifier Gain(dB)$

"F": denotes Fundamental Frequency.; "H": denotes Harmonic Frequency.

"E": denotes Band Edge Frequency.; "S": denotes Spurious Frequency.

"---": denotes Noise Floor.

| Freq. | Detector | Note | Spectrum | Factor | Actual | Limit | Margin |
|----------|----------|---------|---------------|--------|--------|--------|--------|
| | Mode | | Reading Level | | FS | @3m | |
| MHz | PK/QP/AV | F/H/E/S | dΒμV | dB | dBμV/m | dBμV/m | dB |
| | | | | | | | |
| 31.94 | Peak | S | 42.11 | -16.84 | 25.27 | 40.00 | -14.73 |
| 36.79 | Peak | S | 43.01 | -19.45 | 23.55 | 40.00 | -16.45 |
| 91.11 | Peak | S | 57.15 | -24.53 | 32.61 | 43.50 | -10.89 |
| 93.05 | Peak | S | 61.05 | -24.20 | 36.85 | 43.50 | -6.65 |
| 97.90 | Peak | S | 63.00 | -23.50 | 39.51 | 43.50 | -3.99 |
| 101.78 | Peak | S | 62.86 | -22.93 | 39.93 | 43.50 | -3.57 |
| 1917.00 | Peak | S | 50.60 | -6.74 | 43.86 | 74.00 | -30.14 |
| 1917.00 | Average | S | 47.63 | -6.74 | 40.89 | 54.00 | -13.11 |
| 5305.00 | Peak | S | 50.75 | 1.24 | 51.99 | 74.00 | -22.01 |
| 5305.00 | Average | S | 46.75 | 1.24 | 47.99 | 54.00 | -6.01 |
| 11570.00 | Peak | Н | 43.41 | 10.29 | 53.70 | 74.00 | -20.30 |
| 11570.00 | Average | Н | 32.73 | 10.29 | 43.02 | 54.00 | -10.98 |
| 17355.00 | Peak | Н | - | | | | |
| 23140.00 | Peak | Н | - | | | | |
| 28925.00 | Peak | Н | - | | | | |
| 34710.00 | Peak | Н | - | | | | |

Unless otherwise stated the results shown in this test report refer only to the sample(s) tested and such sample(s) are retained for 90 days only. 除非另有說明,此報告結果僅對測試之樣品負責,同時此樣品僅保留90天。本報告未經本公司書面許可,不可部份複製。
This document is issued by the Company subject to its General Conditions of Service printed overleaf, available on request or accessible at www.sgs.com/terms and conditions.htm and, for electronic format documents, subject to Terms and Conditions for Electronic Documents at www.sgs.com/terms e-document.htm. Attention is drawn to the limitation of liability, indemnification and jurisdiction issues defined therein. Any holder of this document is advised that information contained hereon reflects the Company's findings at the time of its intervention only and within the limits of Client's instructions, if any. The Company's sole responsibility is to its Client and this document does not exonerate parties to a transaction from exercising all their rights and obligations under the transaction documents. This document cannot be reproduced except in full, without prior written approval of the Company. Any unauthorized alteration, forgery or falsification of the content or appearance of this document is unlawful and offenders may be prosecuted to the fullest extent of the law.



Report No.: E2/2013/A0006 **Issue Date: Nov. 18, 2013**

Page: 98 of 118

Operation Band :802.11 a Test Date :2013-11-17

Fundamental Frequency :5785 MHz Temp./Humi. :25.6 deg_C/55RH

Operation Mode Engineer :TX MID :Vito

EUT Pol. :E2 Plan Measurement Antenna Pol. :HORIZONTAL

Actual $FS(dB\mu V/m) = SPA$. Reading level $(dB\mu V) + Factor(dB)$

 $Factor(dB) = Antenna Factor(dB\mu V/m) + Cable Loss(dB) - Pre_Amplifier Gain(dB)$

"F": denotes Fundamental Frequency.; "H": denotes Harmonic Frequency.

"E": denotes Band Edge Frequency.; "S": denotes Spurious Frequency.

"---": denotes Noise Floor.

| Freq. | Detector | Note | Spectrum | Factor | Actual | Limit | Margin |
|----------|----------|---------|---------------|--------|--------|--------|--------|
| | Mode | | Reading Level | | FS | @3m | |
| MHz | PK/QP/AV | F/H/E/S | dΒμV | dB | dBμV/m | dBμV/m | dB |
| | | | | | | | |
| 93.05 | Peak | S | 59.53 | -24.20 | 35.32 | 43.50 | -8.18 |
| 97.90 | Peak | S | 57.92 | -23.50 | 34.43 | 43.50 | -9.07 |
| 101.78 | Peak | S | 53.97 | -22.93 | 31.04 | 43.50 | -12.46 |
| 107.60 | Peak | S | 47.62 | -22.28 | 25.34 | 43.50 | -18.16 |
| 423.82 | Peak | S | 37.69 | -15.22 | 22.47 | 46.00 | -23.53 |
| 960.23 | Peak | S | 48.35 | -8.94 | 39.41 | 54.00 | -14.59 |
| 1917.00 | Peak | S | 53.17 | -5.74 | 47.43 | 74.00 | -26.57 |
| 1917.00 | Average | S | 49.98 | -5.74 | 44.24 | 54.00 | -9.76 |
| 5305.00 | Peak | S | 47.37 | 1.24 | 48.61 | 74.00 | -25.39 |
| 5305.00 | Average | S | 44.77 | 1.24 | 46.01 | 54.00 | -7.99 |
| 11570.00 | Peak | Н | 41.30 | 10.29 | 51.59 | 74.00 | -22.41 |
| 11570.00 | Average | Н | 30.80 | 10.29 | 41.09 | 54.00 | -12.91 |
| 17355.00 | Peak | Н | - | | | | |
| 23140.00 | Peak | Н | - | | | | |
| 28925.00 | Peak | Н | - | | | | |
| 34710.00 | Peak | Н | - | | | | |

Unless otherwise stated the results shown in this test report refer only to the sample(s) tested and such sample(s) are retained for 90 days only. 除非另有說明,此報告結果僅對測試之樣品負責,同時此樣品僅保留90天。本報告未經本公司書面許可,不可部份複製。
This document is issued by the Company subject to its General Conditions of Service printed overleaf, available on request or accessible at www.sgs.com/terms and conditions.htm and, for elec-

tronic format documents, subject to Terms and Conditions for Electronic Documents at www.sgs.com/terms e-document.htm. Attention is drawn to the limitation of liability, indemnification and jurisdiction issues defined therein. Any holder of this document is advised that information contained hereon reflects the Company's findings at the time of its intervention only and within the limits of Client's instructions, if any. The Company's sole responsibility is to its Client and this document does not exonerate parties to a transaction from exercising all their rights and obligations under the transaction documents. This document cannot be reproduced except in full, without prior written approval of the Company. Any unauthorized alteration, forgery or falsification of the content or appearance of this document is unlawful and offenders may be prosecuted to the fullest extent of the law.



Report No.: E2/2013/A0006 **Issue Date: Nov. 18, 2013**

Page: 99 of 118

Operation Band :802.11 a Test Date :2013-11-17

Fundamental Frequency :5825 MHz Temp./Humi. :25.6 deg_C/55RH

Operation Mode :TX HIGH Engineer :Vito

EUT Pol. :E2 Plan Measurement Antenna Pol. :VERTICAL

Actual $FS(dB\mu V/m) = SPA$. Reading level $(dB\mu V) + Factor(dB)$

 $Factor(dB) = Antenna Factor(dB\mu V/m) + Cable Loss(dB) - Pre_Amplifier Gain(dB)$

"F": denotes Fundamental Frequency.; "H": denotes Harmonic Frequency.

"E": denotes Band Edge Frequency.; "S": denotes Spurious Frequency.

"---": denotes Noise Floor.

| Freq. | Detector | Note | Spectrum | Factor | Actual | Limit | Margin |
|----------|----------|---------|---------------|--------|--------|--------|--------|
| | Mode | | Reading Level | | FS | @3m | |
| MHz | PK/QP/AV | F/H/E/S | dΒμV | dB | dBμV/m | dBμV/m | dB |
| | | | | | | | |
| 33.88 | Peak | S | 45.07 | -17.83 | 27.24 | 40.00 | -12.76 |
| 38.73 | Peak | S | 43.88 | -20.40 | 23.49 | 40.00 | -16.51 |
| 47.46 | Peak | S | 46.93 | -25.34 | 21.59 | 40.00 | -18.41 |
| 93.05 | Peak | S | 60.55 | -24.20 | 36.34 | 43.50 | -7.16 |
| 97.90 | Peak | S | 62.67 | -23.50 | 39.18 | 43.50 | -4.32 |
| 101.78 | Peak | S | 62.62 | -22.93 | 39.69 | 43.50 | -3.81 |
| 1917.00 | Peak | S | 52.13 | -6.74 | 45.39 | 74.00 | -28.61 |
| 1917.00 | Average | S | 48.25 | -6.74 | 41.51 | 54.00 | -12.49 |
| 5340.00 | Peak | S | 54.01 | 1.30 | 55.31 | 74.00 | -18.69 |
| 5340.00 | Average | S | 50.10 | 1.30 | 51.40 | 54.00 | -2.60 |
| 11660.00 | Peak | Н | 42.15 | 10.44 | 52.60 | 74.00 | -21.40 |
| 11660.00 | Average | Н | 31.58 | 10.44 | 42.02 | 54.00 | -11.98 |
| 17475.00 | Peak | Н | - | | | | |
| 23300.00 | Peak | Н | - | | | | |
| 29125.00 | Peak | Н | - | | | | |
| 34950.00 | Peak | Н | - | | | | |

Unless otherwise stated the results shown in this test report refer only to the sample(s) tested and such sample(s) are retained for 90 days only. 除非另有說明,此報告結果僅對測試之樣品負責,同時此樣品僅保留90天。本報告未經本公司書面許可,不可部份複製。
This document is issued by the Company subject to its General Conditions of Service printed overleaf, available on request or accessible at www.sgs.com/terms and conditions.htm and, for elec-

tronic format documents, subject to Terms and Conditions for Electronic Documents at www.sgs.com/terms e-document.htm. Attention is drawn to the limitation of liability, indemnification and jurisdiction issues defined therein. Any holder of this document is advised that information contained hereon reflects the Company's findings at the time of its intervention only and within the limits of Client's instructions, if any. The Company's sole responsibility is to its Client and this document does not exonerate parties to a transaction from exercising all their rights and obligations under the transaction documents. This document cannot be reproduced except in full, without prior written approval of the Company. Any unauthorized alteration, forgery or falsification of the content or appearance of this document is unlawful and offenders may be prosecuted to the fullest extent of the law.

SGS Taiwan Ltd. No.134,WuKungRoad,NewTaipeilndustrialPark,WukuDistrict,NewTaipeiCity,Taiwan24803/新北市五股區新北產業園區五工路 134 號



Report No.: E2/2013/A0006 **Issue Date: Nov. 18, 2013**

Page: 100 of 118

Operation Band :802.11 a Test Date :2013-11-17

Fundamental Frequency :5825 MHz Temp./Humi. :25.6 deg_C/55RH

Operation Mode :TX HIGH Engineer :Vito

EUT Pol. :E2 Plan Measurement Antenna Pol. :HORIZONTAL

Actual $FS(dB\mu V/m) = SPA$. Reading level $(dB\mu V) + Factor(dB)$

 $Factor(dB) = Antenna Factor(dB\mu V/m) + Cable Loss(dB) - Pre_Amplifier Gain(dB)$

"F": denotes Fundamental Frequency.; "H": denotes Harmonic Frequency.

"E": denotes Band Edge Frequency.; "S": denotes Spurious Frequency.

"---": denotes Noise Floor.

| Freq. | Detector | Note | Spectrum | Factor | Actual | Limit | Margin |
|----------|----------|---------|---------------|--------|--------|--------|--------|
| | Mode | | Reading Level | | FS | @3m | |
| MHz | PK/QP/AV | F/H/E/S | dΒμV | dB | dBμV/m | dBμV/m | dB |
| | | | | | | | |
| 93.05 | Peak | S | 60.21 | -24.20 | 36.00 | 43.50 | -7.50 |
| 97.90 | Peak | S | 57.02 | -23.50 | 33.53 | 43.50 | -9.97 |
| 101.78 | Peak | S | 53.51 | -22.93 | 30.58 | 43.50 | -12.92 |
| 107.60 | Peak | S | 47.11 | -22.28 | 24.83 | 43.50 | -18.67 |
| 191.99 | Peak | S | 40.56 | -24.06 | 16.50 | 43.50 | -27.00 |
| 960.23 | Peak | S | 47.97 | -8.94 | 39.04 | 54.00 | -14.96 |
| 1917.00 | Peak | S | 52.74 | -5.74 | 47.00 | 74.00 | -27.00 |
| 1917.00 | Average | S | 50.53 | -5.74 | 44.79 | 54.00 | -9.21 |
| 5340.00 | Peak | S | 50.10 | 1.30 | 51.40 | 74.00 | -22.60 |
| 5340.00 | Average | S | 45.56 | 1.30 | 46.86 | 54.00 | -7.14 |
| 5977.00 | Peak | S | 49.64 | 2.89 | 52.53 | 74.00 | -21.47 |
| 5977.00 | Average | S | 33.59 | 2.89 | 36.48 | 54.00 | -17.52 |
| 11650.00 | Peak | Н | 40.76 | 10.43 | 51.19 | 74.00 | -22.81 |
| 11650.00 | Average | Н | 29.86 | 10.43 | 40.29 | 54.00 | -13.72 |
| 17475.00 | Peak | Н | - | | | | |
| 23300.00 | Peak | Н | - | | | | |
| 29125.00 | Peak | Н | - | | | | |
| 34950.00 | Peak | Н | - | | | | |

Unless otherwise stated the results shown in this test report refer only to the sample(s) tested and such sample(s) are retained for 90 days only. 除非另有說明,此報告結果僅對測試之樣品負責,同時此樣品僅保留90天。本報告未經本公司書面許可,不可部份複製。
This document is issued by the Company subject to its General Conditions of Service printed overleaf, available on request or accessible at www.sgs.com/terms and conditions.htm and, for elec-

tronic format documents, subject to Terms and Conditions for Electronic Documents at www.sgs.com/terms e-document.htm. Attention is drawn to the limitation of liability, indemnification and jurisdiction issues defined therein. Any holder of this document is advised that information contained hereon reflects the Company's findings at the time of its intervention only and within the limits of Client's instructions, if any. The Company's sole responsibility is to its Client and this document does not exonerate parties to a transaction from exercising all their rights and obligations under the transaction documents. This document cannot be reproduced except in full, without prior written approval of the Company. Any unauthorized alteration, forgery or falsification of the content or appearance of this document is unlawful and offenders may be prosecuted to the fullest extent of the law.



Report No.: E2/2013/A0006 **Issue Date: Nov. 18, 2013**

Page: 101 of 118

Radiated Spurious Emission Measurement Result (802.11n (5GHz)_20M)

Operation Band :802.11 n20M Test Date :2013-11-17

Fundamental Frequency :5745 MHz Temp./Humi. :25.6 deg_C/55RH Operation Mode :TX LOW Engineer

:Vito EUT Pol. :E2 Plan Measurement Antenna Pol. :VERTICAL

Actual $FS(dB\mu V/m) = SPA$. Reading level $(dB\mu V) + Factor(dB)$

 $Factor(dB) = Antenna Factor(dB\mu V/m) + Cable Loss(dB) - Pre_Amplifier Gain(dB)$

"F": denotes Fundamental Frequency.; "H": denotes Harmonic Frequency.

"E": denotes Band Edge Frequency.; "S": denotes Spurious Frequency.

"---": denotes Noise Floor.

| Freq. | Detector | Note | Spectrum | Factor | Actual | Limit | Margin |
|----------|----------|---------|---------------|--------|--------|--------|--------|
| | Mode | | Reading Level | | FS | @3m | |
| MHz | PK/QP/AV | F/H/E/S | dΒμV | dB | dBμV/m | dBμV/m | dB |
| | | | | | | | |
| 31.94 | Peak | S | 43.88 | -16.84 | 27.05 | 40.00 | -12.95 |
| 47.46 | Peak | S | 45.09 | -25.34 | 19.75 | 40.00 | -20.25 |
| 93.05 | Peak | S | 63.29 | -24.20 | 39.08 | 43.50 | -4.42 |
| 99.84 | Peak | S | 62.91 | -23.19 | 39.73 | 43.50 | -3.77 |
| 107.60 | Peak | S | 54.50 | -22.28 | 32.21 | 43.50 | -11.29 |
| 144.46 | Peak | S | 47.55 | -22.35 | 25.19 | 43.50 | -18.31 |
| 1917.00 | Peak | S | 50.84 | -6.74 | 44.10 | 74.00 | -29.90 |
| 1917.00 | Average | S | 47.85 | -6.74 | 41.11 | 54.00 | -12.89 |
| 5270.00 | Peak | S | 48.83 | 1.22 | 50.05 | 74.00 | -23.95 |
| 5270.00 | Average | S | 44.53 | 1.22 | 45.75 | 54.00 | -8.25 |
| 5536.00 | Peak | S | 49.43 | 1.59 | 51.02 | 74.00 | -22.98 |
| 5536.00 | Average | S | 37.29 | 1.59 | 38.88 | 54.00 | -15.12 |
| 11490.00 | Peak | Н | 41.64 | 10.13 | 51.77 | 74.00 | -22.23 |
| 11490.00 | Average | Н | 31.71 | 10.13 | 41.84 | 54.00 | -12.16 |
| 17235.00 | Peak | Н | - | | | | |
| 22980.00 | Peak | Н | - | | | | |
| 28725.00 | Peak | Н | - | | | | |
| 34470.00 | Peak | Н | - | | | | |

Unless otherwise stated the results shown in this test report refer only to the sample(s) tested and such sample(s) are retained for 90 days only.

除非另有說明,此報告結果僅對測試之樣品負責,同時此樣品僅保留旬天。本報告未經本公司書面許可,不可都份複製。
This document is issued by the Company subject to its General Conditions of Service printed overleaf, available on request or accessible at <u>www.sgs.com/terms_and_conditions.htm</u> and, for electronic format documents, subject to Terms and Conditions for Electronic Documents at www.sgs.com/terms e-document.htm. Attention is drawn to the limitation of liability, indemnification and jurisdiction issues defined therein. Any holder of this document is advised that information contained hereon reflects the Company's findings at the time of its intervention only and within the limits of Client's instructions, if any. The Company's sole responsibility is to its Client and this document does not exonerate parties to a transaction from exercising all their rights and obligations under the transaction documents. This document cannot be reproduced except in full, without prior written approval of the Company. Any unauthorized alteration, forgery or falsification of the content or appearance of this document is unlawful and offenders may be prosecuted to the fullest extent of the law.



Report No.: E2/2013/A0006 **Issue Date: Nov. 18, 2013**

Page: 102 of 118

Operation Band :802.11 n20M Test Date :2013-11-17

Fundamental Frequency :5745 MHz Temp./Humi. :25.6 deg_C/55RH

Operation Mode :TX LOW Engineer :Vito

EUT Pol. :E2 Plan Measurement Antenna Pol. :HORIZONTAL

Actual $FS(dB\mu V/m) = SPA$. Reading level $(dB\mu V) + Factor(dB)$

 $Factor(dB) = Antenna Factor(dB\mu V/m) + Cable Loss(dB) - Pre_Amplifier Gain(dB)$

"F": denotes Fundamental Frequency.; "H": denotes Harmonic Frequency.

"E": denotes Band Edge Frequency.; "S": denotes Spurious Frequency.

"---": denotes Noise Floor.

| Freq. | Detector | Note | Spectrum | Factor | Actual | Limit | Margin |
|----------|----------|---------|---------------|--------|--------|--------|--------|
| | Mode | | Reading Level | | FS | @3m | |
| MHz | PK/QP/AV | F/H/E/S | dΒμV | dB | dBμV/m | dBμV/m | dB |
| | | | | | | | |
| 91.11 | Peak | S | 53.16 | -24.53 | 28.63 | 43.50 | -14.87 |
| 93.05 | Peak | S | 55.41 | -24.20 | 31.20 | 43.50 | -12.30 |
| 101.78 | Peak | S | 56.00 | -22.93 | 33.07 | 43.50 | -10.43 |
| 107.60 | Peak | S | 47.03 | -22.28 | 24.74 | 43.50 | -18.76 |
| 192.96 | Peak | S | 39.80 | -23.99 | 15.81 | 43.50 | -27.69 |
| 960.23 | Peak | S | 48.38 | -8.94 | 39.45 | 54.00 | -14.55 |
| 1917.00 | Peak | S | 52.63 | -5.74 | 46.89 | 74.00 | -27.11 |
| 1917.00 | Average | S | 50.65 | -5.74 | 44.91 | 54.00 | -9.09 |
| 5270.00 | Peak | S | 47.89 | 1.22 | 49.11 | 74.00 | -24.89 |
| 5270.00 | Average | S | 41.88 | 1.22 | 43.10 | 54.00 | -10.90 |
| 11490.00 | Peak | Н | 40.84 | 10.13 | 50.97 | 74.00 | -23.03 |
| 11490.00 | Average | Н | 30.23 | 10.13 | 40.36 | 54.00 | -13.64 |
| 17235.00 | Peak | Н | - | | | | |
| 22980.00 | Peak | Н | - | | | | |
| 28725.00 | Peak | Н | - | | | | |
| 34470.00 | Peak | Н | _ | | | | |

Unless otherwise stated the results shown in this test report refer only to the sample(s) tested and such sample(s) are retained for 90 days only. 除非另有說明,此報告結果僅對測試之樣品負責,同時此樣品僅保留90天。本報告未經本公司書面許可,不可部份複製。
This document is issued by the Company subject to its General Conditions of Service printed overleaf, available on request or accessible at www.sgs.com/terms and conditions.htm and, for elec-

tronic format documents, subject to Terms and Conditions for Electronic Documents at www.sgs.com/terms e-document.htm. Attention is drawn to the limitation of liability, indemnification and jurisdiction issues defined therein. Any holder of this document is advised that information contained hereon reflects the Company's findings at the time of its intervention only and within the limits of Client's instructions, if any. The Company's sole responsibility is to its Client and this document does not exonerate parties to a transaction from exercising all their rights and obligations under the transaction documents. This document cannot be reproduced except in full, without prior written approval of the Company. Any unauthorized alteration, forgery or falsification of the content or appearance of this document is unlawful and offenders may be prosecuted to the fullest extent of the law.



Report No.: E2/2013/A0006 **Issue Date: Nov. 18, 2013**

Page: 103 of 118

Operation Band :802.11 n20M Test Date :2013-11-17

Fundamental Frequency :5785 MHz Temp./Humi. :25.6 deg_C/55RH

Operation Mode Engineer :TX MID :Vito

EUT Pol. :E2 Plan Measurement Antenna Pol. :VERTICAL

Actual $FS(dB\mu V/m) = SPA$. Reading level $(dB\mu V) + Factor(dB)$

 $Factor(dB) = Antenna Factor(dB\mu V/m) + Cable Loss(dB) - Pre_Amplifier Gain(dB)$

"F": denotes Fundamental Frequency.; "H": denotes Harmonic Frequency.

"E": denotes Band Edge Frequency.; "S": denotes Spurious Frequency.

"---": denotes Noise Floor.

| Freq. | Detector | Note | Spectrum | Factor | Actual | Limit | Margin |
|----------|----------|---------|---------------|--------|--------|--------|--------|
| | Mode | | Reading Level | | FS | @3m | |
| MHz | PK/QP/AV | F/H/E/S | dΒμV | dB | dBμV/m | dBμV/m | dB |
| | | | | | | | |
| 32.91 | Peak | S | 44.25 | -17.34 | 26.91 | 40.00 | -13.09 |
| 47.46 | Peak | S | 45.37 | -25.34 | 20.03 | 40.00 | -19.97 |
| 93.05 | Peak | S | 62.21 | -24.20 | 38.01 | 43.50 | -5.49 |
| 97.90 | Peak | S | 61.77 | -23.50 | 38.27 | 43.50 | -5.23 |
| 101.78 | Peak | S | 60.65 | -22.93 | 37.72 | 43.50 | -5.78 |
| 107.60 | Peak | S | 53.34 | -22.28 | 31.06 | 43.50 | -12.44 |
| 1917.00 | Peak | S | 50.37 | -6.74 | 43.63 | 74.00 | -30.37 |
| 1917.00 | Average | S | 48.22 | -6.74 | 41.48 | 54.00 | -12.52 |
| 5305.00 | Peak | S | 49.92 | 1.24 | 51.16 | 74.00 | -22.84 |
| 5305.00 | Average | S | 46.40 | 1.24 | 47.64 | 54.00 | -6.36 |
| 5970.00 | Peak | S | 47.21 | 2.88 | 50.08 | 74.00 | -23.92 |
| 5970.00 | Average | S | 35.27 | 2.88 | 38.15 | 54.00 | -15.86 |
| 11570.00 | Peak | Н | 42.99 | 10.29 | 53.27 | 74.00 | -20.73 |
| 11570.00 | Average | Н | 33.06 | 10.29 | 43.35 | 54.00 | -10.65 |
| 17355.00 | Peak | Н | - | | | | |
| 23140.00 | Peak | Н | - | | | | |
| 28925.00 | Peak | Н | - | | | | |
| 34710.00 | Peak | Н | - | | | | |

Unless otherwise stated the results shown in this test report refer only to the sample(s) tested and such sample(s) are retained for 90 days only. 除非另有說明,此報告結果僅對測試之樣品負責,同時此樣品僅保留90天。本報告未經本公司書面許可,不可部份複製。
This document is issued by the Company subject to its General Conditions of Service printed overleaf, available on request or accessible at www.sgs.com/terms and conditions.htm and, for electronic format documents, subject to Terms and Conditions for Electronic Documents at www.sgs.com/terms e-document.htm. Attention is drawn to the limitation of liability, indemnification and jurisdiction issues defined therein. Any holder of this document is advised that information contained hereon reflects the Company's findings at the time of its intervention only and within the limits of Client's instructions, if any. The Company's sole responsibility is to its Client and this document does not exonerate parties to a transaction from exercising all their rights and obligations under the transaction documents. This document cannot be reproduced except in full, without prior written approval of the Company. Any unauthorized alteration, forgery or falsification of the content or appearance of this document is unlawful and offenders may be prosecuted to the fullest extent of the law.

SGS Taiwan Ltd. No.134,WuKungRoad,NewTaipeiIndustrialPark,WukuDistrict,NewTaipeiCity,Taiwan24803/新北市五股區新北產業園區五工路 134 號

台灣檢驗科技股份有限公司 | t (886-2) 2299-3279

f (886-2) 2298-0488



Report No.: E2/2013/A0006 **Issue Date: Nov. 18, 2013**

Page: 104 of 118

Operation Band :802.11 n20M Test Date :2013-11-17

Fundamental Frequency :25.6 deg_C/55RH :5785 MHz Temp./Humi.

Operation Mode :TX MID Engineer

EUT Pol. :E2 Plan Measurement Antenna Pol. :HORIZONTAL

Actual $FS(dB\mu V/m) = SPA$. Reading level $(dB\mu V) + Factor(dB)$

 $Factor(dB) = Antenna Factor(dB\mu V/m) + Cable Loss(dB) - Pre_Amplifier Gain(dB)$

"F": denotes Fundamental Frequency.; "H": denotes Harmonic Frequency.

"E": denotes Band Edge Frequency.; "S": denotes Spurious Frequency.

"---": denotes Noise Floor.

| Freq. | Detector | Note | Spectrum | Factor | Actual | Limit | Margin |
|----------|----------|---------|---------------|--------|--------|--------|--------|
| | Mode | | Reading Level | | FS | @3m | |
| MHz | PK/QP/AV | F/H/E/S | dΒμV | dB | dBμV/m | dBμV/m | dB |
| | | | | | | | |
| 93.05 | Peak | S | 54.76 | -24.20 | 30.56 | 43.50 | -12.94 |
| 97.90 | Peak | S | 55.29 | -23.50 | 31.79 | 43.50 | -11.71 |
| 101.78 | Peak | S | 56.84 | -22.93 | 33.91 | 43.50 | -9.59 |
| 960.23 | Peak | S | 47.85 | -8.94 | 38.92 | 54.00 | -15.08 |
| 1917.00 | Peak | S | 52.55 | -5.74 | 46.81 | 74.00 | -27.19 |
| 1917.00 | Average | S | 51.04 | -5.74 | 45.30 | 54.00 | -8.70 |
| 5305.00 | Peak | S | 47.47 | 1.24 | 48.71 | 74.00 | -25.29 |
| 5305.00 | Average | S | 44.58 | 1.24 | 45.82 | 54.00 | -8.18 |
| 11570.00 | Peak | Н | 40.68 | 10.29 | 50.97 | 74.00 | -23.03 |
| 11570.00 | Average | Н | 30.55 | 10.29 | 40.84 | 54.00 | -13.16 |
| 17355.00 | Peak | Н | - | | | | |
| 23140.00 | Peak | Н | - | | | | |
| 28925.00 | Peak | Н | - | | | | |
| 34710.00 | Peak | Н | - | | | | |

Unless otherwise stated the results shown in this test report refer only to the sample(s) tested and such sample(s) are retained for 90 days only. 除非另有說明,此報告結果僅對測試之樣品負責,同時此樣品僅保留90天。本報告未經本公司書面許可,不可部份複製。
This document is issued by the Company subject to its General Conditions of Service printed overleaf, available on request or accessible at www.sgs.com/terms and conditions.htm and, for electronic format documents, subject to Terms and Conditions for Electronic Documents at www.sgs.com/terms e-document.htm. Attention is drawn to the limitation of liability, indemnification and jurisdiction issues defined therein. Any holder of this document is advised that information contained hereon reflects the Company's findings at the time of its intervention only and within the limits of Client's instructions, if any. The Company's sole responsibility is to its Client and this document does not exonerate parties to a transaction from exercising all their rights and obligations under the transaction documents. This document cannot be reproduced except in full, without prior written approval of the Company. Any unauthorized alteration, forgery or falsification of the content or appearance of this document is unlawful and offenders may be prosecuted to the fullest extent of the law.



Report No.: E2/2013/A0006 **Issue Date: Nov. 18, 2013**

Page: 105 of 118

Operation Band :802.11 n20M Test Date :2013-11-17

Fundamental Frequency :5825 MHz Temp./Humi. :25.6 deg_C/55RH

Operation Mode :TX HIGH Engineer :Vito EUT Pol. :E2 Plan Measurement Antenna Pol. :VERTICAL

Actual $FS(dB\mu V/m) = SPA$. Reading level $(dB\mu V) + Factor(dB)$

 $Factor(dB) = Antenna Factor(dB\mu V/m) + Cable Loss(dB) - Pre_Amplifier Gain(dB)$

"F": denotes Fundamental Frequency.; "H": denotes Harmonic Frequency.

"E": denotes Band Edge Frequency.; "S": denotes Spurious Frequency.

"---": denotes Noise Floor.

| Freq. | Detector | Note | Spectrum | Factor | Actual | Limit | Margin |
|----------|----------|---------|---------------|--------|--------|--------|--------|
| | Mode | | Reading Level | | FS | @3m | |
| MHz | PK/QP/AV | F/H/E/S | dΒμV | dB | dBμV/m | dBμV/m | dB |
| | | | | | | | |
| 32.91 | Peak | S | 45.51 | -17.34 | 28.17 | 40.00 | -11.83 |
| 37.76 | Peak | S | 43.56 | -19.82 | 23.74 | 40.00 | -16.26 |
| 93.05 | Peak | S | 61.72 | -24.20 | 37.51 | 43.50 | -5.99 |
| 97.90 | Peak | S | 61.37 | -23.50 | 37.87 | 43.50 | -5.63 |
| 99.84 | Peak | S | 61.15 | -23.19 | 37.97 | 43.50 | -5.53 |
| 107.60 | Peak | S | 53.20 | -22.28 | 30.92 | 43.50 | -12.58 |
| 1917.00 | Peak | S | 51.28 | -6.74 | 44.54 | 74.00 | -29.46 |
| 1917.00 | Average | S | 48.23 | -6.74 | 41.49 | 54.00 | -12.51 |
| 5340.00 | Peak | S | 52.25 | 1.30 | 53.55 | 74.00 | -20.45 |
| 5340.00 | Average | S | 50.04 | 1.30 | 51.34 | 54.00 | -2.66 |
| 5956.00 | Peak | S | 50.04 | 2.84 | 52.88 | 74.00 | -21.12 |
| 5956.00 | Average | S | 36.36 | 2.84 | 39.20 | 54.00 | -14.80 |
| 11650.00 | Peak | Н | 42.32 | 10.43 | 52.74 | 74.00 | -21.26 |
| 11650.00 | Average | Н | 31.70 | 10.43 | 42.13 | 54.00 | -11.88 |
| 17475.00 | Peak | Н | - | | | | |
| 23300.00 | Peak | Н | - | | | | |
| 29125.00 | Peak | Н | - | | | | |
| 34950.00 | Peak | Н | - | | | | |

Unless otherwise stated the results shown in this test report refer only to the sample(s) tested and such sample(s) are retained for 90 days only. 除非另有說明,此報告結果僅對測試之樣品負責,同時此樣品僅保留90天。本報告未經本公司書面許可,不可部份複製。
This document is issued by the Company subject to its General Conditions of Service printed overleaf, available on request or accessible at www.sgs.com/terms and conditions.htm and, for electronic format documents, subject to Terms and Conditions for Electronic Documents at www.sgs.com/terms e-document.htm. Attention is drawn to the limitation of liability, indemnification and jurisdiction issues defined therein. Any holder of this document is advised that information contained hereon reflects the Company's findings at the time of its intervention only and within the limits of Client's instructions, if any. The Company's sole responsibility is to its Client and this document does not exonerate parties to a transaction from exercising all their rights and obligations under the transaction documents. This document cannot be reproduced except in full, without prior written approval of the Company. Any unauthorized alteration, forgery or falsification of the content or appearance of this document is unlawful and offenders may be prosecuted to the fullest extent of the law.



Report No.: E2/2013/A0006 **Issue Date: Nov. 18, 2013**

Page: 106 of 118

Operation Band :802.11 n20M Test Date :2013-11-17

Fundamental Frequency :5825 MHz Temp./Humi. :25.6 deg_C/55RH

Operation Mode :TX HIGH Engineer :Vito

EUT Pol. :E2 Plan Measurement Antenna Pol. :HORIZONTAL

Actual $FS(dB\mu V/m) = SPA$. Reading level $(dB\mu V) + Factor(dB)$

 $Factor(dB) = Antenna Factor(dB\mu V/m) + Cable Loss(dB) - Pre_Amplifier Gain(dB)$

"F": denotes Fundamental Frequency.; "H": denotes Harmonic Frequency.

"E": denotes Band Edge Frequency.; "S": denotes Spurious Frequency.

"---": denotes Noise Floor.

| Freq. | Detector | Note | Spectrum | Factor | Actual | Limit | Margin |
|----------|----------|---------|---------------|--------|--------|--------|--------|
| | Mode | | Reading Level | | FS | @3m | |
| MHz | PK/QP/AV | F/H/E/S | dΒμV | dB | dBμV/m | dBμV/m | dB |
| | | | | | | | |
| 93.05 | Peak | S | 57.60 | -24.20 | 33.40 | 43.50 | -10.10 |
| 100.81 | Peak | S | 56.34 | -23.05 | 33.29 | 43.50 | -10.21 |
| 107.60 | Peak | S | 46.75 | -22.28 | 24.47 | 43.50 | -19.03 |
| 142.52 | Peak | S | 37.35 | -22.27 | 15.08 | 43.50 | -28.42 |
| 186.17 | Peak | S | 40.37 | -24.34 | 16.03 | 43.50 | -27.47 |
| 960.23 | Peak | S | 47.95 | -8.94 | 39.02 | 54.00 | -14.98 |
| 1917.00 | Peak | S | 53.26 | -5.74 | 47.51 | 74.00 | -26.49 |
| 1917.00 | Average | S | 50.99 | -5.74 | 45.25 | 54.00 | -8.75 |
| 5340.00 | Peak | S | 49.11 | 1.30 | 50.41 | 74.00 | -23.59 |
| 5340.00 | Average | S | 45.76 | 1.30 | 47.06 | 54.00 | -6.94 |
| 5991.00 | Peak | S | 51.60 | 2.93 | 54.53 | 74.00 | -19.47 |
| 5991.00 | Average | S | 33.92 | 2.93 | 36.85 | 54.00 | -17.15 |
| 11650.00 | Peak | Н | 41.00 | 10.43 | 51.43 | 74.00 | -22.57 |
| 11650.00 | Average | Н | 30.29 | 10.43 | 40.72 | 54.00 | -13.29 |
| 17475.00 | Peak | Н | - | | | | |
| 23300.00 | Peak | Н | - | | | | |
| 29125.00 | Peak | Н | - | | | | |
| 34950.00 | Peak | Н | - | | | | |

Unless otherwise stated the results shown in this test report refer only to the sample(s) tested and such sample(s) are retained for 90 days only. 除非另有說明,此報告結果僅對測試之樣品負責,同時此樣品僅保留90天。本報告未經本公司書面許可,不可部份複製。
This document is issued by the Company subject to its General Conditions of Service printed overleaf, available on request or accessible at www.sgs.com/terms and conditions.htm and, for elec-

tronic format documents, subject to Terms and Conditions for Electronic Documents at www.sgs.com/terms e-document.htm. Attention is drawn to the limitation of liability, indemnification and jurisdiction issues defined therein. Any holder of this document is advised that information contained hereon reflects the Company's findings at the time of its intervention only and within the limits of Client's instructions, if any. The Company's sole responsibility is to its Client and this document does not exonerate parties to a transaction from exercising all their rights and obligations under the transaction documents. This document cannot be reproduced except in full, without prior written approval of the Company. Any unauthorized alteration, forgery or falsification of the content or appearance of this document is unlawful and offenders may be prosecuted to the fullest extent of the law.



Report No.: E2/2013/A0006 **Issue Date: Nov. 18, 2013**

Page: 107 of 118

11 PEAK POWER SPECTRAL DENSITY

11.1 Standard Applicable:

According to §15.247(e) For digitally modulated systems, the power spectral density conducted from the intentional radiator to the antenna shall not be greater than 8dBm in any 3 kHz band during any time interval of continuous transmission. This power spectral density shall be determined in accordance with the provisions of paragraph (b) of this section. The same method of determining the conducted output power shall be used to determine the power spectral density.

11.2 Measurement Equipment Used:

Refer to section 7.2 for details.

11.3 Test Set-up:

Refer to section 7.3 for details. (Spectrum Option)

11.4 Measurement Procedure (following the measurement procedure 10.2 of KDB558074):

- 1. Set analyzer center frequency to DTS channel center frequency.
- 2. Set the span to 1.5 times the DTS channel bandwidth.
- 3. Set the RBW \geq 3 kHz.
- 4. Set the VBW \geq 3 x RBW.
- 5. Detector = peak.
- 6. Sweep time = auto couple.
- 7. Trace mode = max hold.
- 8. Allow trace to fully stabilize.
- 9. Use the peak marker function to determine the maximum amplitude level.
- 10. If measured value exceeds limit, reduce RBW (no less than 3 kHz) and repeat.

Unless otherwise stated the results shown in this test report refer only to the sample(s) tested and such sample(s) are retained for 90 days only.

除非另有說明,此報告結果僅對測試之樣品負責,同時此樣品僅保留90天。本報告未經本公司書面許可,不可部份複製。
This document is issued by the Company subject to its General Conditions of Service printed overleaf, available on request or accessible at <u>www.sqs.com/terms_and_conditions.htm</u> and, for electronic format documents, subject to Terms and Conditions for Electronic Documents at www.sgs.com/terms-e-document.htm. Attention is drawn to the limitation of liability, indemnification and jurisdiction issues defined therein. Any holder of this document is advised that information contained hereon reflects the Company's findings at the time of its intervention only and within the limits of Client's instructions, if any. The Company's sole responsibility is to its Client and this document does not exonerate parties to a transaction from exercising all their rights and obligations under the transaction documents. This document cannot be reproduced except in full, without prior written approval of the Company. Any unauthorized alteration, forgery or falsification of the content or appearance of this document is unlawful and offenders may be prosecuted to the fullest extent of the law

台灣檢驗科技股份有限公司 t (886-2) 2299-3279

SGS Taiwan Ltd.

f (886-2) 2298-0488

No.134,WuKungRoad,NewTaipeiIndustrialPark,WukuDistrict,NewTaipeiCity,Taiwan24803/新北市五股區新北產業園區五工路 134 號 www.tw.sqs.com



Report No.: E2/2013/A0006 **Issue Date: Nov. 18, 2013**

Page: 108 of 118

11.5 Measurement Result:

802.11b

| Frequency | RF Power Density | Maximum Limit |
|-----------|-------------------------|---------------|
| MHz | Reading (dBm) | (dBm) |
| 2412 | -2.354 | 8 |
| 2437 | 1.352 | 8 |
| 2462 | -0.824 | 8 |

802.11g

| Frequency | RF Power Density | Maximum Limit |
|-----------|-------------------------|---------------|
| MHz | Reading (dBm) | (dBm) |
| 2412 | -11.210 | 8 |
| 2437 | -11.026 | 8 |
| 2462 | -10.538 | 8 |

802.11n 20M

| Frequency | RF Power Density | Maximum Limit |
|-----------|-------------------------|---------------|
| MHz | Reading (dBm) | (dBm) |
| 2412 | -10.716 | 8 |
| 2437 | -11.181 | 8 |
| 2462 | -10.717 | 8 |

Unless otherwise stated the results shown in this test report refer only to the sample(s) tested and such sample(s) are retained for 90 days only. 除非另有說明,此報告結果僅對測試之樣品負責,同時此樣品僅保留90天。本報告未經本公司書面許可,不可部份複製。
This document is issued by the Company subject to its General Conditions of Service printed overleaf, available on request or accessible at www.sgs.com/terms and conditions.htm and, for electronic format documents, subject to Terms and Conditions for Electronic Documents at www.sgs.com/terms e-document.htm. Attention is drawn to the limitation of liability, indemnification and jurisdiction issues defined therein. Any holder of this document is advised that information contained hereon reflects the Company's findings at the time of its intervention only and within the limits of Client's instructions, if any. The Company's sole responsibility is to its Client and this document does not exonerate parties to a transaction from exercising all their rights and obligations under the transaction documents. This document cannot be reproduced except in full, without prior written approval of the Company. Any unauthorized alteration, forgery or falsification of the content or apparate is unleaded and the processor of this document is unleaded and the processor of this document is unleaded and the processor. pearance of this document is unlawful and offenders may be prosecuted to the fullest extent of the law.

No.134,WuKungRoad,NewTaipeiIndustrialPark,WukuDistrict,NewTaipeiCity,Taiwan24803/新北市五股區新北產業園區五工路 134 號 www.tw.sqs.com

台灣檢驗科技股份有限公司 t (886-2) 2299-3279

SGS Taiwan Ltd.



Report No.: E2/2013/A0006 **Issue Date: Nov. 18, 2013**

Page: 109 of 118

802.11a

| Frequency | RF Power Density | Maximum Limit |
|-----------|-------------------------|----------------------|
| MHz | Reading (dBm) | (dBm) |
| 5745 | -14.189 | 8 |
| 5785 | -13.718 | 8 |
| 5825 | -14.455 | 8 |

802.11n (5GHz)_20M

| Frequency | RF Power Density | Maximum Limit |
|-----------|-------------------------|----------------------|
| MHz | Reading (dBm) | (dBm) |
| 5745 | -14.726 | 8 |
| 5785 | -14.563 | 8 |
| 5825 | -13.828 | 8 |

* Note: Offset 11.5dB for 2.4G 802.11b/g; 2.4G 802.11n_20 Offset 12.3dB for 5G 802.11a; Offset 12.3dB for 5G 802.11/n_20.

*Refer to next page for plots

Unless otherwise stated the results shown in this test report refer only to the sample(s) tested and such sample(s) are retained for 90 days only. 除非另有說明,此報告結果僅對測試之樣品負責,同時此樣品僅保留90天。本報告未經本公司書面許可,不可部份複製。
This document is issued by the Company subject to its General Conditions of Service printed overleaf, available on request or accessible at www.sgs.com/terms and conditions.htm and, for electronic format documents, subject to Terms and Conditions for Electronic Documents at www.sgs.com/terms e-document.htm. Attention is drawn to the limitation of liability, indemnification and jurisdiction issues defined therein. Any holder of this document is advised that information contained hereon reflects the Company's findings at the time of its intervention only and within the limits of Client's instructions, if any. The Company's sole responsibility is to its Client and this document does not exonerate parties to a transaction from exercising all their rights and obligations under the transaction documents. This document cannot be reproduced except in full, without prior written approval of the Company. Any unauthorized alteration, forgery or falsification of the content or apparate is unleaded and the processor of this document is unleaded and the processor of this document is unleaded and the processor. pearance of this document is unlawful and offenders may be prosecuted to the fullest extent of the law.

SGS Taiwan Ltd.

No.134,WuKungRoad,NewTaipeiIndustrialPark,WukuDistrict,NewTaipeiCity,Taiwan24803/新北市五股區新北產業園區五工路 134 號 f (886-2) 2298-0488



Report No.: E2/2013/A0006 **Issue Date: Nov. 18, 2013**

Page: 110 of 118

802.11b

Power Spectral Density Test Plot (CH-Low)



Power Spectral Density Test Plot (CH-Mid)



t (886-2) 2299-3279

Unless otherwise stated the results shown in this test report refer only to the sample(s) tested and such sample(s) are retained for 90 days only. 除非另有說明,此報告結果僅對測試之樣品負責,同時此樣品僅保留90天。本報告未經本公司書面許可,不可部份複製。
This document is issued by the Company subject to its General Conditions of Service printed overleaf, available on request or accessible at www.sgs.com/terms and conditions.htm and, for electronic format documents, subject to Terms and Conditions for Electronic Documents at www.sgs.com/terms and conditions.htm and, for electronic format documents, subject to Terms and Conditions for Electronic Documents at www.sgs.com/terms and conditions.htm and, for electronic format documents, subject to Terms and Conditions for Electronic Documents at www.sgs.com/terms and conditions.htm and conditions.htm and conditions of Electronic Documents at www.sgs.com/terms and conditions.htm and conditions of Electronic Documents at www.sgs.com/terms and conditions.htm and conditions of Electronic Documents at www.sgs.com/terms and conditions.htm and conditions of Electronic Documents at www.sgs.com/terms and conditions of Electronic Documents at <a Client's instructions, if any. The Company's sole responsibility is to its Client and this document does not exonerate parties to a transaction from exercising all their rights and obligations under the transaction documents. This document cannot be reproduced except in full, without prior written approval of the Company. Any unauthorized alteration, forgery or falsification of the content or appearance of this document is unlawful and offenders may be prosecuted to the fullest extent of the law.

No.134,WuKungRoad,NewTaipeiIndustrialPark,WukuDistrict,NewTaipeiCity,Taiwan24803/新北市五股區新北產業園區五工路 134 號

台灣檢驗科技股份有限公司

f (886-2) 2298-0488



Report No.: E2/2013/A0006 **Issue Date: Nov. 18, 2013**

Page: 111 of 118

Power Spectral Density Test Plot (CH-High)



802.11g

Power Spectral Density Test Plot (CH-Low)



Unless otherwise stated the results shown in this test report refer only to the sample(s) tested and such sample(s) are retained for 90 days only. 除非另有說明,此報告結果僅對測試之樣品負責,同時此樣品僅保留90天。本報告未經本公司書面許可,不可部份複製。
This document is issued by the Company subject to its General Conditions of Service printed overleaf, available on request or accessible at www.sgs.com/terms and conditions.htm and, for electronic format documents, subject to Terms and Conditions for Electronic Documents at www.sgs.com/terms e-document.htm. Attention is drawn to the limitation of liability, indemnification and jurisdiction issues defined therein. Any holder of this document is advised that information contained hereon reflects the Company's findings at the time of its intervention only and within the limits of Client's instructions, if any. The Company's sole responsibility is to its Client and this document does not exonerate parties to a transaction from exercising all their rights and obligations under the transaction documents. This document cannot be reproduced except in full, without prior written approval of the Company. Any unauthorized alteration, forgery or falsification of the content or appearance of this document is unlawful and offenders may be prosecuted to the fullest extent of the law.

No.134,WuKungRoad,NewTaipeiIndustrialPark,WukuDistrict,NewTaipeiCity,Taiwan24803/新北市五股區新北產業園區五工路 134 號

t (886-2) 2299-3279

f (886-2) 2298-0488

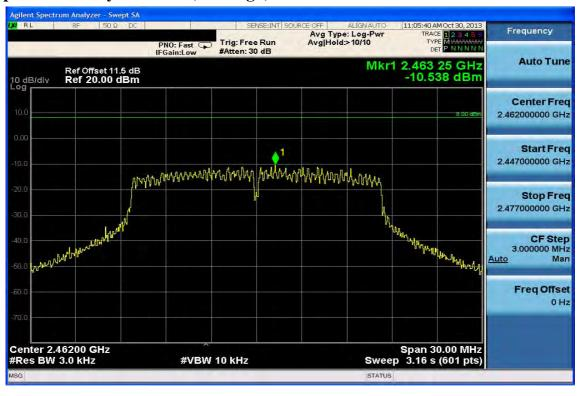
Report No.: E2/2013/A0006 **Issue Date: Nov. 18, 2013**

Page: 112 of 118

Power Spectral Density Test Plot (CH-Mid)



Power Spectral Density Test Plot (CH-High)



Unless otherwise stated the results shown in this test report refer only to the sample(s) tested and such sample(s) are retained for 90 days only.

除非另有說明,此報告結果僅對測試之樣品負責,同時此樣品僅保留90天。本報告未經本公司書面許可,不可部份複製。
This document is issued by the Company subject to its General Conditions of Service printed overleaf, available on request or accessible at www.sgs.com/terms_and_conditions.htm and, for electronic format documents, subject to Terms and Conditions for Electronic Documents at www.sgs.com/terms e-document.htm. Attention is drawn to the limitation of liability, indemnification and jurisdiction issues defined therein. Any holder of this document is advised that information contained hereon reflects the Company's findings at the time of its intervention only and within the limits of Client's instructions, if any. The Company's sole responsibility is to its Client and this document does not exonerate parties to a transaction from exercising all their rights and obligations under the transaction documents. This document cannot be reproduced except in full, without prior written approval of the Company. Any unauthorized alteration, forgery or falsification of the content or appearance of this document is unlawful and offenders may be prosecuted to the fullest extent of the law.

No.134,WuKungRoad,NewTaipeiIndustrialPark,WukuDistrict,NewTaipeiCity,Taiwan24803/新北市五股區新北產業園區五工路 134 號

台灣檢驗科技股份有限公司

t (886-2) 2299-3279

f (886-2) 2298-0488



Report No.: E2/2013/A0006 **Issue Date: Nov. 18, 2013**

Page: 113 of 118

802.11n 20M

Power Spectral Density Test Plot (CH-Low)



Power Spectral Density Test Plot (CH-Mid)



Unless otherwise stated the results shown in this test report refer only to the sample(s) tested and such sample(s) are retained for 90 days only. 除非另有說明,此報告結果僅對測試之樣品負責,同時此樣品僅保留90天。本報告未經本公司書面許可,不可部份複製。
This document is issued by the Company subject to its General Conditions of Service printed overleaf, available on request or accessible at www.sgs.com/terms and conditions.htm and, for elec-

tronic format documents, subject to Terms and Conditions for Electronic Documents at www.sgs.com/terms e-document.htm. Attention is drawn to the limitation of liability, indemnification and jurisdiction issues defined therein. Any holder of this document is advised that information contained hereon reflects the Company's findings at the time of its intervention only and within the limits of Client's instructions, if any. The Company's sole responsibility is to its Client and this document does not exonerate parties to a transaction from exercising all their rights and obligations under the transaction documents. This document cannot be reproduced except in full, without prior written approval of the Company. Any unauthorized alteration, forgery or falsification of the content or appearance of this document is unlawful and offenders may be prosecuted to the fullest extent of the law.

No.134,WuKungRoad,NewTaipeiIndustrialPark,WukuDistrict,NewTaipeiCity,Taiwan24803/新北市五股區新北產業園區五工路 134 號

台灣檢驗科技股份有限公司

t (886-2) 2299-3279

f (886-2) 2298-0488



Report No.: E2/2013/A0006 **Issue Date: Nov. 18, 2013**

Page: 114 of 118

Power Spectral Density Test Plot (CH-High)



Unless otherwise stated the results shown in this test report refer only to the sample(s) tested and such sample(s) are retained for 90 days only.
除非另有說明,此報告結果僅對測試之樣品負責,同時此樣品僅保留90天。本報告未經本公司書面許可,不可部份複製。
This document is issued by the Company subject to its General Conditions of Service printed overleaf, available on request or accessible at www.sgs.com/terms and conditions.htm and, for electronic format documents, subject to Terms and Conditions for Electronic Documents at www.sgs.com/terms e-document.htm. Attention is drawn to the limitation of liability, indemnification and jurisdiction issues defined therein. Any holder of this document is advised that information contained hereon reflects the Company's findings at the time of its intervention only and within the limits of the control of the contro Client's instructions, if any. The Company's sole responsibility is to its Client and this document does not exonerate parties to a transaction from exercising all their rights and obligations under the transaction documents. This document cannot be reproduced except in full, without prior written approval of the Company. Any unauthorized alteration, forgery or falsification of the content or appearance of this document is unlawful and offenders may be prosecuted to the fullest extent of the law.

No.134,WuKungRoad,NewTaipeiIndustrialPark,WukuDistrict,NewTaipeiCity,Taiwan24803/新北市五股區新北產業園區五工路 134 號 SGS Taiwan Ltd.

台灣檢驗科技股份有限公司

t (886-2) 2299-3279

f (886-2) 2298-0488



Report No.: E2/2013/A0006 **Issue Date: Nov. 18, 2013**

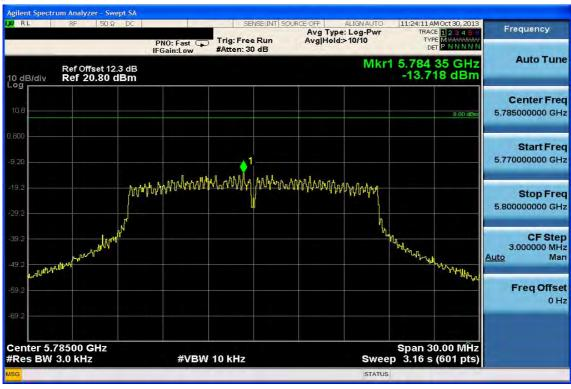
Page: 115 of 118

802.11a

Power Spectral Density Test Plot (CH-Low)



Power Spectral Density Test Plot (CH-Mid)



Unless otherwise stated the results shown in this test report refer only to the sample(s) tested and such sample(s) are retained for 90 days only. 除非另有說明,此報告結果僅對測試之樣品負責,同時此樣品僅保留90天。本報告未經本公司書面許可,不可部份複製。
This document is issued by the Company subject to its General Conditions of Service printed overleaf, available on request or accessible at www.sgs.com/terms and conditions.htm and, for electronic format documents, subject to Terms and Conditions for Electronic Documents at www.sgs.com/terms and conditions.htm and, for electronic format documents, subject to Terms and Conditions for Electronic Documents at www.sgs.com/terms and conditions.htm and, for electronic format documents, subject to Terms and Conditions for Electronic Documents at www.sgs.com/terms and conditions.htm and conditions.htm and conditions of Electronic Documents at www.sgs.com/terms and conditions.htm and conditions of Electronic Documents at www.sgs.com/terms and conditions.htm and conditions of Electronic Documents at www.sgs.com/terms and conditions.htm and conditions of Electronic Documents at www.sgs.com/terms and conditions of Electronic Documents at <a Client's instructions, if any. The Company's sole responsibility is to its Client and this document does not exonerate parties to a transaction from exercising all their rights and obligations under the transaction documents. This document cannot be reproduced except in full, without prior written approval of the Company. Any unauthorized alteration, forgery or falsification of the content or appearance of this document is unlawful and offenders may be prosecuted to the fullest extent of the law.

No.134,WuKungRoad,NewTaipeilndustrialPark,WukuDistrict,NewTaipeiCity,Taiwan24803/新北市五股區新北產業園區五工路 134 號

台灣檢驗科技股份有限公司

t (886-2) 2299-3279

f (886-2) 2298-0488



Report No.: E2/2013/A0006 **Issue Date: Nov. 18, 2013**

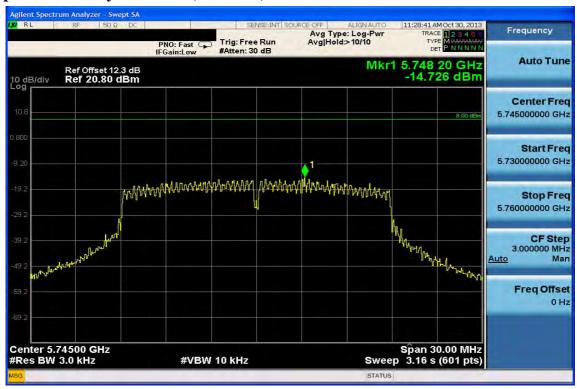
Page: 116 of 118

Power Spectral Density Test Plot (CH-High)



802.11n (5GHz)_20M

Power Spectral Density Test Plot (CH-Low)



t (886-2) 2299-3279

Unless otherwise stated the results shown in this test report refer only to the sample(s) tested and such sample(s) are retained for 90 days only. 除非另有說明,此報告結果僅對測試之樣品負責,同時此樣品僅保留90天。本報告未經本公司書面許可,不可部份複製。
This document is issued by the Company subject to its General Conditions of Service printed overleaf, available on request or accessible at www.sgs.com/terms and conditions.htm and, for electronic format documents, subject to Terms and Conditions for Electronic Documents at www.sgs.com/terms e-document.htm. Attention is drawn to the limitation of liability, indemnification and jurisdiction issues defined therein. Any holder of this document is advised that information contained hereon reflects the Company's findings at the time of its intervention only and within the limits of Client's instructions, if any. The Company's sole responsibility is to its Client and this document does not exonerate parties to a transaction from exercising all their rights and obligations under the transaction documents. This document cannot be reproduced except in full, without prior written approval of the Company. Any unauthorized alteration, forgery or falsification of the content or appearance of this document is unlawful and offenders may be prosecuted to the fullest extent of the law.

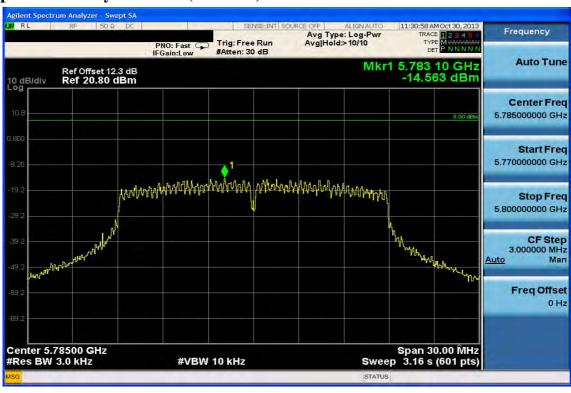
No.134,WuKungRoad,NewTaipeiIndustrialPark,WukuDistrict,NewTaipeiCity,Taiwan24803/新北市五股區新北產業園區五工路 134 號

f (886-2) 2298-0488

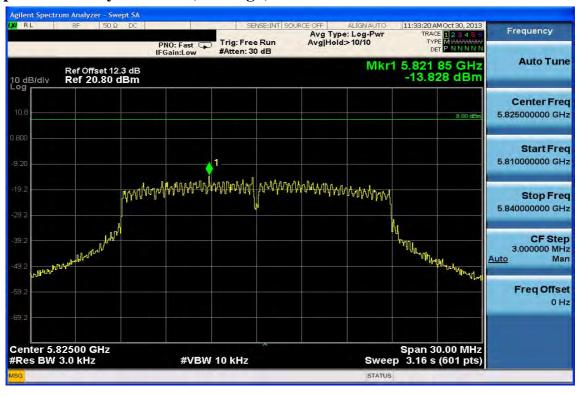
Report No.: E2/2013/A0006 **Issue Date: Nov. 18, 2013**

Page: 117 of 118

Power Spectral Density Test Plot (CH-Mid)



Power Spectral Density Test Plot (CH-High)



Unless otherwise stated the results shown in this test report refer only to the sample(s) tested and such sample(s) are retained for 90 days only.

除非另有說明,此報告結果僅對測試之樣品負責,同時此樣品僅保留90天。本報告未經本公司書面許可,不可部份複製。
This document is issued by the Company subject to its General Conditions of Service printed overleaf, available on request or accessible at www.sgs.com/terms_and_conditions.htm and, for electronic format documents, subject to Terms and Conditions for Electronic Documents at www.sgs.com/terms e-document.htm. Attention is drawn to the limitation of liability, indemnification and jurisdiction issues defined therein. Any holder of this document is advised that information contained hereon reflects the Company's findings at the time of its intervention only and within the limits of Client's instructions, if any. The Company's sole responsibility is to its Client and this document does not exonerate parties to a transaction from exercising all their rights and obligations under the transaction documents. This document cannot be reproduced except in full, without prior written approval of the Company. Any unauthorized alteration, forgery or falsification of the content or appearance of this document is unlawful and offenders may be prosecuted to the fullest extent of the law.

No.134,WuKungRoad,NewTaipeiIndustrialPark,WukuDistrict,NewTaipeiCity,Taiwan24803/新北市五股區新北產業園區五工路 134 號

台灣檢驗科技股份有限公司

t (886-2) 2299-3279

f (886-2) 2298-0488



Report No.: E2/2013/A0006 **Issue Date: Nov. 18, 2013**

Page: 118 of 118

12 ANTENNA REQUIREMENT

12.1 Standard Applicable:

For intentional device, according to §15.203, an intentional radiator shall be designed to ensure that no antenna other than furnished by the responsible party shall be used with the device.

12.2 Antenna Connected Construction:

The directional gains of antenna used for transmitting is 3.05dBi for 2.4GHz, 3.33dBi for 5725-5850 MHz. In addition, the antenna connector is designed with unique type RF connector and no consideration of replacement. Please see EUT photo and antenna spec. for details.

~ End of Report ~

Unless otherwise stated the results shown in this test report refer only to the sample(s) tested and such sample(s) are retained for 90 days only.

除非另有說明,此報告結果僅對測試之樣品負責,同時此樣品僅保留90天。本報告未經本公司書面許可,不可部份複製。
This document is issued by the Company subject to its General Conditions of Service printed overleaf, available on request or accessible at www.sgs.com/terms_and_conditions.htm and, for electronic format documents, subject to Terms and Conditions for Electronic Documents at www.sgs.com/terms-e-document.htm. Attention is drawn to the limitation of liability, indemnification and jurisdiction issues defined therein. Any holder of this document is advised that information contained hereon reflects the Company's findings at the time of its intervention only and within the limits of Client's instructions, if any. The Company's sole responsibility is to its Client and this document does not exonerate parties to a transaction from exercising all their rights and obligations under the transaction documents. This document cannot be reproduced except in full, without prior written approval of the Company. Any unauthorized alteration, forgery or falsification of the content or appearance of this document is unlawful and offenders may be prosecuted to the fullest extent of the law

台灣檢驗科技股份有限公司 | t (886-2) 2299-3279

SGS Taiwan Ltd.

f (886-2) 2298-0488

No.134,WuKungRoad,NewTaipeiIndustrialPark,WukuDistrict,NewTaipeiCity,Taiwan24803/新北市五股區新北產業園區五工路 134 號 www.tw.sqs.com