

Appendix A. Test Photos

FCC ID: HDCWLAN194XF2 Page No. : A1 of A6






1. Photographs of Conducted Emissions Test Configuration



FRONT VIEW



REAR VIEW

FCC ID: HDCWLAN194XF2 Page No. : A2 of A6





2. Photographs of Radiated Emissions Test Configuration

Test Configuration: 9kHz ~30MHz

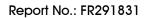


FRONT VIEW




REAR VIEW

FCC ID: HDCWLAN194XF2 Page No. : A3 of A6





Test Configuration: 30MHz~1GHz

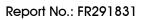


FRONT VIEW




REAR VIEW

FCC ID: HDCWLAN194XF2 Page No. : A4 of A6





Test Configuration: Above 1GHz



FRONT VIEW




REAR VIEW

FCC ID: HDCWLAN194XF2 Page No. : A5 of A6







FRONT VIEW

FCC ID: HDCWLAN194XF2 Page No. : A6 of A6