FCC Part15C & 15E Test Setup Photo

Description: Front View of Conducted Emission Test Setup




Description: Back View of Conducted Emission Test Setup






Description: Radiated Spurious Emission Test Setup for 9kHz ~ 30MHz


Description: Radiated Spurious Emission Test Setup for 30MHz ~ 1GHz






Description: Radiated Spurious Emission Test Setup for 1GHz ~ 18GHz

Description: Radiated Spurious Emission Test Setup for 18GHz ~ 40GHz




Description: DFS Test Setup

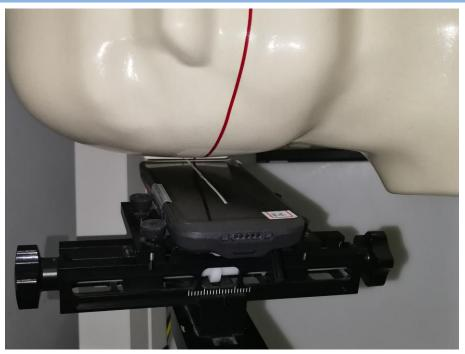


ANNEX E SAR TEST SETUP PHOTOS


Right Head Cheek



Right Head Tilt (15 $^{\circ}$)



Left Head Cheek



Left Head Tilt (15 $^{\circ}$)



Back Side (0mm) Body-worn





Left Edge (0mm) Body-worn







Back Side (10mm) Extremity



Front Side (10mm) Extremity



Left Edge (10mm) Extremity

Top Edge (10mm) Extremity

