

7. EMC TEST SETUP PHOTOGRAPHS OF THE TEST CONFIGURATION

CONDUCTED EMISSION TEST TEST MODE A








TEST MODE B







RADIATED EMISSION TEST TEST MODE A








TEST MODE B







TEST MODE C








SAR Test Setup Photos

BLUETOOTH ANTENNA:






FCC ID: H9PMC7090



WIRELESS LAN ANTENNA: MAIN ANTENNA








AUXILIARY ANTENNA







DESCRIPTION OF ASSESSMENT POSITION

A. RIGHT HEAD POSITION:



B. LEFT HEAD POSITION:



FCC ID: H9PMC7090



C. BODY POSITION:

The front of the EUT with belt clip, contacted to the flat phantom with 0mm separation distance.

