Photo Documentation



Page 1 of 4

Product: UNOnext Indoor Air Quality Monitor

Type Identification: UNO-C07X011

Photographs of the Test Set-Up

Photograph 1: Set-up for Spurious Emissions (Front View 1)



Photograph 2: Set-up for Spurious Emissions (Front View 2)



Photo Documentation




Page 2 of 4

Product:

UNOnext Indoor Air Quality Monitor

Type Identification: UNO-C07X011

Photograph 3: Set-up for Spurious Emissions (Back View 1)



Photograph 4: Set-up for Spurious Emissions (Back View 2)




Photo Documentation




Page 3 of 4

Product:

UNOnext Indoor Air Quality Monitor

Type Identification: UNO-C07X011

Photograph 5: Set-up for Spurious Emissions (Back View 3)



Photograph 6: Set-up for Spurious Emissions (Back View 4)




Photo Documentation



Page 4 of 4

Product:

UNOnext Indoor Air Quality Monitor n: UNO-C07X011

Type Identification:

Photograph 7: Set-up for AC Mains (Front View)



Photograph 8: Set-up for AC Mains (Back View)

