


Photographs module 20071484300

Internal

PHOTOGRAPH 1: - STEAM TRAP MANAGEMENT SYSTEM, MODEL TM6, INSIDE VIEW 1	2
PHOTOGRAPH 2: - STEAM TRAP MANAGEMENT SYSTEM, MODEL TM6, INSIDE VIEW 2	3
PHOTOGRAPH 3: - STEAM TRAP MANAGEMENT SYSTEM, MODEL TM6, INSIDE VIEW 3	4
PHOTOGRAPH 4: - STEAM TRAP MANAGEMENT SYSTEM, MODEL TM6, RFID PCB, TOP VIEW	5
PHOTOGRAPH 5: - STEAM TRAP MANAGEMENT SYSTEM, MODEL TM6, RFID PCB, REAR VIEW	6
PHOTOGRAPH 6: - STEAM TRAP MANAGEMENT SYSTEM, MODEL TM6, RFID PCB INCL. ANTENNA	7
PHOTOGRAPH 7: - STEAM TRAP MANAGEMENT SYSTEM, MODEL TM6, RFID ANTENNA, TOP VIEW	8
PHOTOGRAPH 8: - STEAM TRAP MANAGEMENT SYSTEM, MODEL TM6, RFID ANTENNA, REAR VIEW	9
PHOTOGRAPH 9: - STEAM TRAP MANAGEMENT SYSTEM, MODEL TM6, MAIN PCB, TOP VIEW	10
PHOTOGRAPH 10: - STEAM TRAP MANAGEMENT SYSTEM, MODEL TM6, MAIN PCB, REAR VIEW	11


Page: 2 of 11 Report number: 20071484300

Photograph 1: - Steam Trap Management System, model TM6, inside view 1




Page: 3 of 11 Report number: 20071484300

Photograph 2: - Steam Trap Management System, model TM6, inside view 2




Page: 4 of 11 Report number: 20071484300

Photograph 3: - Steam Trap Management System, model TM6, inside view 3




Page: 5 of 11 Report number: 20071484300

Photograph 4: - Steam Trap Management System, model TM6, RFID PCB, top view




Page: 6 of 11 Report number: 20071484300

Photograph 5: - Steam Trap Management System, model TM6, RFID PCB, rear view




Page: 7 of 11 Report number: 20071484300

Photograph 6: - Steam Trap Management System, model TM6, RFID PCB incl. antenna




Page: 8 of 11 Report number: 20071484300

Photograph 7: - Steam Trap Management System, model TM6, RFID antenna, top view




Page: 9 of 11 Report number: 20071484300

Photograph 8: - Steam Trap Management System, model TM6, RFID antenna, rear view



Page: 10 of 11 Report number: 20071484300

Photograph 9: - Steam Trap Management System, model TM6, main PCB, top view



Page: 11 of 11 Report number: 20071484300

Photograph 10: - Steam Trap Management System, model TM6, main PCB, rear view

