




Top

Bottom



Front With Control Panel Open



Front




Right Side



Back




Left Side



All System Components



Camera Assembly



Ant/Splitter Assembly

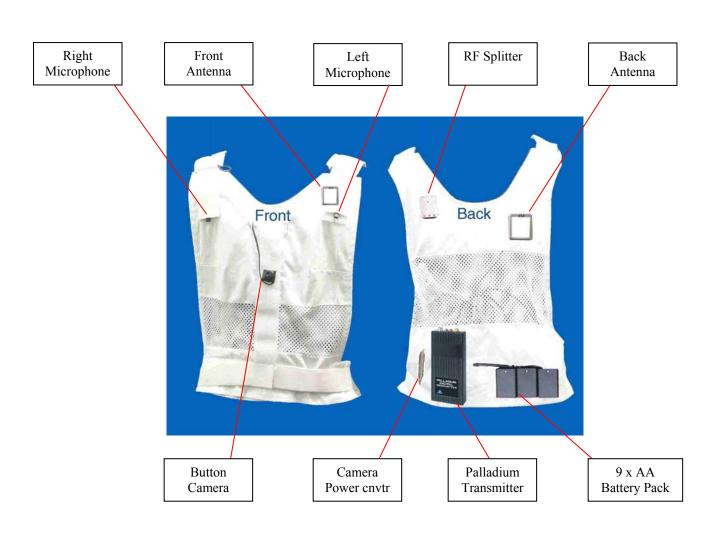


9 x AA Battery Assembly





Front and Back of Vidivest per recommended installation



Front and Back of Vidivest showing approximate placement of components