## **INSTRUCTIONS**

**Congratulations!** You are the proud owner of a Gemmy LED Light Rod Christmas Tree. Please read over the directions carefully before using your LED Light Rod Christmas Tree.

#### **CAUTION**

CAUTION: DO NOT place children, animals or other objects inside or on your LED Light Rod Christmas Tree.

CAUTION: Do not attempt to assemble or operate your LED Light Rod
Christmas Tree during unusually strong winds. If it becomes
too windy for safe operation, please disassemble your LED
Light Rod Christmas Tree and bring indoors until conditions
improve.

**CAUTION:** Operation of your LED Light Rod Christmas Tree during extreme weather conditions is not recommended.

#### **WARNING**

**SAFETY WARNING:** Remove all plastic fasteners and tags. These are part of the packaging and should be discarded.

This item is not a toy and should be used for decorative purposes only.

### IMPORTANT SAFETY INSTRUCTIONS FOR OUTDOOR TRANSFORMER

When using electrical products, basic precautions should always be practiced including the following:

# READ AND FOLLOW ALL SAFETY INSTRUCTIONS

- 1. Read and follow all instructions that are on the product or provided with the product.
- 2. For a cord-connected or direct plug-in power unit, do not use an extension cord
- 3. Reference the National Electrical Code, ANSI/NFPA 70, specifically for the installation of wiring and clearances from power and lighting conductors
- 4. Installation work and electrical wiring must be done by qualified person(s) in accordance with all applicable codes and standards, including firerated construction.
- 5. For a cord-connected or direct plug-in power unit, do not install or use within 10 feet of a pool.
- 6. For a cord-connected or direct plug-in unit, do not use in a bathroom.
- 7. **WARNING:** Risk of Electric Shock. When used outdoors, install only to a covered Class A GFCI protected receptacle that is weatherproof with the power unit connected to the receptacle. If one is not provided, contact a qualified electrician for proper installation. Ensure that the power unit and cord do not interfere with completely closing the receptacle cover.
- 8. **WARNING:** Risk of Fire. Installation involves special wiring methods to run wiring through a building structure. Consult a qualified electrician.
- 9. Adults Note: Periodically examine this product for damage to the cord, housing or other parts that may result in the risk of fire, electric shock or injury. If the product is damaged, do not use it.

#### **WARNING**

- 1. This is not a toy, keep away from children.
- 2. If the supply cord or wires are damaged, it must be replaced by the manufacturer, its service agent, or similarly qualified persons in order to avoid a hazard.

## SAVE THESE INSTRUCTIONS CONTENTS

This manual contains important, safety and operating instructions for power units

LED Light Rod Tree (collapsed)

1 piece
Stakes

5 pieces
UL Listed Outdoor Adapter

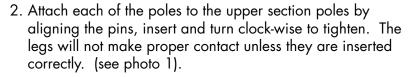
1 piece

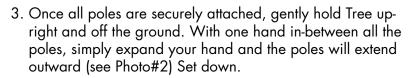
Input: 120V ~ 60Hz Output: 4.5V==3.33A

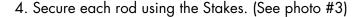
Assembly Time: Approximate 10 minutes.

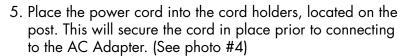
### ASSEMBLY INSTRUCTIONS

 Remove contents from packaging. Lay out in a clear and flat area.









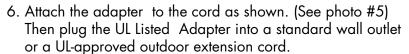




photo 1



photo 2



photo 3



photo 4



photo 5

#### **DISASSEMBLY**

## TROUBLE SHOOTING CHECKLIST

#### FREQUENTLY ASKED QUESTIONS (FAQS)

- 1. Remove stakes from ground.
- 2. Lift up on tree rod and place back in its original box.

If your LED Light Rod Christmas Tree is not lighting up, the problem may be:

- 1. The power source is disabled.
- 2. The Power Cord may be unplugged.
- 3. The Poles are not assembled securely.

#### 1. Can I leave my LED Light Rod Christmas Tree running overnight?

We recommend that you turn off while unattended. Under normal conditions, extended use beyond 8 hours will not damage your LED Light Rod Christmas Tree.

#### 2. How can I clean my LED Light Rod Christmas Tree?

Wipe clean with a damp cloth and allow to dry before storing away. Use mild detergent if necessary.

- 3. How much electricity does a LED Light Rod Christmas Tree consume? Please reference the label attached to the Adapter.
- 4. What is the best way to store my LED Light Rod Christmas Tree?
  Store dry in a bag, box or other storage container and keep in a cool, dry location.

#### 5. What if it is raining or snowing? Will this affect my LED Light Rod Christmas Tree?

Operation of your LED Light Rod Christmas Tree during light weather conditions, such as a gentle rain or snowfall is fine. However, operation of during extreme weather conditions, such as heavy snow, rain or windstorms is not recommended.

#### THESE INSTRUCTIONS ARE FOR THESE ITEMS: 39914

#### FCC STATEMENT

This device complies with Part 15 of the FCC Rules. Operation is subject to the following two conditions:

1. This device may not cause harmful interference, and 2. This device must accept any interference received, including interference that may cause undesired operation.

Note: This equipment has been tested and found to comply with the limits for a Class B digital device, pursuant to part 15 of the FCC Rules. These limits are designed to provide reasonable protection against harmful interference in a residential installation. This equipment generates, uses and can radiate radio frequency energy and, if not installed and used in accordance with the instructions, may cause harmful interference to radio communications. However, there is no guarantee that interference will not occur in a particular installation. If this equipment does cause harmful interference to radio or television reception, which can be determined by turning the equipment off and on, the user is encouraged to try to correct the interference by one or more of the following measures:

- —Reorient or relocate the receiving antenna.
- —Increase the separation between the equipment and receiver.
- —Connect the equipment into an outlet on a circuit different from that to which the receiver is connected.
- —Consult the dealer or an experienced radio/TV technician for help.

Caution: Any changes or modifications not expressly approved by the party responsible for compliance could void the user's authority to operate this equipment.