

Appendix F. FCC 3G SAR Measurement Procedures

Conducted Output Power:

The EUT was tested according to the requirements of the FCC 3G procedures and the TS 34.121. The EUT's WCDMA and HSPA function is Release 7 version supporting HSDPA Category 10, and HSUPA Category 6. A detailed analysis of the output power for all WCDMA, HSPDA, and HSPA (HSUPA & HSDPA) modes is provided in the tables below. According to the FCC 3G procedures, handsets with both HSDPA and HSUPA should be tested according to Release 7 HSPA test procedures, and the function. Device was tested according to procedure KDB941225 - section Release 7 HSPA Data Devices as documented/evaluated in the following table.

WCDMA SAR Test mode - Conducted Power										
		C	ell band (85	0)	PCS band (1900)					
Mode	Setup	CH4132	CH4182	CH4233	CH9262	CH9400	CH9538			
	Setup	826.4	836.4	846.6	1852.4	1880.0	1907.6			
		(MHz)	(MHz)	(MHz)	(MHz)	(MHz)	(MHz)			
WCDMA	RMC 12.2Kbps	23.67	24.20	23.87	24.44	23.40	24.25			
	Subtest 1	23.45	23.61	23.15	23.48	23.42	23.39			
HSDPA	Subtest 2	23.57	23.70	23.34	23.74	23.46	23.65			
ПЭРРА	Subtest 3	22.65	22.90	22.47	23.01	22.84	23.38			
	Subtest 4	23.00	23.27	22.59	23.07	23.02	23.09			
	Subtest 1	23.11	22.88	23.07	22.62	22.51	22.47			
	Subtest 2	21.84	21.88	21.68	22.20	21.85	22.04			
HSUPA	Subtest 3	22.01	22.39	22.40	21.85	21.80	21.85			
	Subtest 4	22.35	22.20	21.64	21.97	21.90	21.67			
	Subtest 5	22.81	23.16	22.81	22.11	23.17	22.34			

WCDMA SAR Test mode - Conducted Power									
		AWS band (1700)							
Mode	Setup	CH1312	CH1413	CH1513					
Wiode	Setup	1712.4	1732.6	1752.6					
		(MHz)	(MHz)	(MHz)					
WCDMA	RMC 12.2Kbps	22.94	24.08	23.86					
	Subtest 1	22.83	24.04	24.00					
HSDPA	Subtest 2	22.92	23.99	23.82					
ПЭДРА	Subtest 3	22.23	23.37	23.45					
	Subtest 4	23.51	23.27	22.56					
	Subtest 1	22.54	23.24	23.34					
	Subtest 2	22.07	22.27	21.93					
HSUPA	Subtest 3	22.12	22.64	22.45					
	Subtest 4	21.89	22.29	22.23					
	Subtest 5	22.89	23.41	23.40					

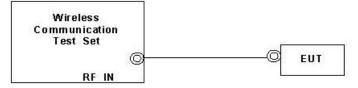
SPORTON INTERNATIONAL INC.

TEL: 886-3-327-3456 FAX: 886-3-328-4978 FCC ID: GM37515UA IC: 2739D-7515UA Page Number : F1 of F8
Report Issued Date : Jul. 04, 2011
Report Version : Rev. 01

FCC/IC SAR Test Report

WCDMA Setup Configuration:

- a. The EUT was connected to Base Station referred to the drawing of Setup Configuration.
- b. The RF path losses were compensated into the measurements.
- c. A call was established between EUT and Base Station with following setting
 - i. Data rates: Varied from RMC 12.2Kbps
 - ii. RMC Test Loop = Loop Mode 1
 - iii. Power Ctrl Mode = All Up bits
- d. The transmitted maximum output power was recorded.



Setup Configuration

SPORTON INTERNATIONAL INC.

TEL: 886-3-327-3456 FAX: 886-3-328-4978 FCC ID: GM37515UA IC: 2739D-7515UA Page Number : F2 of F8
Report Issued Date : Jul. 04, 2011
Report Version : Rev. 01

HSDPA Setup Configuration:

a. The EUT was connected to Base Station referred to the drawing of Setup Configuration.

Report No.: FA140905A

: F3 of F8

: Rev. 01

Report Issued Date: Jul. 04, 2011

Page Number

Report Version

- b. The RF path losses were compensated into the measurements.
- c. A call was established between EUT and Base Station with following setting:
 - i. Set Gain Factors (β_c and β_d) and parameters were set according to each
 - ii. Specific sub-test in the following table, C10.1.4, quoted from the TS 34.121
 - iii. Set RMC12.2Kbps + HSDPA mode.
 - iv. Set Cell Power = -86 dBm
 - v. Set HS-DSCH Configuration Type to FRC (H-set 1, QPSK)
 - vi. Select HSDPA Uplink Parameters
 - vii. Set DeltaACK, DeltaNACK and DeltaCQI = 8
 - viii. Set Ack-Nack Repetition Factor to 3
 - ix. Set CQI Feedback Cycle (k) to 4 ms
 - x. Set CQI Repetition Factor to 2
 - xi. Power Ctrl Mode = All Up bits
- d. The transmitted maximum output power was recorded.

Table C.10.1.4: β values for transmitter characteristics tests with HS-DPCCH

Sub-test	βς	β _d	β _d (SF)	βc/βd	βнs (Note1, Note 2)	CM (dB) (Note 3)	MPR (dB) (Note 3)
1	2/15	15/15	64	2/15	4/15	0.0	0.0
2	12/15 (Note 4)	15/15 (Note 4)	64	12/15 (Note 4)	24/15	1.0	0.0
3	15/15	8/15	64	15/8	30/15	1.5	0.5
4	15/15	4/15	64	15/4	30/15	1.5	0.5

Note 1: Δ_{ACK} , Δ_{NACK} and Δ_{CQI} = 30/15 with β_{hs} = 30/15 * β_c .

Note 2: For the HS-DPCCH power mask requirement test in clause 5.2C, 5.7A, and the Error Vector Magnitude (EVM) with HS-DPCCH test in clause 5.13.1A, and HSDPA EVM with phase discontinuity in clause 5.13.1AA, Δ_{ACK} and Δ_{NACK} = 30/15 with β_{hs} = 30/15 * β_c , and Δ_{CQI} = 24/15 with β_{hs} = 24/15 * β_c .

Note 3: CM = 1 for β_c/β_d =12/15, $\beta_h s/\beta_c$ =24/15. For all other combinations of DPDCH, DPCCH and HS-DPCCH the MPR is based on the relative CM difference. This is applicable for only UEs that

support HSDPA in release 6 and later releases.

Note 4: For subtest 2 the β_c/β_d ratio of 12/15 for the TFC during the measurement period (TF1, TF0) is achieved by setting the signalled gain factors for the reference TFC (TF1, TF1) to β_c = 11/15 and β_d

Setup Configuration

SPORTON INTERNATIONAL INC.

TEL: 886-3-327-3456 FAX: 886-3-328-4978 FCC ID: GM37515UA IC: 2739D-7515UA

FCC/IC SAR Test Report

HSPA (HSUPA & HSPDA) Setup Configuration:

- a. The EUT was connected to Base Station referred to the drawing of Setup Configuration.
- b. The RF path losses were compensated into the measurements.
- c. A call was established between EUT and Base Station with following setting *:
 - i. Call Configs = 5.2B, 5.9B, 5.10B, and 5.13.2B with QPSK
 - ii. Set the Gain Factors (β_c and β_d) and parameters (AG Index) were set according to each specific sub-test in the following table, C11.1.3, quoted from the TS 34.121
 - iii. Set Cell Power = -86 dBm
 - iv. Set Channel Type = 12.2k + HSPA
 - v. Set UE Target Power
 - vi. Power Ctrl Mode= Alternating bits
 - vii. Set and observe the E-TFCI
 - viii. Confirm that E-TFCI is equal to the target E-TFCI of 75 for sub-test 1, and other subtest's E-TFCI
- d. The transmitted maximum output power was recorded.
 Table C.11.1.3: β values for transmitter characteristics tests with HS-DPCCH and E-DCH

Sub- test	βε	βd	β _d (SF)	βc/βd	βнs (Note1)	βec	β _{ed} (Note 5) (Note 6)	β _{ed} (SF)	β _{ed} (Codes)	CM (dB) (Note 2)	MPR (dB) (Note 2)	AG Index (Note 6)	E- TFCI
1	11/15 (Note 3)	15/15 (Note 3)	64	11/15 (Note 3)	22/15	209/2 25	1309/225	4	1	1.0	0.0	20	75
2	6/15	15/15	64	6/15	12/15	12/15	94/75	4	1	3.0	2.0	12	67
3	15/15	9/15	64	15/9	30/15	30/15	β _{ed} 1: 47/15 β _{ed} 2: 47/15	4 4	2	2.0	1.0	15	92
4	2/15	15/15	64	2/15	4/15	2/15	56/75	4	1	3.0	2.0	17	71
5	15/15 (Note 4)	15/15 (Note 4)	64	15/15 (Note 4)	30/15	24/15	134/15	4	1	1.0	0.0	21	81

- Note 1: Δ_{ACK} , Δ_{NACK} and Δ_{CQI} = 30/15 with β_{hs} = 30/15 * β_c .
- Note 2: CM = 1 for β_c/β_d =12/15, $\beta_h s/\beta_c$ =24/15. For all other combinations of DPDCH, DPCCH, HS- DPCCH, E-DPDCH and E-DPCCH the MPR is based on the relative CM difference.
- Note 3: For subtest 1 the β_c/β_d ratio of 11/15 for the TFC during the measurement period (TF1, TF0) is achieved by setting the signalled gain factors for the reference TFC (TF1, TF1) to β_c = 10/15 and β_d = 15/15.
- Note 4: For subtest 5 the β_c/β_d ratio of 15/15 for the TFC during the measurement period (TF1, TF0) is achieved by setting the signalled gain factors for the reference TFC (TF1, TF1) to β_c = 14/15 and β_d = 15/15.
- Note 5: In case of testing by UE using E-DPDCH Physical Layer category 1, Sub-test 3 is omitted according to TS25.306 Table 5.1g.
- Note 6: β_{ed} can not be set directly, it is set by Absolute Grant Value.

Setup Configuration

Note: For details settings in the Agilent 8960 test equipment, please refer to the user guide "HSUPA Measurement Guide with 8960 V7.5.0 Release 7 (2007-06) Ver.: v.02.18"

SPORTON INTERNATIONAL INC.

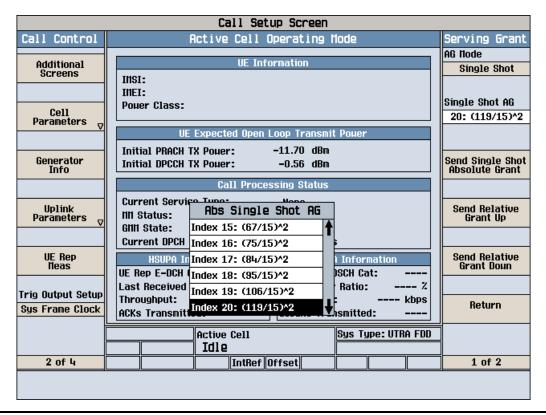
TEL: 886-3-327-3456 FAX: 886-3-328-4978 FCC ID: GM37515UA IC: 2739D-7515UA Page Number : F4 of F8
Report Issued Date : Jul. 04, 2011

Report No.: FA140905A

Report Version : Rev. 01

Call Setup Screen Call Control Active Cell Operating Mode Call Parms Cell Pouer **UE Information** Channel (UARFCN) Info -86.00 IHSI: dBm/3.84 HHz THET: Channel Type Pouer Class: Cell Parameters 12.2k + HSPA UE Expected Open Loop Transmit Pouer -11.70 dBm Paging Service Initial PRACH TX Pouer: Generator Info Initial DPCCH TX Pouer: -0.56 dBm **RB Test flode** Uplink Parameters Value PRACH Preambles Uplink Parameters HSPA Parameters PRACH Ramping Cycles(MMAX) 000000000001 Available Subchannels (Bit Mask) Uplink DPCH Scrambling Code UE Rep Neas 34.121 Preset Call Configs Uplink DPCH Bc/Bd Control Manual Manual Uplink DPCH Bc 11 Manual Uplink DPCH Bd 15 Close Henu Channel (UARFCN) Parms Maximum Uplink Transmit Pouer Level 21 dBm Active Cell Sys Type: UTRA FDD Idle 2 of 4 IntRef Offset 1 of 3

Example for HSPA Subtest 1, and other subtests following table, C11.1.3 (Gain Factors (β_c = 11 and β_d = 15))



SPORTON INTERNATIONAL INC.

TEL: 886-3-327-3456 FAX: 886-3-328-4978 FCC ID: GM37515UA IC: 2739D-7515UA Page Number : F5 of F8
Report Issued Date : Jul. 04, 2011
Report Version : Rev. 01



FCC SAR Test Report

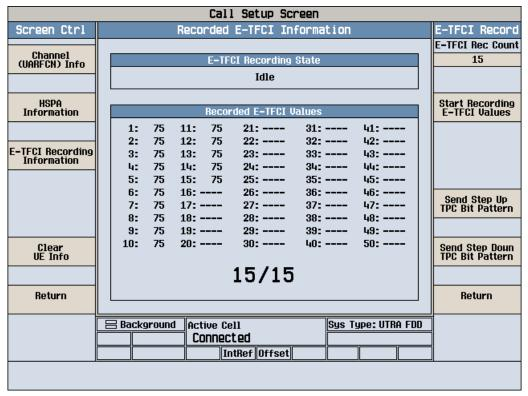
Example: AG - Index = 20 for HSPA subtest 1

Report No.: FAxxxxxx

SPORTON INTERNATIONAL INC. Page Number

: F6 of F8 Report Issued Date : mm. dd, yyyy TEL: 886-3-327-3456 FAX: 886-3-328-4978 Report Version : Rev. 01

FCC ID :



Example: Confirm that E-TFCI is equal to the target E-TFCI of 75 for sub-test 1

TEL: 886-3-327-3456 FAX: 886-3-328-4978 FCC ID: GM37515UA IC: 2739D-7515UA Page Number : F7 of F8
Report Issued Date : Jul. 04, 2011
Report Version : Rev. 01



FCC/IC SAR Test Report

Reference:

- [1] 941225 D01 SAR test for 3G devices v02, SAR Measurement Procedures for 3G Devices CDMA 2000/Ev-Do/WCDMA/HSDPA/HSPA Oct. 2007 Laboratory Division Office of Engineering and Technology Federal Communications Commission
- [2.] TS 34.121 Universal Mobile Telecommunications System (UMTS); Terminal Conformance Specification, Radio Transmission and Reception (FDD)
- [3.] HSUPA Measurement Guide with 8960 V7.5.0 Release 7 (2007-06) Ver.: v.02.18

TEL: 886-3-327-3456 FAX: 886-3-328-4978 FCC ID: GM37515UA IC: 2739D-7515UA Page Number : F8 of F8
Report Issued Date : Jul. 04, 2011
Report Version : Rev. 01