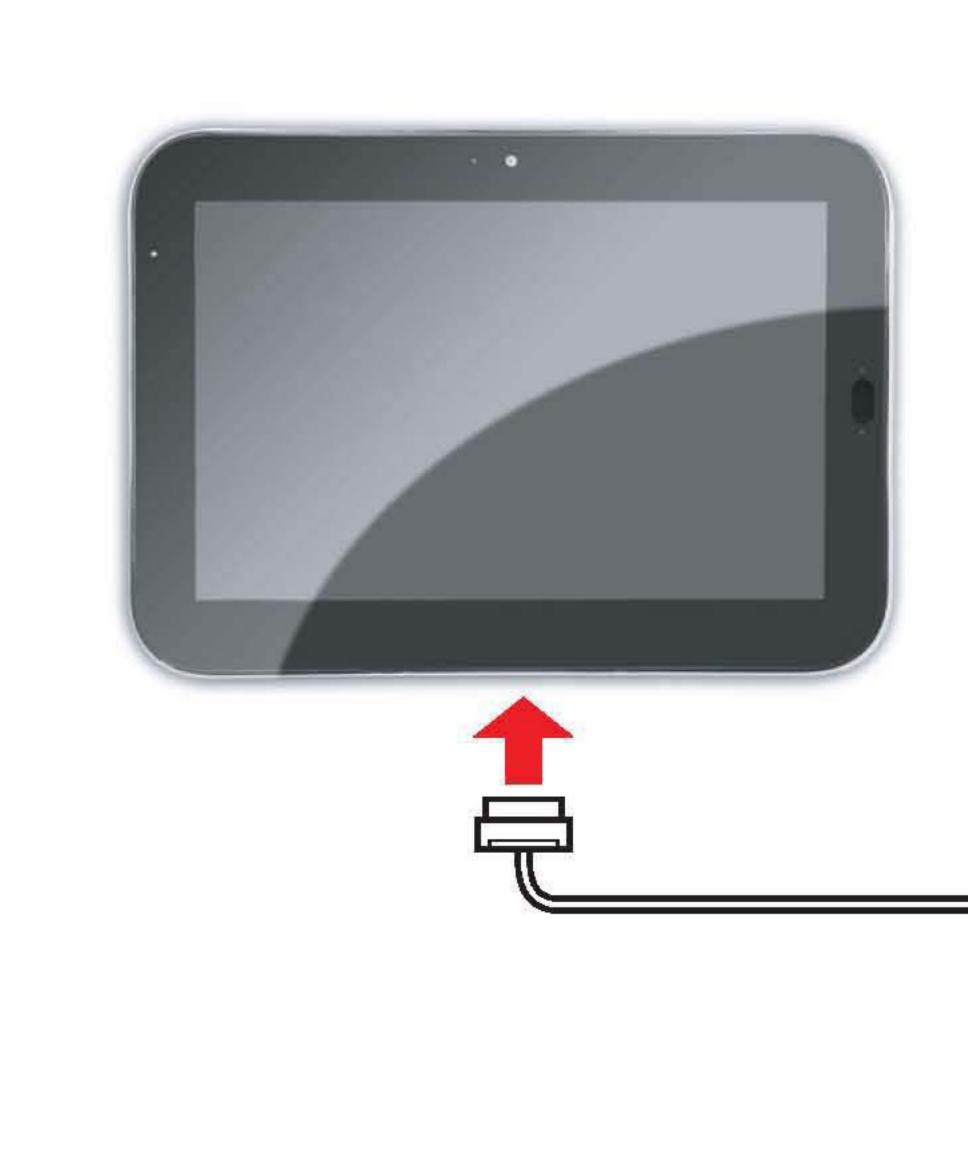
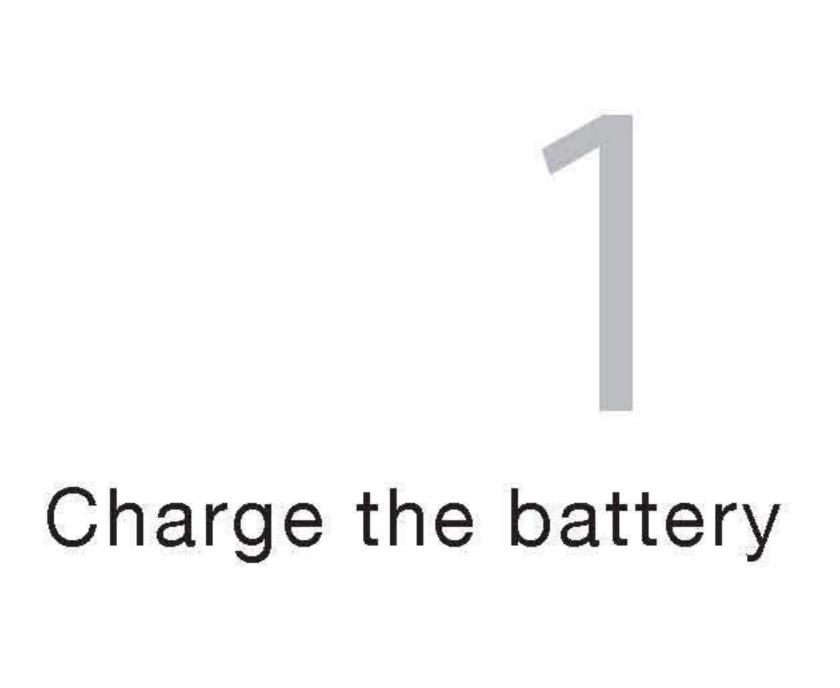


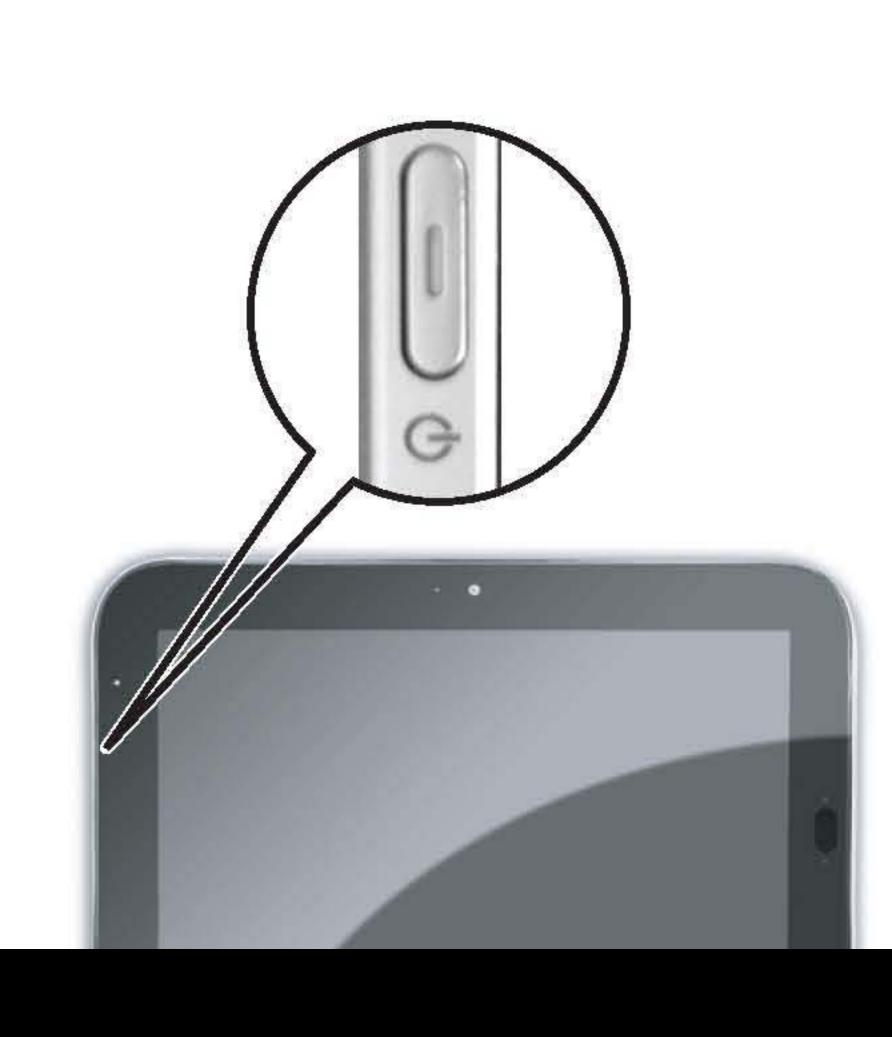
Model Name: Skylight slate	Machine
Form Factor	
Size	262.5mm x 187.5mm x 1
Weight	760 g (WIFI/Leather housing/ 770 g (WIFI/Painted housing/
System	
Platform	Qualcomm Snapdragon 865
Memory	PC DDR2 1GB
LCD	10.1" HD LED (1280 x 800 Wid
Integrated Camera	2.0 mega pixel cam
Battery	27 Wh, 2-cell Li-polymer
Operating System	
	Lenovo OS (Android 2.2) s
Ports	
	3.5 mm earphone x Tablet-Dock connec
Communication	
	Wifi Bluetooth
Peripherals	
	Bluetooth headset and mi
Others	
	Multi-touch (4-finger touch) Built-in microphor Stereophonic loudspeak

Stereophonic loudspeakers x 2 Gravity sensor (3-axis compass supported)

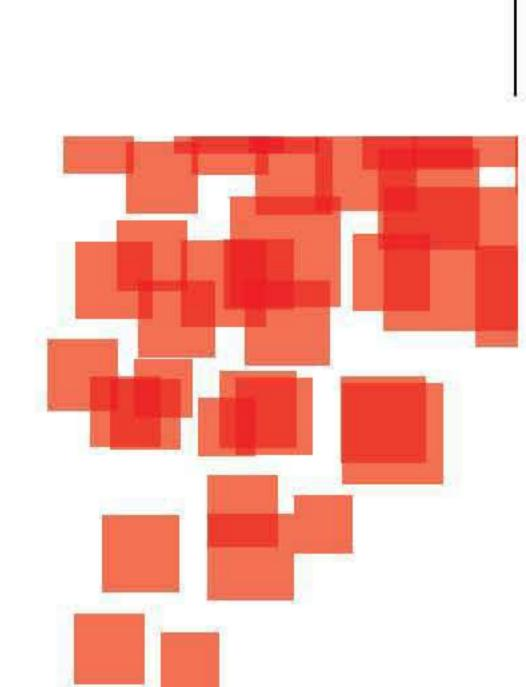
## Initial Setup Procedure











### ne Type: 20082/4386

12.9mm g/With battery) g/With battery)

650A Platform

idescreen view) nera er battery

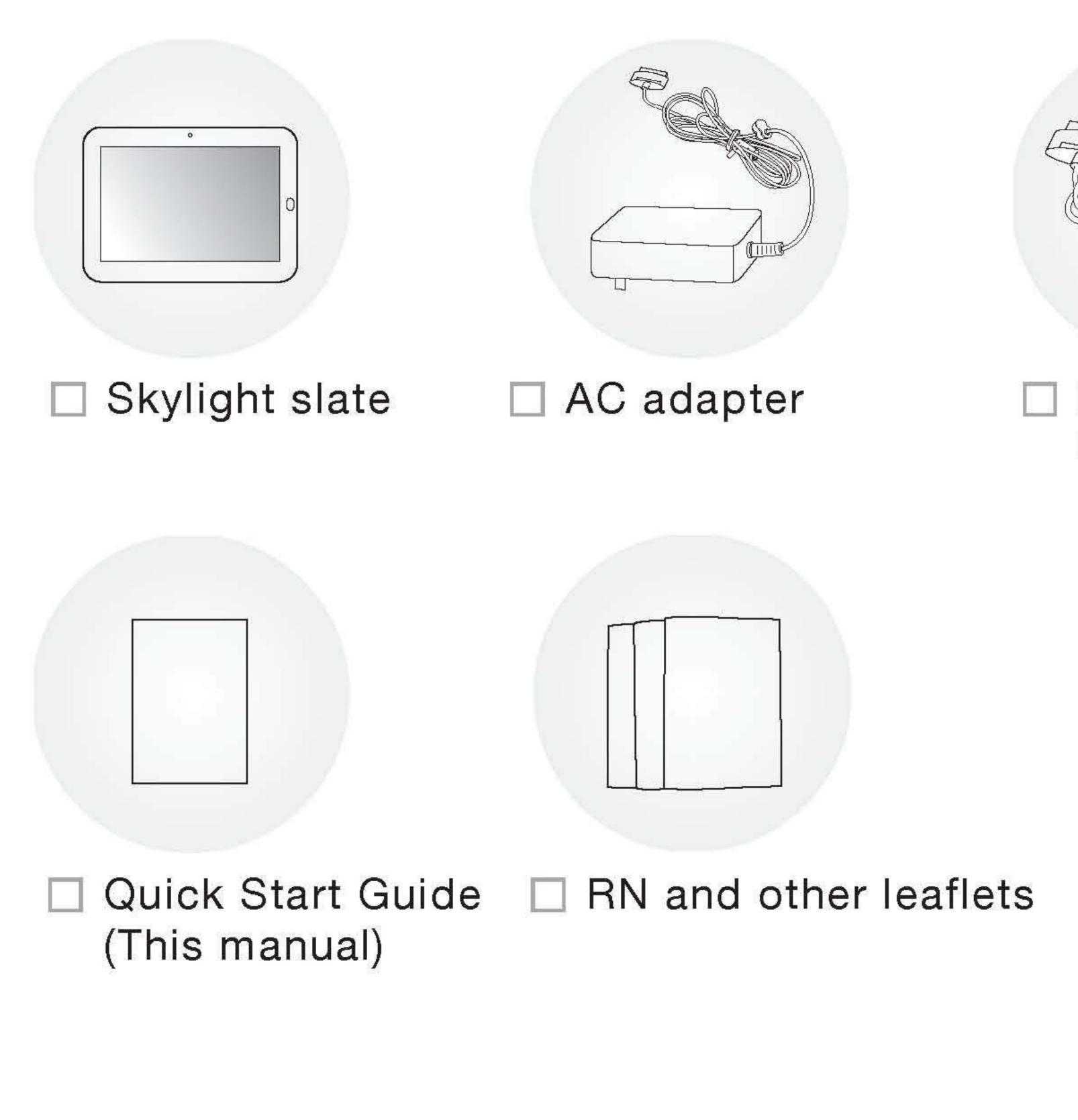
\ supported

x 1 ector

nicrophone

n) supported

# Unpack (and check the components)




**7** Some models may contain items that are not listed. If any item is missing or damaged, please contact your retailer.

\* Lenovo is trademarks or registered trademarks of Lenovo in the United States, other countries, or both.

SISO is a trademark of SRS Labs, Inc. TruMedia™ technology is incorporated under license from SRS Labs, Inc. This [Company Product] contains Adobe® Reader® Mobile software under license from Adobe Systems Incorporated, Copyright © 1995-2009 Adobe Systems Incorporated. All rights reserved. Adobe and Reader are trademarks of Adobe Systems Incorporated.

Other company, product or service names may be trademarks or service marks of others.



## Port Assignment and Button Layout

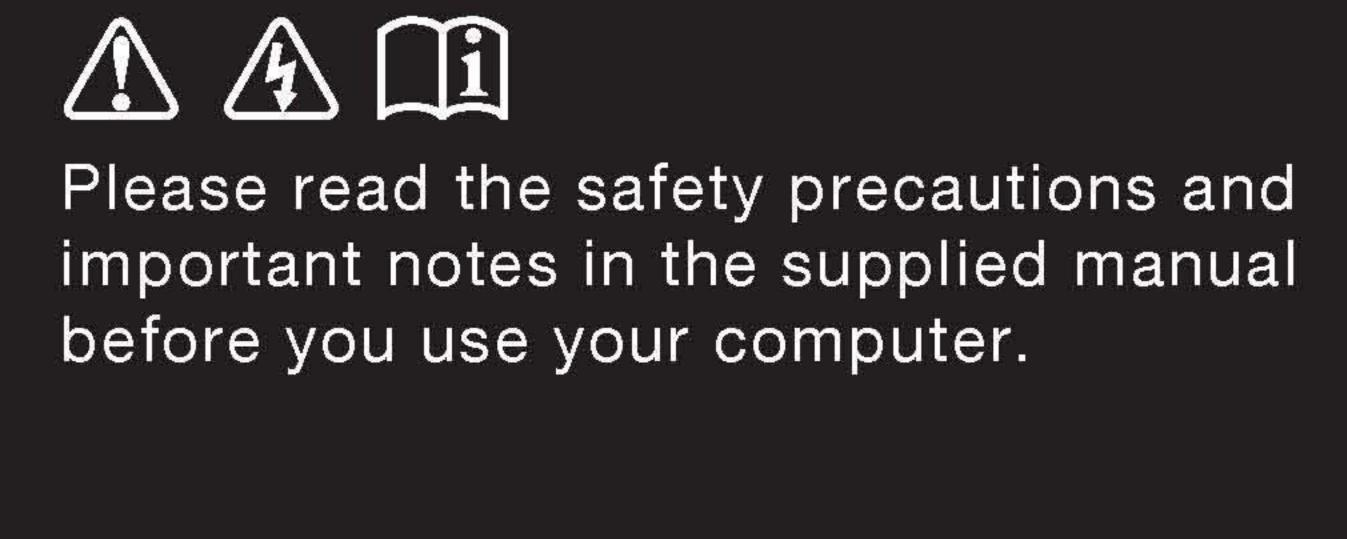


Dock connector to USB cable

## 

P/N: 148002331 Printed in China





## **OFN Gesture Definition:** Landscape mode:



Portrait mode:



# Skylight slate (Y1021) Quick Start Guide v1.0

Upward: Menu

Click: Home screen Long press: Applications management Downward: Back

### ス Applications Overview



Web browser	Browses websites. The web browser in this unit can access the Internet via the WIFI network for business and personal use.
Email box	Receives/Sends and views mails by linking directly to your enterprise mailbox, Unicom mobile phone mailbox, 163 mailbox, Sina mailbox, Sohu mailbox, Netease 188 mailbox, Netease VIP mailbox, 126 mailbox, yeah.net, etc.
Image viewer	Browses and edits images. In an image full-screen page, it supports slideshow functions and such operations as Share, Set as, and Details.
Video player	Plays all videos stored in the unit.
E-book	Reads e-books in formats like Epub, html, txt and PDF, and sorts these e-books accordingly.
Backup and Recovery	Lets you backup the data in your unit clearly, easily and quickly. You can backup your schedules, Address List and settings.
Calendar	Creates new events, toggles the day view, the week view, the month view and the daily form, and enables the event reminder function.
Address List	Allows you to add or delete contacts and edit or delete particulars of a contact.
LeZone	LeZone is a synchronization tool between the Skylight slate and your PC. It synchronizes the photos, tracks, videos, e-books and office documents in your computer by category to your Skylight slate media library and manages the media library. In addition, it also offers a file browser for you to access files outside the Skylight slate media library.



### オ Scroll



### Gravity sensor and multi-touch




### Use the Skylight slate in the landscape or portrait mode

You can rotate the Skylight slate screen to your preferred direction.



The screen rotation lock can make the Skylight slate screen stay in the landscape or portrait mode. You can lock the Skylight slate screen in the current direction by sliding the screen rotation lock downward. To unlock the screen direction, just slide the screen rotation lock upward.








You can zoom in or out a photo, map or webpage while viewing it. To do so, just move your two fingers apart or together.

Scroll the screen by dragging up or down on the content.



Use the multi-touch function The multi-touch function enables you to perform various operations on the screen.

### **7** Open an application



**Open an application:** Tap the icon of this application on the screen. By clicking the home screen button, you can return to the home screen. Long press the  $\bigcirc$  key to restart this application.



### Precautions and Tips for Skylight slate

- Never drop, strike, scratch, twist, knock, vibrate or push the Skylight slate or place any heavy objects on it.
- Gently touch the Skylight slate.
- Keep the Skylight slate away from any magnetic substances, mobile phones in conversation, electrical appliances or speakers.
- Avoid exposing the Skylight slate to extreme temperatures (lower than 5°C or higher than 35°C).
- Do not place the Skylight slate in a damp environment.
- Do not use corrosive detergents or solvents to clean your Skylight slate.Just wipe the Skylight slate screen with a damp, soft, lint-free cloth to clear fingerprints off it.

### **Federal Communication Commission Interference Statement**

This equipment has been tested and found to comply with the limits for a Class B digital device, pursuant to Part 15 of the FCC Rules. These limits are designed to provide reasonable protection against harmful interference in a residential installation. This equipment generates, uses and can radiate radio frequency energy and, if not installed and used in accordance with the instructions, may cause harmful interference to radio communications. However, there is no guarantee that interference will not occur in a particular installation. If this equipment does cause harmful interference to radio or television reception, which can be determined by turning the equipment off and on, the user is encouraged to try to correct the interference by one or more of the following measures:

- Reorient or relocate the receiving antenna.
- Increase the separation between the equipment and receiver.
- Connect the equipment into an outlet on a circuit different from that to which the receiver is connected.
- Consult the dealer or an experienced radio/TV technician for help.

FCC Caution: Any changes or modifications not expressly approved by the party responsible for compliance could void the user's authority to operate this equipment.

This device complies with Part 15 of the FCC Rules. Operation is subject to the following two conditions: (1) This device may not cause harmful interference, and (2) this device must accept any interference received, including interference that may cause undesired operation.

### Federal Communication Commission (FCC) Radiation Exposure Statement

This EUT is compliance with SAR for general population/uncontrolled exposure limits in ANSI/IEEE C95.1-1999 and had been tested in accordance with the measurement methods and procedures specified in OET Bulletin 65 Supplement C.