

TEST REPORT

	IEƏIR				
To:	NEW BRIGHT INDUSTRIAL CO., LTD		To:	-	
Attn:	Lee Tak Chi		Attn:	-	
Address:	9/F., NEW BRIGHT BUILDING, 11 SHEUNG YUET ROAD, KOWLOON BAY, KOWLOON, HONG KONG		Address:	-	
Fax:	852 27953665		Fax:	-	
E-mail:	tclee@newbright.com		E-mail:	-	
Folder No.:	NB	T-120	C211MTHS-B		
Factory Name:	NEW BRIG	GHT IN	DUSTRIAL CO., L	٢D	
Location:	9/F., N 11 SHEUNG YUET ROAD,		RIGHT BUILDING, OON BAY, KOWLO	DON, HONG KONG	
Product:	Radio	Contro	I Toy Transmitter G6DHF43HH1		
	(Sample No:	HK120921/005	
			Test Date(s):	October 3, 2012	
			Test Requested:	FCC Part 15 – 2011	
			Test Method:	ANSI C63.4 – 2009	
	-		FCC ID:	G6DHF43HH1	
The results	given in this report are related to the tes	sted sp	ecimen of the des	cribed electrical apparatus.	
CONCLUSION:	The submitted sample was found to CC	OMPLY	with requirement	of FCC Part 15 Subpart C.	
	Authorized	Signat	ure:		
Povioured by K	Quy L	6	br ta	75	
Reviewed by: Ke			ved by: Steven Tsat	ig	
Date: October 26, 2012 Date			ate:/October 26, 2012		

BUREAU VERITAS HONG KONG LIMITED – Kowloon Bay Office 1/F Pacific Trade Centre, 2 Kai Hing Road, Kowloon Bay, Kowloon,HONG KONG Tel: +852 2331 0888 Fax: +852 2331 0889 www.cps.bureauveritas.com



Test Result Summary

EMISSION TEST					
Test requirement: FCC Part 15 – 2011					
Test Condition	Test Method	Test Result			
Test Condition	Test Method	Pass	Failed		
Radiated Emission Test,	ANSI C63.4	\boxtimes			
9kHz to 1GHz					

Report Revision & Sample Re-submit History:



TEST REPORT No.: (5212)270-0836(B) Test Laboratory & Test Instruments List

Radiated and Conducted emissions measurements are investigated and taken pursuant to the procedures of ANSI C63.4 – 2003. An Open Area Test Site and Full Anechoic Chamber (FCC Listed Site, Registration No. 642151) are set up for investigation and located at:

BUREAU VERITAS HONG KONG LIMITED, EMC CENTRE

No. 2106-2107, 21/F., Westin Centre, 26 Hung To Road, Kwun Tong, Kowloon, Hong Kong

Test Instrument List

Radiated Emission					
EQUIPMENT	MANUFACTURER	MODEL NO.	SERIAL NO.	CALIBRATION DUE	
EMI TEST RECEIVER	R&S	ESCI	100379	18-OCT-2012	
LOOP ANTENNA	ETS-LINDGREN	6502	00102266	14-AUG-2013	
BILOG ANTENNA	SCHAFFNER	CBL6112D	25229	12-SEP-2013	
OPEN AREA TEST SITE	BVCPS	N/A	N/A	09-JUL-2013	
ANECHOIC CHAMBER	ALBATROSS	M-CDC	80374004499B	01-DEC-2012	
COAXIAL CABLE	SUHNER	RG214	N/A	06-OCT-2012	

Radiated Emission

Remarks: -

N/A: Not Applicable or Not Available

The measurement instrumentation uncertainty would be taking into consideration on each of the test result

This report is intended for your exclusive use. Any copying or replication of this report to or for any other person or entity, or use of our name or trademark, is permitted only with our prior written permission. Our report is limited to the test samples identified herein. The results set forth in this report are not necessarily indicative or representative of the statistical quality or characteristical quality or the statistical quality or the statistical quality or the statistical quality or the statistical quality or the characteristical quality or the statistical quality or the statistical quality or the statistical quality or the characteristical quality or the statistical the statistical term or the statistical quality ore the statistical quality ore the statistical quality



Equipment Under Test [EUT]

Description of Sample:

Product: Model No.: Additional Model information: Power Supply: Radio Control Toy Transmitter G6DHF43HH1 --3Vd.c. ("AA" size battery x 2)

Description of EUT Operation:

The Equipment Under Test (EUT) is a NEW BRIGHT INDUSTRIAL CO., LTD. of Radio Control toy. It is a 2 sticks and operating at 49.86MHz transmitter. The EUT continues to transmit while sticks are being pushed or pulled, Modulation by IC, and type is pulse modulation.

The transmitter has different control:

- 1. Left stick Forward and Backward control
- 2. Right stick Leftward and Rightward control

Antenna Requirement

The EUT is use of a permanently antenna. The antenna consists of 36cm long wire. It is soldered on the PCB. The antenna is not replaceable or user serviceable. There are no deviations or exceptions to the specifications.




Photo of Antenna

BUREAU VERITAS HONG KONG LIMITED – Kowloon Bay Office 1/F Pacific Trade Centre, 2 Kai Hing Road, Kowloon Bay, Kowloon,HONG KONG Tel: +852 2331 0888 Fax: +852 2331 0889 www.cps.bureauveritas.com This report is intended for your exclusive use. Any copying or replication of this report to or for any other person or entity, or use of our name or trademark, is permitted only with our prior written permission. Our report is limited to the test samples identified herein. The results set forth in this report are not necessarily indicative or representative of the statistical quality or characteristical quality or the statistical quality or characteristical quality or the statistical quality or characteristical quality or the statistical quality or the statistical quality or the statistical quality or the characteristical quality or the statistical quality or the statistica



Test Results

Radiated Emissions (Fundamental)

Test Requirement:	FCC Part 15 Section 15.235
Test Method:	ANSI C63.4
Test Date(s):	2012-10-03
Temperature:	29.0 °C
Humidity:	72.0 %
Atmospheric Pressure:	100.3 kPa
Mode of Operation:	Transmission mode
Tested Voltage:	3Vd.c. ("AA" size battery x 2)

Test Method:

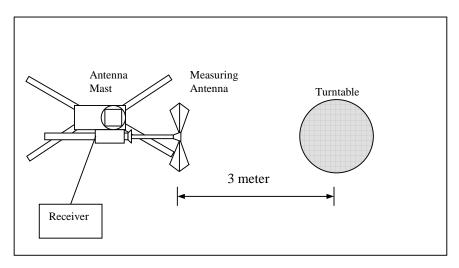
Radiated emissions measurements are investigated and taken pursuant to the procedures of ANSI C63.4 - 2009.

The equipment under test (EUT) was placed on a non-conductive turntable with dimensions of 1.5m x 1m and 0.8m high above the ground. 3m from the EUT, a broadband antenna mounting on the mast received the signal strength. During the test, each emission was maximized by: having the EUT continuously working, investigated all operating modes, rotated about all 3 axis (X, Y & Z) and considered typical configuration to obtain worst position, manipulating interconnecting cables, For battery operated equipment, the equipment tests shall be perform using new battery. The turntable was rotated to maximize the emission level. The antenna was then moving along the mast from 1m up to 4m until no more higher value was found. Both horizontal and vertical polarization of the antenna were placed and investigated.

For below 30MHz, a loop antenna with its vertical plane is place 3m from the EUT and rotated about its vertical axis for maximum response at each azimuth about the EUT. And the centre of the loop shall be 1m above the ground.

Location: The Roof, Westin Centre, 26 Hung To Road, Kwun Tong, Kowloon, Hong Kong

Test Setup: Open Area Test Site



BUREAU VERITAS HONG KONG LIMITED – Kowloon Bay Office 1/F Pacific Trade Centre, 2 Kai Hing Road, Kowloon Bay, Kowloon,HONG KONG Tel: +852 2331 0888 Fax: +852 2331 0889 www.cps.bureauveritas.com



Limits for Field Strength of Fundamental Emissions [FCC 47CFR 15.235]:

Frequency Range of	Field Strength of	Field Strength of
Fundamental	Fundamental Emission	Fundamental Emission
	[Peak]	[Average]
[MHz]	[μV/m]	[µV/m]
49.82 - 49.90	100,000 (100 dBµV/m)	10,000 (80 dBµV/m)

Measurement Data

Test Result of (Transmission mode): PASS

Detection mode: Peak

Frequency (MHz)	Polarity (H/V)	Antenna Factor and Cable Loss (dB/m)	Field Strength at 3m (dBµV/m)	Limit at 3m (dBµV/m)	Margin (dB)
49.86	V	9.9	72.6	100	-27.4

Detection mode: # Average

Frequency (MHz)	Polarity (H/V)	Antenna Factor and Cable Loss (dB/m)	Field Strength at 3m (dBµV/m)	Limit at 3m (dBµV/m)	Margin (dB)
49.86	V	9.9	**69.2	80	-10.8

For pulse modulated devices and using measuring equipment employing a peak detection mode, properly adjusted for such factor as pulse desensitisation.
**Duty Cycle Correction = 20Log(0.676) =-3.4dB

Note: Field Strength includes Antenna Factor and Cable Loss.

Receiver setting: RBW = 100KHz VBW = 300KHz



Radiated Emissions (9kHz - 1GHz)

Test Requirement:	FCC Part 15 Section 15.209
Test Method:	ANSI C63.4
Test Date(s):	2012-10-03
Temperature:	29.0 °C
Humidity:	72.0 %
Atmospheric Pressure:	100.3 kPa
Mode of Operation:	Transmission mode
Tested Voltage:	3Vd.c. ("AA" size battery x 2)

Limits for Radiated Emissions [FCC 47 CFR 15.209]:

Frequency Range [MHz]	Quasi-Peak Limits [μV/m]
1.705-30	300
30-88	100
88-216	150
216-960	200
Above960	500



Measurement Data

Test Result of (Transmission mode): PASS

Detection mode: Quasi-Peak

Frequency (MHz)	Polarity (H/V)	Antenna Factor and Cable Loss (dB/m)	Field Strength at 3m (dBµV/m)	Limit at 3m (dBµV/m)	Margin (dB)
99.72	Н	11.7	30.3	43.5	-13.2
149.58	Н	10.2	24.6	43.5	-18.9
199.44	Н	9.8	27.8	43.5	-15.7
249.30	Н	12.6	27.6	46.0	-18.4
299.16	Н	13.6	32.3	46.0	-13.7
349.02	Н	15.5	27.6	46.0	-18.4
398.88	Н	17.2	27.7	46.0	-18.3
448.74	Н	17.7	27.9	46.0	-18.1
498.60	Н	18.7	29.6	46.0	-16.4
548.46	Н	20.1	30.5	46.0	-15.5

Frequency (MHz)	Polarity (H/V)	Antenna Factor and Cable Loss (dB/m)	Field Strength at 3m (dBµV/m)	Limit at 3m (dBµV/m)	Margin (dB)
99.72	V	11.7	27.4	43.5	-16.1
149.58	V	10.2	23.5	43.5	-20.0
199.44	V	9.8	24.6	43.5	-18.9
249.30	V	12.6	26.0	46.0	-20.0
299.16	V	13.6	30.4	46.0	-15.6
349.02	V	15.5	27.3	46.0	-18.7
398.88	V	17.2	27.7	46.0	-18.3
448.74	V	17.7	28.3	46.0	-17.7
498.60	V	18.7	28.9	46.0	-17.1
548.46	V	20.1	31.2	46.0	-14.8

Note: Field Strength includes Antenna Factor and Cable Loss.

Receiver setting: RBW = 100KHz VBW = 300KHz

BUREAU VERITAS HONG KONG LIMITED – Kowloon Bay Office 1/F Pacific Trade Centre, 2 Kai Hing Road, Kowloon Bay, Kowloon,HONG KONG Tel: +852 2331 0888 Fax: +852 2331 0889 www.cps.bureauveritas.com



26dB Bandwidth of Fundamental Emission

Test Requirement:	FCC 47 CFR 15.235
Test Method:	ANSI C63.4
Test Date(s):	2012-10-03
Temperature:	24.0 °C
Humidity:	49.0 %
Atmospheric Pressure:	100.5 kPa
Mode of Operation:	Transmission mode
Tested Voltage:	3Vd.c. ("AA" size battery x 2)

Test Method:

The bandwidth is measured at an amplitude level reduced from the reference level by a specified ratio. The reference level is the level of the highest amplitude signal observed from the transmitter at the fundamental frequency. Once the reference level is established, the equipment is conditioned with typical modulating signal to produce the worst-case (i.e. the widest) bandwidth.

Limits for 26dB Bandwidth of Fundamental Emission:

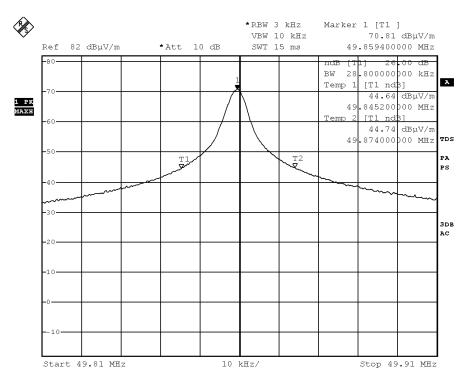
Frequency	26dB Bandwidth	Limits
[MHz]	[KHz]	[MHz]
49.8594	28.8	within 49.82-49.90

This report is intended for your exclusive use. Any copying or replication of this report to or for any other person or entity, or use of our name or trademark, is permitted only with our prior written permission. Our report is limited to the test samples identified herein. The results set forth in this report are not necessarily indicative or representative of the statistical quality or characteristical quality or the statistical quality or characteristical quality or the statistical quality or characteristical quality or the statistical quality or the statistical quality or the statistical quality or the characteristical quality or the statistical quality or the statistica



Measurement Data

Test Result of 26dB Bandwidth of Fundamental Emission: PASS



Date: 3.0CT.2012 16:17:58

This report is intended for your exclusive use. Any copying or replication of this report to or for any other person or entity, or use of our name or trademark, is permitted only with our prior written permission. Our report is limited to the test samples identified herein. The results set forth in this report are not necessarily indicative or representative of the statistical quality or characteristical quality or the statistical quality or the statistical quality or the statistical quality or the other strength of the statistical quality or to request includes all of the tests requested by you and the results thereof. You shall have thirty days from receipt of this report to request additional testing of the samples or to notify us of any errors or omissions relating to our report, provided, however, such notice shall be in writing and shall specifically address the issue you wish to raise. A failure to raise such issue within the prescribed time shall constitute your unqualified acceptance of the completeness of this report, the tests conducted and the correctness of the report contents.



Duty Cycle Correction During 100msec:

Each function key sends a different series of characters, but each packet period (43.8msec) never exceeds a series of 4 long (1.4msec) and 40 short (0.6msec) pulses. Assuming any combination of short and long pulses maybe obtained due to encoding the worst case transmit duty cycle would be considered (4x1.4msec)+(40x0.6msec) per 43.8msec = 67.6% duty cycle. Figure A through C shows the characteristics of the pulse train for one of these functions.

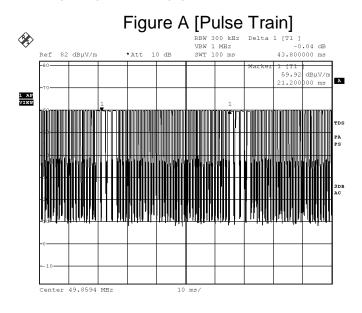
Remarks: -

Duty Cycle Correction = 20Log(0.676) = -3.4dB

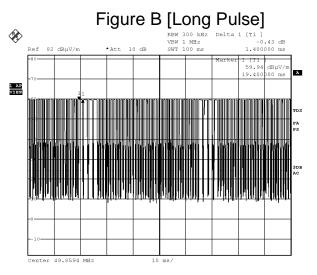
The following figures [Figure A to Figure C] show the characteristics of the pulse train for one of these functions.

This report is intended for your exclusive use. Any copying or replication of this report to or for any other person or entity, or use of our name or trademark, is permitted only with our prior written permission. Our report is limited to the test samples identified herein. The results set forth in this report are not necessarily indicative or representative of the statistical quality or characteristical quality or the statistical quality or the statistical quality or the statistical quality or the characteristical quality or the characteristical quality or the statistical quality or the report includes all of the tests requested by you and the results thereof. You shall have thirty days from receipt of this report to request additional testing of the samples or to notify us of any errors or nomissions relating to our report, provided, however, such notice shall be in writing and shall specifically address the issue you wish to raise. A failure to raise such issue within the prescribed time shall constitute your unqualified acceptance of the completeness of this report, the tests conducted and the correctness of the report contents.





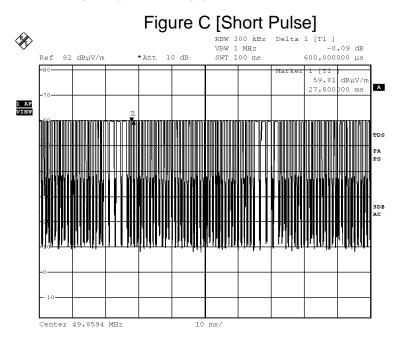
Date: 3.0CT.2012 16:19:07



Date: 3.0CT.2012 16:19:39

BUREAU VERITAS HONG KONG LIMITED – Kowloon Bay Office 1/F Pacific Trade Centre, 2 Kai Hing Road, Kowloon Bay, Kowloon,HONG KONG Tel: +852 2331 0888 Fax: +852 2331 0889 www.cps.bureauveritas.com This report is intended for your exclusive use. Any copying or replication of this report to or for any other person or entity, or use of our name or trademark, is permitted only with our prior written permission. Our report is limited to the test samples identified herein. The results set forth in this report are not necessarily indicative or representative of the statistical quality or characteristical quality or the statistical quality or the report includes all of the tests requested by you and the results thereof. You shall have thirty days from receipt of this report to request additional testing of the samples or to notify us of any errors or nomissions relating to our report, provided, however, such notice shall be in writing and shall specifically address the issue you wish to raise. A failure to raise such issue within the prescribed time shall constitute your unqualified acceptance of the completeness of this report, the tests conducted and the correctness of the report contents.





Date: 3.0CT.2012 16:20:01

BUREAU VERITAS HONG KONG LIMITED – Kowloon Bay Office 1/F Pacific Trade Centre, 2 Kai Hing Road, Kowloon Bay, Kowloon,HONG KONG Tel: +852 2331 0888 Fax: +852 2331 0889 www.cps.bureauveritas.com



Photographs of EUT

Front View of the product



Battery compartment

Rear View of the product



Battery Cover





BUREAU VERITAS HONG KONG LIMITED – Kowloon Bay Office 1/F Pacific Trade Centre, 2 Kai Hing Road, Kowloon Bay, Kowloon,HONG KONG Tel: +852 2331 0888 Fax: +852 2331 0889 www.cps.bureauveritas.com



Photographs of EUT


Inner Circuit Top View



Inner Circuit Bottom View



Antenna



BUREAU VERITAS HONG KONG LIMITED – Kowloon Bay Office 1/F Pacific Trade Centre, 2 Kai Hing Road, Kowloon Bay, Kowloon,HONG KONG Tel: +852 2331 0888 Fax: +852 2331 0889 www.cps.bureauveritas.com



Measurement of Radiated Emission Test Set Up



***** End of Report *****

BUREAU VERITAS HONG KONG LIMITED – Kowloon Bay Office 1/F Pacific Trade Centre, 2 Kai Hing Road, Kowloon Bay, Kowloon,HONG KONG Tel: +852 2331 0888 Fax: +852 2331 0889 www.cps.bureauveritas.com