

Date : 2008-07-03 Page 1 of 17 No. : HM162010 New Bright Industrial Co. Ltd. **Applicant (NEB001):** 9/F, New Bright Building, 11 Sheung Yuet Road Kowloon Bay Hong Kong China **Manufacturer:** New Bright Industrial Co. Ltd. 9/F, New Bright Building, 11 Sheung Yuet Road Kowloon Bay Hong Kong China **Description of Samples:** Product: Radio Control Toy Transmitter Brand Name: New Bright Model Number: G6D838H FCC ID: G6D838H **Date Samples Received:** 2008-06-19 Date Tested: 2008-06-27 **Investigation Requested:** Perform ElectroMagnetic Interference measurement in accordance with FCC 47CFR [Codes of Federal Regulations] Part 15: 2006 and ANSI C63.4:2003 for FCC Certification. **Conclusions:** The submitted product COMPLIED with the requirements of Federal Communications Commission [FCC] Rules and Regulations Part 15. The tests were performed in accordance with the standards described above and on Section 2.2 in this Test Report.

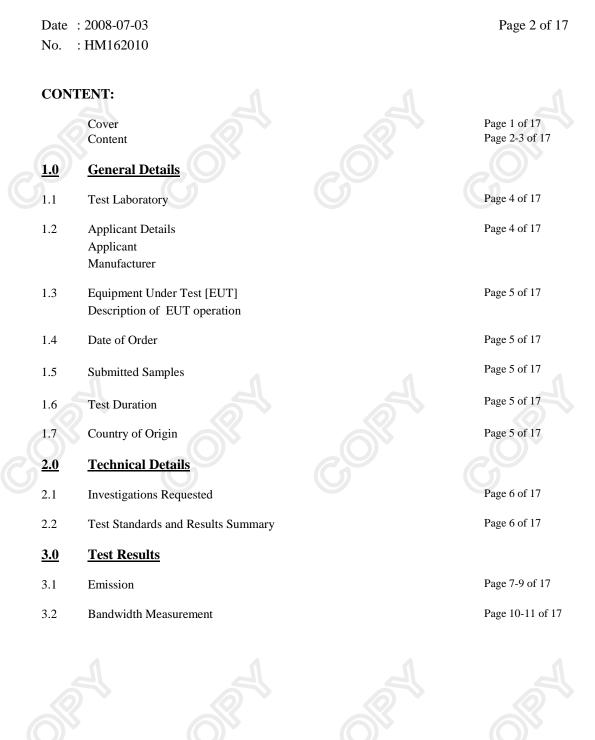
**Remarks:** 

Dr. LEE Kam Chuen, ElectroMagnetic Compatibility Department For and on behalf of The Hong Kong Standards and Testing Centre Ltd.

The Hong Kong Standards and Testing Centre Ltd.10 Dai Wang Street, Taipo Industrial Estate, N.T., Hong KongTel: (852) 2666 1888Fax: (852) 2664 4353Homepage: www.hkstc.orgE-mail: hkstc@hkstc.org

This report shall not be reproduced unless with prior written approval from the Hong Kong Standards and Testing Centre Ltd. For full text of "Conditions of Issuance of Test Report", please refer to overleaf or refer to the website of Homepage.





The Hong Kong Standards and Testing Centre Ltd.10 Dai Wang Street, Taipo Industrial Estate, N.T., Hong KongTel: (852) 2666 1888Fax: (852) 2664 4353Homepage: www.hkstc.orgE-mail: hkstc@hkstc.org



Page 3 of 17

### Appendix A

List of Measurement Equipment

## Appendix B

Duty Cycle Correction During 100 msec

## Appendix C

Photographs



Page 13-15 of 17

Page 12 of 17





The Hong Kong Standards and Testing Centre Ltd. 10 Dai Wang Street, Taipo Industrial Estate, N.T., Hong Kong Tel: (852) 2666 1888 Fax: (852) 2664 4353 Homepage: www.hkstc.org E-mail: hkstc@hkstc.org



No. : HM162010

Page 4 of 17

# **<u>1.0</u>** General Details

## 1.1 Test Laboratory

The Hong Kong Standards and Testing Centre Ltd. EMC Laboratory 10 Dai Wang Street, Taipo Industrial Estate New Territories, Hong Kong

Telephone:852 2666 1888Fax:852 2664 4353

# **1.2** Applicant Details

### Applicant

New Bright Industrial Co. Ltd. 9/F, New Bright Building, 11 Sheung Yuet Road Kowloon Bay Hong Kong China

## Manufacturer

New Bright Industrial Co. Ltd. 9/F, New Bright Building, 11 Sheung Yuet Road Kowloon Bay Hong Kong China



The Hong Kong Standards and Testing Centre Ltd. 10 Dai Wang Street, Taipo Industrial Estate, N.T., Hong Kong Tel: (852) 2666 1888 Fax: (852) 2664 4353 Homepage: www.hkstc.org E-mail: hkstc@hkstc.org



No. : HM162010

Page 5 of 17

## 1.3 Equipment Under Test [EUT] Description of Sample

Product: Manufacturer: Brand Name: Model Number: Rating: Radio Control Toy Transmitter New Bright Industrial Co. Ltd. New Bright G6D838H 3Vd.c. ("AA" size battery x 2)

### **1.3.1** Description of EUT Operation

The Equipment Under Test (EUT) is a New Bright Industrial Co. Ltd.., Radio Control Toy Transmitter. The transmitter is two button transmitter. The EUT continues to transmit while button is being pressed, It is pulse transmitter, Modulation by IC, and type is pulse modulation.

### 1.4 Date of Order

2008-06-19

# 1.5 Submitted Sample(s):

2 Samples

### 1.6 Test Duration

2008-06-27

### 1.7 Country of Origin

China



#### The Hong Kong Standards and Testing Centre Ltd. 10 Dai Wang Street, Taipo Industrial Estate, N.T., Hong Kong Tel: (852) 2666 1888 Fax: (852) 2664 4353 Homepage: www.hkstc.org E-mail: hkstc@hkstc.org



No. : HM162010

Page 6 of 17

# 2.0 Technical Details

## 2.1 Investigations Requested

Perform ElectroMagnetic Interference measurement in accordance with FCC 47CFR [Codes of Federal Regulations] Part 15: 2007 and ANSI C63.4:2003 for FCC Certification.

# 2.2 Test Standards and Results Summary Tables

EMISSION Results Summary								
Test Condition	Test Requirement	Test Method	Class /	Test	Result			
			Severity	Pass	Failed			
Field Strength of Fundamental Emissions & Spurious Emissions	FCC 47CFR 15.227	ANSI C63.4:2003	N/A					
Radiated Emissions	FCC 47CFR 15.209	ANSI C63.4:2003	N/A					

Note: N/A - Not Applicable



The Hong Kong Standards and Testing Centre Ltd. 10 Dai Wang Street, Taipo Industrial Estate, N.T., Hong Kong Tel: (852) 2666 1888 Fax: (852) 2664 4353 Homepage: www.hkstc.org E-mail: hkstc@hkstc.org



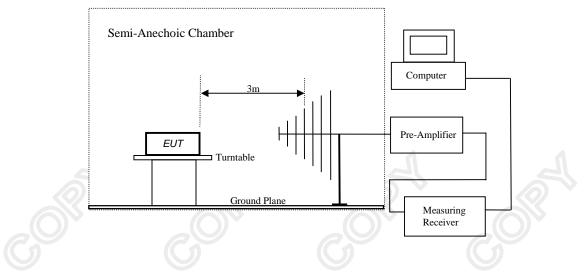
Date	: 2008-07-03		Page 7 of 17
No.	: HM162010		
<u>3.0</u>	<u>Test Results</u>		
3.1	Emission		
3.1.1	Radiated Emissions	s (30 – 1000MHz)	
	Test Requirement: Test Method:	FCC 47CFR 15.227 ANSI C63.4:2003	
	Test Date:	2008-06-27	
	Mode of Operation:	Tx mode	

#### **Test Method:**

The sample was placed 0.8m above the ground plane on a standard radiated emission test site. Measurements in both horizontal and vertical polarities were performed. During the test, each emission was maximized by: having the EUT continuously working, investigated all operating modes, rotated about all 3 axis (X, Y & Z) and considered typical configuration to obtain worst position, manipulating interconnecting cables, rotating turntable, varying antenna height from 1m to 4m in both horizontal and vertical polarizations. In the frequency range of 9kHz to 30MHz, The center of the loop antenna shall be 1 meter above the ground and rotated loop axis for maximum reading. The emissions worst-case are shown in Test Results of the following pages.

Semi-anechoic chamber located on the G/F of The Hong Kong Standards and Testing Centre Ltd. with a metal ground plane filed with the FCC pursuant to section 2.948 of the FCC rules, with Registration Number: 607756.

#### **Test Setup:**



The Hong Kong Standards and Testing Centre Ltd. 10 Dai Wang Street, Taipo Industrial Estate, N.T., Hong Kong Tel: (852) 2666 1888 Fax: (852) 2664 4353 Homepage: www.hkstc.org E-mail: hkstc@hkstc.org



No. : HM162010

Page 8 of 17

## Limits for Field Strength of Fundamental Emissions [FCC 47CFR 15.227]:

Frequency Range of	Field Strength of	Field Strength of	
Fundamental	Fundamental Emission	Fundamental Emission	
	[Peak]	[Average]	
[MHz]	[µV/m]	$[\mu V/m]$	
26.96-27.28	100,000	10,000	

**Results of Tx Mode: PASS** 

Field Strength of Fundamental Emissions							
	Peak Value						
Frequency	Measured	Correction	Field	Field	Limit @3m	E-Field	
	Level @3m	Factor	Strength	Strength		Polarity	
MHz	dBµV	dB/m	dBuV/m	μV/m	μV/m		
27.145	50.80	21.3	72.1	4,027.2	100,000	Horizontal	

Field Strength of Fundamental Emissions								
	Average							
Frequency	Measured	Adjusted by	Correction	Field	Field	Limit @3m	E-Field	
	Level @3m	Duty Cycle	Factor	Strength	Strength		Polarity	
MHz	dBμV		dB/m	dBuV/m	μV/m	μV/m		
27.145	30.8	-20.00	21.3	52.1	402.7	10,000	Horizontal	

According to FCC 47CFR15.35, the limit on the radio frequency emissions as measured using instrumentation with a peak detector function, corresponding to 20dB above the maximum permitted average limit for the frequency being investigated unless a different peak emission limit is otherwise specified in the rules.

### Remarks:

Correction Factor includes Antenna Factor and Cable Attenuation. Calculated measurement uncertainty: 30MHz to 1GHz 5.2dB



The Hong Kong Standards and Testing Centre Ltd. 10 Dai Wang Street, Taipo Industrial Estate, N.T., Hong Kong Tel: (852) 2666 1888 Fax: (852) 2664 4353 Homepage: www.hkstc.org E-mail: hkstc@hkstc.org



No. : HM162010

Page 9 of 17

## Limits for Radiated Emissions [FCC 47 CFR 15.209]:

	Frequency Range [MHz]	Quasi-Peak Limits [µV/m]			
	30-88	100			
	88-216	150			
a	216-960	200			
	Above960	500			

The emission limits shown in the above table are based on measurement employing a CISPR quasi-peak detector and above 1000MHz are based on measurements employing an average detector.

#### **Results of Tx Mode: PASS**

	Radiated Emissions							
Quasi-Peak								
Frequency	Measured	Correction	Field	Field	Limit @3m	E-Field		
	Level @3m	Factor	Strength	Strength		Polarity		
MHz	dBμV	dB/m	dBuV/m	μV/m	μV/m	-		
54.29	28.3	8.7	37.0	70.8	100	Horizontal		
81.44	23.6	8.7	32.3	41.2	100	Horizontal		
108.58	< 1.0	10.7	< 11.7	< 3.8	150	Vertical		
135.73	< 1.0	10.2	< 11.2	< 3.6	150	Vertical		
162.87	< 1.0	11.9	< 12.9	< 4.4	150	Vertical		
190.02	< 1.0	12.4	< 13.4	< 4.7	150	Vertical		
217.16	13.6	12.5	26.1	20.2	200	Horizontal		
244.31	20.1	13.6	33.7	48.4	200	Horizontal		
271.45	< 1.0	16.1	< 17.1	< 7.2	200	Vertical		

Remarks:

No further spurious emissions found between lowest internal frequency and 30MHz Correction Factor includes Antenna Factor and Cable Attenuation. Calculated measurement uncertainty: 30MHz to 1GHz 5.2dB



The Hong Kong Standards and Testing Centre Ltd. 10 Dai Wang Street, Taipo Industrial Estate, N.T., Hong Kong Tel: (852) 2666 1888 Fax: (852) 2664 4353 Homepage: www.hkstc.org E-mail: hkstc@hkstc.org



Page 10 of 17

### 3.2 20dB Bandwidth of Fundamental Emission

Test Requirement: Test Method: Test Date: Mode of Operation: FCC 47 CFR 15.227 ANSI C63.4:2003 (Section 13.1.7) 2008-06-27 On mode

#### **Test Method:**

The bandwidth is measured at an amplitude level reduced from the reference level by a specified ratio. The reference level is the level of the highest amplitude signal observed from the transmitter at the fundamental frequency. Once the reference level is established, the equipment is conditioned with typical modulating signal to produce the worst-case (i.e. the widest) bandwidth.

**Test Setup:** 

As Test Setup of clause 3.1.1 in this test report.

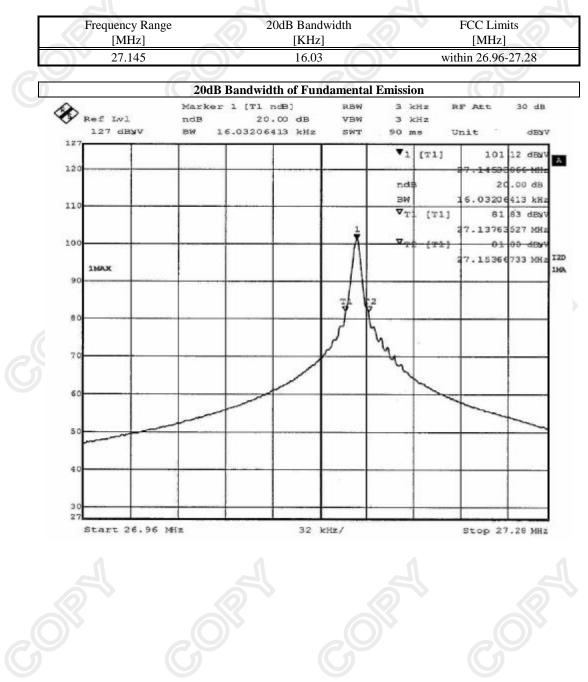


The Hong Kong Standards and Testing Centre Ltd. 10 Dai Wang Street, Taipo Industrial Estate, N.T., Hong Kong Tel: (852) 2666 1888 Fax: (852) 2664 4353 Homepage: www.hkstc.org E-mail: hkstc@hkstc.org



No. : HM162010

#### Limits for 20dB Bandwidth of Fundamental Emission:



The Hong Kong Standards and Testing Centre Ltd. 10 Dai Wang Street, Taipo Industrial Estate, N.T., Hong Kong Tel: (852) 2666 1888 Fax: (852) 2664 4353 Homepage: www.hkstc.org E-mail: hkstc@hkstc.org



No. : HM162010

#### Appendix A

#### List of Measurement Equipment

Radiated Emission									
EQP NO.	DESCRIPTION	MANUFACTURER	MODEL NO.	SERIAL NO.	LAST CAL	DUE CAL			
EM215	MULTIDEVICE CONTROLER	EMCO	2090	00024676	N/A	N/A			
EM216	MINI MAST SYSTEM	EMCO	2075	00026842	N/A	N/A			
EM217	ELECTRIC POWERED TURNTABLE	ЕМСО	2088	00029144	N/A	N/A			
EM218	ANECHOIC CHAMBER	ETS-Linggren	FACT-3		2006/05/02	2009/05/02			
EM219	BICONILOG ANTENNA	EMCO	3142C	00029071	2006/08/23	2008/08/23			
EM229	EMI TEST RECEIVER	ROHDE & SCHWARZ	ESIB40	100248	2007/07/20	2008/08/20			

#### **Remarks:-**

- CM Corrective Maintenance
- N/A Not Applicable or Not Available
- TBD To Be Determined





The Hong Kong Standards and Testing Centre Ltd. 10 Dai Wang Street, Taipo Industrial Estate, N.T., Hong Kong Tel: (852) 2666 1888 Fax: (852) 2664 4353 Homepage: www.hkstc.org E-mail: hkstc@hkstc.org

This report shall not be reproduced unless with prior written approval from The Hong Kong Standards and Testing Centre Ltd . For Conditions of Issuance of this test report, please refer to the overleaf or Homepage

Page 12 of 17



Appendix B

#### **Duty Cycle Correction During 100msec**

Each function key sends a different series of characters, but each packet period (202.4msec) never exceeds a series of 13 long (0.421msec) and 67 short (0.220msec) pulses. Assuming any combination of short and long pulses may be obtained due to encoding the worst case transmit duty cycle would be considered 13 x 0.42+67x0.22msec per 202.4msec=9.9% duty cycle. Figure A through C show the characteristics of the pulse train for one of these functions.

#### Remarks:

Duty Cycle Correction = 20Log(0.09) =-20dB

\* Measurement is based on 202.4msec.

The following figures [Figure A to Figure C] show the characteristics of the pulse train for one of these functions.



The Hong Kong Standards and Testing Centre Ltd. 10 Dai Wang Street, Taipo Industrial Estate, N.T., Hong Kong Tel: (852) 2666 1888 Fax: (852) 2664 4353 Homepage: www.hkstc.org E-mail: hkstc@hkstc.org

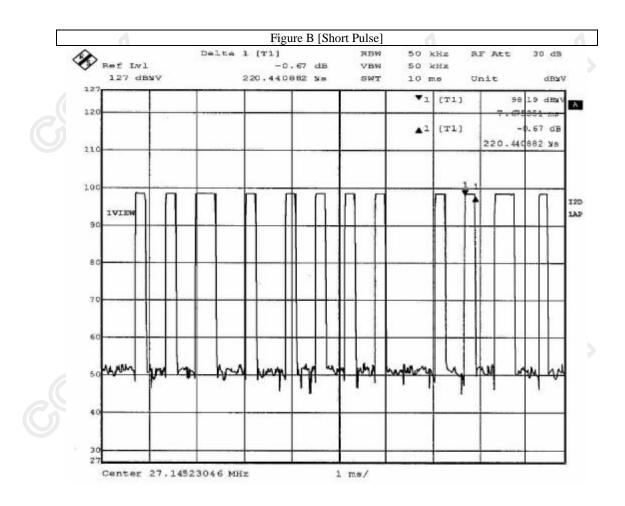
This report shall not be reproduced unless with prior written approval from The Hong Kong Standards and Testing Centre Ltd . For Conditions of Issuance of this test report, please refer to the overleaf or Homepage

Page 13 of 17



Page 14 of 17

No. : HM162010



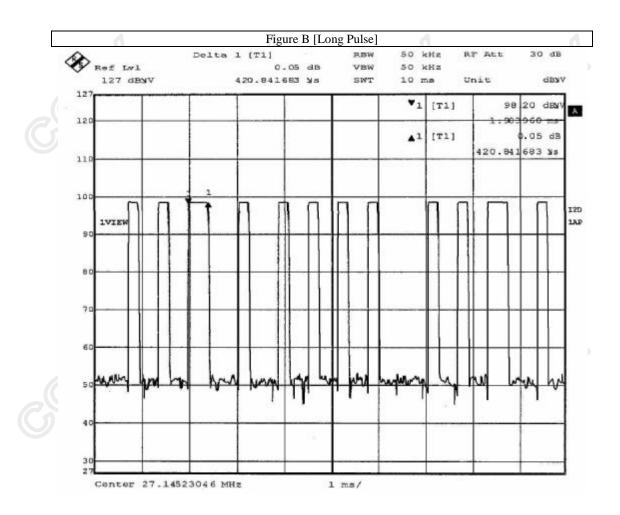


The Hong Kong Standards and Testing Centre Ltd. 10 Dai Wang Street, Taipo Industrial Estate, N.T., Hong Kong Tel: (852) 2666 1888 Fax: (852) 2664 4353 Homepage: www.hkstc.org E-mail: hkstc@hkstc.org



Page 15 of 17

No. : HM162010





The Hong Kong Standards and Testing Centre Ltd. 10 Dai Wang Street, Taipo Industrial Estate, N.T., Hong Kong Tel: (852) 2666 1888 Fax: (852) 2664 4353 Homepage: www.hkstc.org E-mail: hkstc@hkstc.org




Date : 2008-07-03 Page 16 of 17 No. : HM162010 Appendix C **Photographs of EUT** Front View of the product **Rear View of the product Inner Circuit Top View Inner Circuit Bottom View** 

> The Hong Kong Standards and Testing Centre Ltd. 10 Dai Wang Street, Taipo Industrial Estate, N.T., Hong Kong Tel: (852) 2666 1888 Fax: (852) 2664 4353 Homepage: www.hkstc.org E-mail: hkstc@hkstc.org



Page 17 of 17



\*\*\*\*\* End of Test Report \*\*\*\*\*



The Hong Kong Standards and Testing Centre Ltd. 10 Dai Wang Street, Taipo Industrial Estate, N.T., Hong Kong Tel: (852) 2666 1888 Fax: (852) 2664 4353 Homepage: www.hkstc.org E-mail: hkstc@hkstc.org