

TEST REPORT

To:	NEW BRIGHT INDUSTRIAL CO., LTD	To:	*	
Attn:	Lee Tak Chi	Attn:		
Address:	9/F., NEW BRIGHT BUILDING, 11 SHEUNG YUET ROAD, KOWLOON BAY, KOWLOON, HONG KONG	Address:		
Fax:	852 27953665	Fax:		
E-mail:	tclee@newbright.com	E-mail:	-	
Folder No .:		11JU154MTHS-B		
Factory name:	NEW BRIGH	T INDUSTRIAL CO., L	TD	
Location:		, KOWLOON, HONG		
Product.		ontrol Toy Transmitter lel: G6D615HD-1		
		Sample No:	HK110531/017	
		Test date:	June 18, 2011	
		Test Requested:	FCC Part 15 - 2009	
		Test Method:	ANSI C63.4 - 2003	
	A CARE AND	FCC ID:	G6D615HD-1	
The results g	given in this report are related to the tested	d specimen of the des	cribed electrical apparatus.	
CONCLUSION:	The submitted sample was found to COM	PLY with requirement	of FCC Part 15 Subpart C.	
	Authorized Si	gnature:		
0	uh	Pro () mi		
Reviewed by: H	Keith Yeung Ap	proved by: Steven T	oved/by: Steven Tsang	
Date: June 24,	Contraction of the second se	ate: June 24, 2011		
BUREAU VERITAS Kowloon Bay Offic 1/F Pacific Trade C	e of our name or trademark, is p Sentre. herein The results set forth in t	permitted only with our prior written perm this report are not necessarily indicative or	t of this report to or for any other person or entity, or use ussion. Our report is limited to the test samples identified representative of the statistical quality or characteristics of roduct unless snecifically and expressive noted. Our renort	

I/F Pacific Trade Centre, 2 Kai Hing Road, Kowloon Bay, Kowloon,HONG KONG Tel: +852 2331 0888 Fax: +852 2331 0889 www.cps.bureauveritas.com This report is include to your exclusive use "Any copying of representation of this report to of for any other person or entity, of use of our name or trademark, is permitted only with our prior written permission. Our report to of tor any other person or entity, of use therein. The results set forth in this report are not necessarily indicative or representative of the statistical quality or characteristics of the lot from which a test sample was taken or any similar or identical product unless specifically and expressly noted. Our report includes all of the tests requested by you and the results thereof. You shall have thirty days from receipt of this report to request additional testing of the samples or to notify us of any errors or omissions relating to our report, provided, however, such notice shall be in writing and shall specifically address the issue you wish to raise. A failure to raise such issue within the prescribed time shall constitute your unqualified acceptance of the completeness of this report, the tests conducted and the correctness of the report contents.

Page 1 of 14



Location of the test laboratory

Radiated and Conducted emissions measurements are investigated and taken pursuant to the procedures of ANSI C63.4 – 2003. An Open Area Test Site and Full Anechoic Chamber (FCC Listed Site, Registration No. 642151) are set up for investigation and located at :

BUREAU VERITAS HONG KONG LIMITED, EMC CENTRE

No. 2106-2107, 21/F., Westin Centre, 26 Hung To Road, Kwun Tong, Kowloon, Hong Kong

List of measuring equipment

EQUIPMENT	MANUFACTURER	MODEL NO.	SERIAL NO.	CALIBRATION DUE	
EMI TEST RECEIVER	R&S	ESCI	100379	06-SEP-2011	
LOOP ANTENNA	ETS-LINDGREN	6502	00102266	12-MAY-2012	
BILOG ANTENNA	SCHAFFNER	CBL6112D	25229	02-AUG-2011	
OPEN AREA TEST SITE	BVCPS	N/A	N/A	05-JUL-2011	
ANECHOIC CHAMBER	ALBATROSS	M-CDC	80374004499B	26-CT-2011	
COAXIAL CABLE	SUHNER	N/A	N/A	19-SEP-2011	

Radiated Emission

Remarks:-

N/A : Not Applicable or Not Available

The measurement instrumentation uncertainty would be taking into consideration on each of the test result



Equipment Under Test [EUT]

Description of Sample:

Model Name:Radio Control Toy TransmitterModel Number:G6D615HD-1Rating:3Vd.c. ("AA" size battery x 2)

Description of EUT Operation:


The Equipment Under Test (EUT) is a NEW BRIGHT INDUSTRIAL CO., LTD of Radio Control toy. It is 1 wheel, 1 trigger, 1 knob and 1 switch transmitter and operating at 27.145MHz. The EUT continues to transmit buttons is being pressed, Modulation by IC, and type is pulse modulation.

The transmitter has different control:

- 1. Wheel control left and right
- 2. Trigger control forward and backward
- 3. THROTTLE TRIM knob trim left and right control
- 4. On/Off switch control ON / OFF

Antenna Requirement (Section 15.203)

The EUT is use of a screw-on type antenna. The antenna consists of 38cm long metal antenna. The antenna connector is custom-made and not be able to found in the market. It also cannot be replaced with other antenna other then the one bundled inside the package. The requirements of S15.203 are met. There are no deviations or exceptions to the specifications.



BUREAU VERITAS HONG KONG LIMITED – Kowloon Bay Office 1/F Pacific Trade Centre, 2 Kai Hing Road, Kowloon Bay, Kowloon,HONG KONG Tel: +852 2331 0888 Fax: +852 2331 0889 www.cps.bureauveritas.com



Radiated Emissions (Fundamental)

Test Requirement:	FCC Part 15 Section 15.227
Test Method:	ANSI C63.4
Test Date(s):	2011-06-18
Temperature: Humidity: Atmospheric Pressure:	32.0 °C 65.0 % 100.8 kPa
Mode of Operation: Tested Voltage:	Transmission mode 3Vd.c. ("AA" size battery x 2)

Test Procedure:

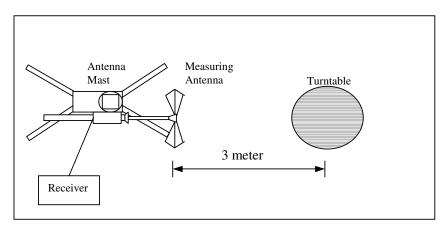
Radiated emissions measurements are investigated and taken pursuant to the procedures of ANSI C63.4 - 2003.

The equipment under test (EUT) was placed on a non-conductive turntable with dimensions of 1.5m x 1m and 0.8m high above the ground. 3m from the EUT, a broadband antenna mounting on the mast received the signal strength. During the test, each emission was maximized by: having the EUT continuously working, investigated all operating modes, rotated about all 3 axis (X, Y & Z) and considered typical configuration to obtain worst position, manipulating interconnecting cables, For battery operated equipment, the equipment tests shall be perform using new battery. The turntable was rotated to maximize the emission level. The antenna was then moving along the mast from 1m up to 4m until no more higher value was found. Both horizontal and vertical polarization of the antenna were placed and investigated.

For below 30MHz, a loop antenna with its vertical plane is place 3m from the EUT and rotated about its vertical axis for maximum response at each azimuth about the EUT. And the centre of the loop shall be 1m above the ground.

Location: The Roof, Westin Centre, 26 Hung To Road, Kwun Tong, Kowloon, Hong Kong

Test Setup: Open Area Test Site



BUREAU VERITAS HONG KONG LIMITED – Kowloon Bay Office 1/F Pacific Trade Centre, 2 Kai Hing Road, Kowloon Bay, Kowloon,HONG KONG Tel: +852 2331 0888 Fax: +852 2331 0889 www.cps.bureauveritas.com



Limits for Field Strength of Fundamental Emissions [FCC 47CFR 15.227]:

Frequency Range of	Field Strength of	Field Strength of
Fundamental	Fundamental Emission	Fundamental Emission
	[Peak]	[Average]
[MHz]	[µV/m]	[µV/m]
26.96 – 27.28	100,000 (100 dBµV/m)	10,000 (80 dBµV/m)

Measurement Data

Test Result of (Transmission mode): PASS

Detection mode: Peak

Frequency (MHz)	Polarity (H/V) and degree	Antenna Factor and Cable Loss (dB/m)	Field Strength at 3m (dBµV/m)	Limit at 3m (dBµV/m)	Margin (dB)
27.145	V/0°	9.6	56.3	100	-43.7

Detection mode: # Average

Frequency (MHz)	Polarity (H/V) and degree	Antenna Factor and Cable Loss (dB/m)	Field Strength at 3m (dBµV/m)	Limit at 3m (dBµV/m)	Margin (dB)
27.145	V/0°	9.6	**36.3	80.0	-43.7

For pulse modulated devices and using measuring equipment employing a peak detection mode, properly adjusted for such factor as pulse desensitisation.
**Duty Cycle Correction = 20Log(0.088) =-21.1dB
Finally, -20dB is taken as the precedence.

Note: Field Strength includes Antenna Factor and Cable Loss.

Receiver setting: RBW = 100KHz VBW = 300KHz



Radiated Emissions (9kHz - 1GHz)

Test Requirement:	FCC Part 15 Section 15.209
Test Method:	ANSI C63.4
Test Date(s):	2011-06-18
Temperature: Humidity: Atmospheric Pressure:	32.0 °C 65.0 % 100.8 kPa
Mode of Operation: Tested Voltage:	Transmission mode 3Vd.c. ("AA" size battery x 2)

Limits for Radiated Emissions [FCC 47 CFR 15.209]:

Frequency Range	Quasi-Peak Limits
[MHz]	[µV/m]
1.705-30	300
30-88	100
88-216	150
216-960	200
Above960	500



Measurement Data

Test Result of (Transmission mode): PASS

Detection mode: Quasi-Peak

Frequency (MHz)	Polarity (H/V)	Field Strength at 3m (dBµV/m)	Limit at 3m (dBµV/m)	Margin (dB)
54.290	Н	30.4	40.0	-9.6
81.435	Н	20.3	40.0	-19.7
108.580	Н	22.5	43.5	-21.0
135.725	Н	24.8	43.5	-18.7
162.870	Н	25.0	43.5	-18.5
190.015	Н	24.6	43.5	-18.9
217.160	Н	28.8	46.0	-17.2
244.305	Н	30.6	46.0	-15.4
271.450	Н	33.6	46.0	-12.4
298.595	Н	27.1	46.0	-18.9

Frequency (MHz)	Polarity (H/V)	Field Strength at 3m (dBµV/m)	Limit at 3m (dBµV/m)	Margin (dB)
54.290	V	29.6	40.0	-10.4
81.435	V	19.7	40.0	-20.3
108.580	V	22.3	43.5	-21.2
135.725	V	23.7	43.5	-19.8
162.870	V	25.2	43.5	-18.3
190.015	V	23.9	43.5	-19.6
217.160	V	27.9	46.0	-18.1
244.305	V	29.9	46.0	-16.1
271.450	V	30.5	46.0	-15.5
298.595	V	26.8	46.0	-19.2

Note: Field Strength includes Antenna Factor and Cable Loss.

Receiver setting: RBW = 120KHz VBW = 120KHz

This report is intended for your exclusive use. Any copying or replication of this report to or for any other person or entity, or use of our name or trademark, is permitted only with our prior written permission. Our report is limited to the test samples identified herein. The results set forth in this report are not necessarily indicative or representative of the statistical quality or characteristical quality or the statistical quality or the statistical quality or the statistical quality or the characteristics of the lot from which a test sample was taken or any similar or identical product unless specifically and expressly noted. Our report includes all of the tests requested by you and the results thereof. You shall have thirty days from receipt of this report to request additional testing of the samples or to notify us of any errors or omissions relating to our report, provided, however, such notice shall be in writing and shall specifically address the issue you wish to raise. A failure to raise such issue within the prescribed time shall constitute your unqualified acceptance of the completeness of this report, the tests conducted and the correctness of the report contents.



26dB Bandwidth of Fundamental Emission

Test Requirement:	FCC 47 CFR 15.227
Test Method:	ANSI C63.4:2003 (Section 13.1.7)
Test Date(s):	2011-06-18
Temperature:	32.0 °C
Humidity:	65.0 %
Atmospheric Pressure:	100.8 kPa
Mode of Operation:	Transmission mode
Tested Voltage:	3Vd.c. ("AA" size battery x 2)

Test Method:

The bandwidth is measured at an amplitude level reduced from the reference level by a specified ratio. The reference level is the level of the highest amplitude signal observed from the transmitter at the fundamental frequency. Once the reference level is established, the equipment is conditioned with typical modulating signal to produce the worst-case (i.e. the widest) bandwidth.

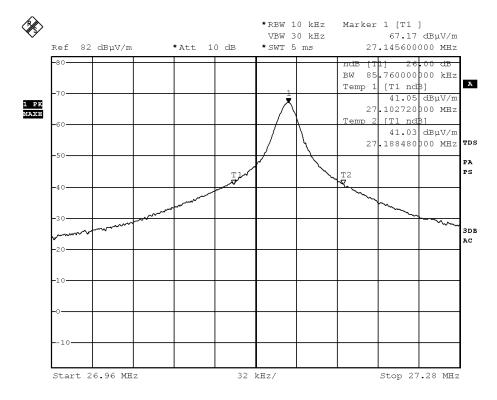
Limits for 26dB Bandwidth of Fundamental Emission:

Frequency	26dB Bandwidth	Limits				
[MHz]	[KHz]	[MHz]				
27.1456	85.76	within 26.96 – 27.28				



Measurement Data :

Test Result of 26dB Bandwidth of Fundamental Emission: PASS



Date: 18.JUN.2011 15:18:49

BUREAU VERITAS HONG KONG LIMITED – Kowloon Bay Office 1/F Pacific Trade Centre, 2 Kai Hing Road, Kowloon Bay, Kowloon,HONG KONG Tel: +852 2331 0888 Fax: +852 2331 0889 www.cps.bureauveritas.com

This report is intended for your exclusive use. Any copying or replication of this report to or for any other person or entity, or use of our name or trademark, is permitted only with our prior written permission. Our report is limited to the test samples identified herein. The results set forth in this report are not necessarily indicative or representative of the statistical quality or characteristical quality or the statistical quality or the statistical quality or the statistical quality or the characteristical quality or the characteristical quality or the statistical quality or report includes all of the tests requested by you and the results thereof. You shall have thirty days from receipt of this report to request additional testing of the samples or to notify us of any errors or omissions relating to our report, provided, however, such notice shall be in writing and shall specifically address the issue you wish to raise. A failure to raise such issue within the prescribed time shall constitute your unqualified acceptance of the completeness of this report, the tests conducted and the correctness of the report contents.



Duty Cycle Correction During 100msec:

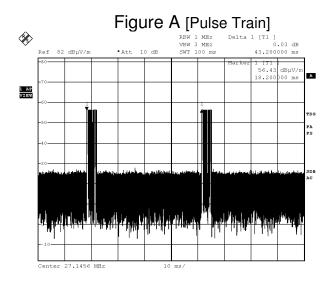
Each function key sends a different series of characters, but each packet period (43.2msec) never exceeds a series of (3.8msec) pulses. Assuming any combination of short and long pulses maybe obtained due to encoding the worst case transmit duty cycle would be considered (3.8msec) per 43.2msec = 8.8% duty cycle. Figure A through B shows the characteristics of the pulse train for one of these functions.

Remarks:

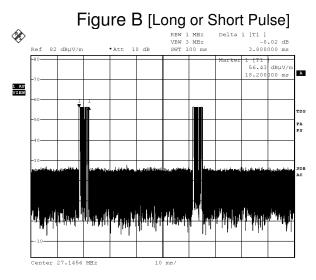
Duty Cycle Correction = 20Log(0.088) = -21.1dBFinally, -20dB is taken as the precedence.

The following figures [Figure A to Figure B] show the characteristics of the pulse train for one of these functions.





Date: 18.JUN.2011 15:20:27



Date: 18.JUN.2011 15:20:43

BUREAU VERITAS HONG KONG LIMITED – Kowloon Bay Office 1/F Pacific Trade Centre, 2 Kai Hing Road, Kowloon Bay, Kowloon,HONG KONG Tel: +852 2331 0888 Fax: +852 2331 0889 www.cps.bureauveritas.com



Photographs of EUT

Front View of the product




Inner Circuit Top View

Rear View of the product



Inner Circuit Bottom View





BUREAU VERITAS HONG KONG LIMITED – Kowloon Bay Office 1/F Pacific Trade Centre, 2 Kai Hing Road, Kowloon Bay, Kowloon,HONG KONG Tel: +852 2331 0888 Fax: +852 2331 0889 www.cps.bureauveritas.com



Battery compartment

Battery Cover



Top View of the product (Internal)





Bottom View of the product (Internal)



Antenna



BUREAU VERITAS HONG KONG LIMITED – Kowloon Bay Office 1/F Pacific Trade Centre, 2 Kai Hing Road, Kowloon Bay, Kowloon,HONG KONG Tel: +852 2331 0888 Fax: +852 2331 0889 www.cs.bureau.weritas.com www.cps.bureauveritas.com

This report is intended for your exclusive use. Any copying or replication of this report to or for any other person or entity, or use of our name or trademark, is permitted only with our prior written permission. Our report is limited to the test samples identified before name of tradentark, is perimited only into a pitor written permission. Our reports infinited to the test samples inclusive for the statistical quality or characteristics of the lot from which a test sample was taken or any similar or identical product unless specifically and expressly noted. Our report includes all of the tests requested by you and the results thereof. You shall have thirty days from receipt of this report to request additional testing of the samples or to notify us of any errors or omissions relating to our report, provided, however, such notice shall constitute your unqualified acceptance of the completeness of this report, the tests conducted and the correctness of the report protections. contents.



Measurement of Radiated Emission Test Set Up



***** End of Report *****

BUREAU VERITAS HONG KONG LIMITED – Kowloon Bay Office 1/F Pacific Trade Centre, 2 Kai Hing Road, Kowloon Bay, Kowloon,HONG KONG Tel: +852 2331 0888 Fax: +852 2331 0889 www.cps.bureauveritas.com

This report is intended for your exclusive use. Any copying or replication of this report to or for any other person or entity, or use of our name or trademark, is permitted only with our prior written permission. Our report is limited to the test samples identified herein. The results set forth in this report are not necessarily indicative or representative of the statistical quality or characteristical quality or the statistical quality or characteristical quality or the statistical quality or characteristical quality or the statistical quality or the statistical quality or the statistical quality or the characteristical quality or the statistical quality or the statistical quality or the statistical quality or report includes all of the tests requested by you and the results thereof. You shall have thirty days from receipt of this report to request additional testing of the samples or to notify us of any errors or omissions relating to our report, provided, however, such notice shall be in writing and shall specifically address the issue you wish to raise. A failure to raise such issue within the prescribed time shall constitute your unqualified acceptance of the completeness of this report, the tests conducted and the correctness of the report contents.