

SETUP PHOTOGRAPHS
This document contains 7 photographs

Photograph No.1
Setup for spurious emission field strength measurements in the anechoic chamber below 30 MHz



Photograph No.2
Setup for carrier field strength, spurious emission field strength measurements in the anechoic chamber in 30 – 1000 MHz range



Photograph No.3
Setup for carrier field strength, spurious emission field strength measurements in the anechoic chamber below 1000 MHz, EUT close view

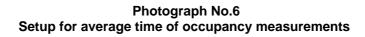


Photograph No.4
Setup for spurious emission field strength measurements in the anechoic chamber above 1000 MHz range



Photograph No.5 Setup for hopping parameters measurements







Photograph No.7 Setup for band edge emissions measurements

