Hong Kong Accreditation Service (HKAS) has accredited this laboratory under the Hong Kong Laboratory Accreditation Scheme (HOKLAS) for specific laboratory activities as listed in the HOKLAS directory of accredited laboratories. The results shown in this report were determined by this laboratory in accordance with its terms



#### **TEST REPORT**

Report Number: 13111014HKG-001

**Application** For

Class II Permissive Change of 47 CFR Part 15 Certification Class I Permissive Change of RSS-213 Issue 2 Equipment Certification

Unlicensed Personal Communication Service Devices/ 2 GHz License-exempt Personal Communications Service Devices

(Handset Unit)

FCC ID: EW780-9066-00

IC: 1135B-80906600

IC: 1135B-80914800

Prepared and Checked by:

Lau Chin Yu, Benny Lead Engineer

Approved by:

Nip Ming Fung, Melvin Assistant Manager

Januarx∕ 16, 2014

The test report only allows to be revised within the retention period unless further standard or the requirement was noticed

This report is for the exclusive use of Intertek's Client and is provided pursuant to the agreement between Intertek and its Client. Intertek's responsibility and liability are limited to the terms and conditions of the agreement. Intertek assumes no liability to any party, other than to the Client in accordance with the agreement, for any loss, expense or damage occasioned by the use of this report. Only the Client is authorized to permit copying or distribution of this report and then only in its entirety. Any use of the Intertek name or one of its marks for the sale or advertisement of the tested material, product or service must first be approved in writing by Intertek. The observations and test results in this report are relevant only to the sample tested. This report by itself does not imply that the material, product, or service is or has ever been under an Intertek certification program.

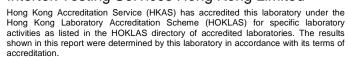
Hong Kong Accreditation Service (HKAS) has accredited this laboratory under the Hong Kong Laboratory Accreditation Scheme (HOKLAS) for specific laboratory activities as listed in the HOKLAS directory of accredited laboratories. The results shown in this report were determined by this laboratory in accordance with its terms of accreditation.



## **GENERAL INFORMATION**

Applicant Name:	VTech Telecommunications Ltd.
Applicant Address:	23/F., Tai Ping Industrial Centre, Block 1,
	57 Ting Kok Road, Tai Po,
	Hong Kong.
FCC Specification Standard:	FCC Part 15, October 1, 2012 Edition
FCC ID:	EW780-9066-00
FCC Model(s):	CS6719, CS6719-15, CS6719-16, CS6719-
	17, CS6719-2, CS6719-26, CS6719-3,
	CS6719-4, CS6719-5, CS671Z-XY,
	CS6709, CS670Z-XY, CS6729, CS6729-2,
	CS6729-26, CS6729-3, CS6729-4,
	CS6729-5, CS672Z-XY, CS6829, CS6829-
	2, CS6829-3, CS6829-4, CS682Z-XY,
	CS6758-3, CS6759, CS6759-2, CS675Z-
	XY, CS6858-3, CS6859, CS6859-2,
	CS6859-3, CS6859-4, CS685Z-XY
IC Specification Standard:	RSS-213 Issue 2, December 2005
	RSS-Gen Issue 3, December 2010
IC:	1135B-80906600
IC Model(s):	CS6719, CS6719-15, CS6719-16, CS6719-
	17, CS6719-2, CS6719-26, CS6719-3,
	CS6719-4, CS6719-5, CS6709, CS6729,
	CS6729-2, CS6729-26, CS6729-3,
	CS6729-4, CS6729-5, CS6829, CS6829-2,
	CS6829-3, CS6829-4
IC:	1135B-80914800
IC Model(s):	CS6758-3, CS6759, CS6759-2;
	CS6858-3, CS6859, CS6859-2, CS6859-3,
Time of FUT:	CS6859-4;
Type of EUT:	Unlicensed Personal Communications
Description of EUT	Service Devices
Description of EUT:	1.9GHz DECT Cordless Phone - Handset
Serial Number:	N/A
Sample Receipt Date:	November 27, 2013
Date of Test:	January 09, 2014
Report Date:	January 16, 2014
Environmental Conditions:	Temperature: +10 to 40°C
	Humidity: 10 to 90%

Test Report Number: 13111014HKG-001





## **Table of Contents**

1.0 Test Results Summary & Statement of Compliance	4
1.1 Summary of Test Results	
1.2 Statement of Compliance	
2.0 General Description	6
2.1 Product Description	6
2.2 Purpose of Change	6
2.3 Test Methodology	7
2.4 Test Facility	7
3.0 System Test Configuration	9
3.1 Justification	9
3.2 EUT Exercising Software	10
3.3 Details of EUT and Description of Accessories	10
3.4 Measurement Uncertainty	10
4.0 Measurement Results	12
4.1 Emissions Outside the Sub-Band	12
4.1.1 Radiated Emissions Configuration Photographs	13
4.1.2 Radiated Emissions Data	13
4.1.3 Field Strength Calculation	
4.1.4 Average Factor Calculation and Transmitter ON Time Measurements	
4.2 AC Power Line Conducted Emissions	19
5.0 Equipment List	21

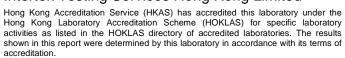
Test Report Number: 13111014HKG-001

Hong Kong Accreditation Service (HKAS) has accredited this laboratory under the Hong Kong Laboratory Accreditation Scheme (HOKLAS) for specific laboratory activities as listed in the HOKLAS directory of accredited laboratories. The results shown in this report were determined by this laboratory in accordance with its terms of accreditation



# EXHIBIT 1 TEST RESULTS SUMMARY & STATEMENT OF COMPLIANCE

Test Report Number: 13111014HKG-001





### 1.0 Test Results Summary & Statement of Compliance

#### 1.1 Summary of Test Results

General Technical Requirements					
Test Items	RSS-213 / RSS-Gen <sup>#</sup> Clause	FCC Part 15 Section	Test Procedure ANSI C63.17 / ANSI C63.4	Results	Details see section
AC Power Line Conducted Emissions from EUT	6.3	15.315	7 *	Pass	4.2
Emissions Outside the Sub-Band	6.7.1	15.323(d)	6.1.6.2	Pass	4.1

## 1.2 Statement of Compliance

The equipment under test is found to be complying with the following standards:

FCC Part 15, October 1, 2012 Edition RSS-213 Issue 2, December 2005 RSS-Gen Issue 3, December 2010

Test Report Number: 13111014HKG-001 Page 4 of 21

Hong Kong Accreditation Service (HKAS) has accredited this laboratory under the Hong Kong Laboratory Accreditation Scheme (HOKLAS) for specific laboratory activities as listed in the HOKLAS directory of accredited laboratories. The results shown in this report were determined by this laboratory in accordance with its terms of



# **EXHIBIT 2 GENERAL DESCRIPTION**

Test Report Number: 13111014HKG-001 Page 5 of 21

Hong Kong Accreditation Service (HKAS) has accredited this laboratory under the Hong Kong Laboratory Accreditation Scheme (HOKLAS) for specific laboratory activities as listed in the HOKLAS directory of accredited laboratories. The results shown in this report were determined by this laboratory in accordance with its terms of accreditation



#### 2.0 General Description

### 2.1 Product Description

The CS6729-2 is a 1.9GHz DECT Cordless Phone - Handset. It operates at frequency range of 1921.536MHz to 1928.448MHz with 5 channels (1921.536MHz, 1923.264MHz, 1924.992MHz, 1926.720MHz and 1928.448MHz). The Handset is powered by a Ni-MH type rechargeable battery pack (2.4V).

The antenna used in handset is integral, and the test sample is a prototype.

For FCC, The Model(s): CS6719, CS6719-15, CS6719-16, CS6719-17, CS6719-2, CS6719-26, CS6719-3, CS6719-4, CS6719-5, CS6712-XY, CS6709, CS670Z-XY, CS6729, CS6729-26, CS6729-3, CS6729-4, CS6729-5, CS672Z-XY, CS6829, CS6829-2, CS6829-3, CS6829-4, CS682Z-XY, CS6758-3, CS6759, CS6759-2, CS675Z-XY, CS6858-3, CS6859, CS6859-2, CS6859-3, CS6859-4 and CS685Z-XY are the same as the Model: CS6729-2 in electrical designs including software & firmware, PCB layout and construction design/physical design/enclosure. The only differences between these models are model number, color, package material, number of Handset and extra charger to be sold for marketing purpose. Suffix (X) indicates any alphanumeric character or blank is presenting number of handset and charger. Suffix (Y) indicates any alphanumeric character or blank is presenting different color of enclosure. Suffix (Z) indicates any alphanumeric character is presenting different packaging material.

For IC, The Model(s): CS6719, CS6719-15, CS6719-16, CS6719-17, CS6719-2, CS6719-26, CS6719-3, CS6719-4, CS6719-5, CS6709, CS6729, CS6729-26, CS6729-3, CS6729-4, CS6729-5, CS6829, CS6829-2, CS6829-3, CS6829-4, CS6758-3, CS6759, CS6759-2, CS6858-3, CS6859, CS6859-2, CS6859-3 and CS6859-4 are the same as the Model: CS6729-2 in electrical designs including software & firmware, PCB layout and construction design/physical design/enclosure. The only differences between these models are model number, color, package material, number of Handset and extra charger to be sold for marketing purpose.

#### 2.2 Purpose of Change

The purpose of change is saved with filename: product change.pdf

Test Report Number: 13111014HKG-001

Hong Kong Accreditation Service (HKAS) has accredited this laboratory under the Hong Kong Laboratory Accreditation Scheme (HOKLAS) for specific laboratory activities as listed in the HOKLAS directory of accredited laboratories. The results shown in this report were determined by this laboratory in accordance with its terms of accreditation



#### 2.3 Test Methodology

The radiated emission measurements for unintentional radiator (if any) was performed according to the test procedures specified in ANSI C63.4 (2009). All radiated measurements were performed in Open Area Test Sites. Preliminary scans were performed in the Open Area Test Sites only to determine worst case modes. All radiated tests were performed at an antenna to EUT distance of 3 meters, unless stated otherwise in the "Justification Section" of this Application. All other measurements were made in accordance with the procedures in 47 CFR Part 2 / RSS-Gen Issue 3 (2010).

#### 2.4 Test Facility

The open area test site facility used to collect the radiated data is at Rooftop of Intertek Testing Services Hong Kong Ltd., which is located at Garment Centre, 576 Castle Peak Road, Kowloon, Hong Kong. This test facility and site measurement data have been fully placed on file with FCC and Industry Canada.

Test Report Number: 13111014HKG-001 Page 7 of 21

Hong Kong Accreditation Service (HKAS) has accredited this laboratory under the Hong Kong Laboratory Accreditation Scheme (HOKLAS) for specific laboratory activities as listed in the HOKLAS directory of accredited laboratories. The results shown in this report were determined by this laboratory in accordance with its terms of



# **EXHIBIT 3** SYSTEM TEST CONFIGURATION

Test Report Number: 13111014HKG-001 Page 8 of 21

Hong Kong Accreditation Service (HKAS) has accredited this laboratory under the Hong Kong Laboratory Accreditation Scheme (HOKLAS) for specific laboratory activities as listed in the HOKLAS directory of accredited laboratories. The results shown in this report were determined by this laboratory in accordance with its terms of accreditation



# 3.0 **System Test Configuration**

#### 3.1 Justification

For emissions testing, the equipment under test (EUT) was set up to transmit continuously in burst mode with pseudo-random data to simplify the measurement methodology. Care was taken to ensure proper power supply voltages during testing. During testing, all cables (if any) were manipulated to produce worst-case emissions.

The handset was powered by a fully charged battery.

For the measurements, the EUT was attached to a plastic stand if necessary and placed on the wooden turntable. If the EUT is attached to accessories, they were connected and operational (as typical as possible).

The signal was maximized through rotation and placement in the three orthogonal axes. The antenna height and polarization were varied during the search for maximum signal level. The antenna height was varied from 1 to 4 meters. Detector function was in peak mode. Radiated emissions are taken at three meters unless the signal level was too low for measurement at that distance. If necessary, a pre-amplifier was used and/or the test was conducted at a closer distance.

For UPCS transmitter radiated measurement, the spectrum analyzer resolution bandwidth was approximately 1% of EUT emission bandwidth, unless otherwise specified.

Radiated emission measurements for UPCS transmitter were performed from the lowest radio frequency signal generated in the device which is greater than 9 kHz to the tenth harmonic of the highest fundamental frequency or to 40 GHz, whichever is lower.

RF module and antenna for handset of CS6729-2 is the same with original/previous granted model CS6729-2. Therefore conducted emission measurement for emission bandwidth, peak transmit power, power spectral density, unwanted emission inside the sub-band, jitter, frame repetition stability, carrier stability and listen before transmit requirements for CS6729-2 are skipped.

All relevant operation modes have been tested, and the worst case data is included in this report.

Test Report Number: 13111014HKG-001 Page 9 of 21

Hong Kong Accreditation Service (HKAS) has accredited this laboratory under the Hong Kong Laboratory Accreditation Scheme (HOKLAS) for specific laboratory activities as listed in the HOKLAS directory of accredited laboratories. The results shown in this report were determined by this laboratory in accordance with its terms of accreditation



### 3.2 EUT Exercising Software

The EUT exercise program (if any) used during radiated testing was designed to exercise the various system components in a manner similar to a typical use.

#### 3.3 Details of EUT and Description of Accessories

#### Details of EUT:

A battery (provided with the unit) was used to power the device. Their descriptions are listed below.

- (1) A "Ni-MH" Type Rechargeable Battery Pack (2.4V, 300mAh) Model: BT162342/BT262342, Brand: Corun (Supplied by Client)
- (2) A "Ni-MH" Type Rechargeable Battery Pack (2.4V, 300mAh) Model: BT162342/BT262342, Brand: Coslight (Supplied by Client)
- (3) A "Ni-MH" Type Rechargeable Battery Pack (2.4V, 300mAh) Model: BT162342/BT262342, Brand: Sanik (Supplied by Client)
- (4) A "Ni-MH" Type Rechargeable Battery Pack (2.4V, 300mAh) Model: BT162342/BT262342, Brand: GP (Supplied by Client)
- (5) A "Ni-MH" Type Rechargeable Battery Pack (2.4V, 400mAh) Model: BT183342/BT283342, Brand: Corun (Supplied by Client)

#### Description of Accessories:

(1) Base Unit, Model: CS6729-2, FCC ID: EW780-9066-00 (Supplied by Client)

#### 3.4 Measurement Uncertainty

When determining of the test conclusion, the Measurement Uncertainty of test has been considered.

Uncertainty and Compliance - Unless the standard specifically states that measured values are to be extended by the measurement uncertainty in determining compliance, all compliance determinations are based on the actual measured value.

Test Report Number: 13111014HKG-001 Page 10 of 21

Hong Kong Accreditation Service (HKAS) has accredited this laboratory under the Hong Kong Laboratory Accreditation Scheme (HOKLAS) for specific laboratory activities as listed in the HOKLAS directory of accredited laboratories. The results shown in this report were determined by this laboratory in accordance with its terms of



# **EXHIBIT 4 TEST RESULTS**

Test Report Number: 13111014HKG-001 Page 11 of 21

Hong Kong Accreditation Service (HKAS) has accredited this laboratory under the Hong Kong Laboratory Accreditation Scheme (HOKLAS) for specific laboratory activities as listed in the HOKLAS directory of accredited laboratories. The results shown in this report were determined by this laboratory in accordance with its terms of accreditation



#### 4.0 Measurement Results

4.1 Emissions Outside the Sub-Band, FCC Rule 15.323(d) / RSS-213 Clause 6.7.1:

Emissions outside the sub-band shall be attenuated below a reference power of 112 mW (20.5 dBm) as follows:

- 1. 30 dB between the band edge and 1.25 MHz above or below the band;
- 2. 50 dB between 1.25 and 2.5 MHz above or below the band; and
- 60 dB at 2.5 MHz or greater above or below the band, or shall meet the requirement of FCC Rule 15.319(g) which shall not exceed the limits of FCC Rule 15.209 / RSS-210 Clause 2.5.

Example: Calculation of Limit for emissions between the band edge and 1.25 MHz (1920.000 – 1918.750 MHz)

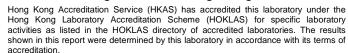
The emissions shall not exceed the Limit: 20.5 dBm - 30 dB = -9.5 dBm

Measurements are made in accordance with ANSI C63.17 sub-clause 6.1.6.2. Radiated emissions test method is used. Emissions that are directly caused by digital circuits in the transmit path and transmitter portion are measured.

#### Test Results:

Channel	Carrier Frequency (MHz)	Measured Band (MHz)	Limit (dBm)	Results
		1920.000 - 1918.750	-9.5	Pass
		1918.750 - 1917.500	-29.5	Pass
Lowest	1921.536	0.009 - 1917.500 & 1932.500 - 19300.000	-39.5 / FCC Rule 15.209 / RSS-210 Clause 2.5	Pass
		1930.000 - 1931.250	-9.5	Pass
		1931.250 - 1932.500	-29.5	Pass
Highest	1928.448	0.009 - 1917.500 & 1932.500 - 19300.000	-39.5 / FCC Rule 15.209 / RSS-210 Clause 2.5	Pass

Test Report Number: 13111014HKG-001 Page 12 of 21





### 4.1.1 Radiated Emissions Configuration Photographs:

Worst Case Radiated Emission at

3856.896 MHz

The worst case radiated emission configuration photographs are saved with filename: config photos.pdf

#### 4.1.2 Radiated Emissions Data:

Data are included of the worst case configuration (the configuration which resulted in the highest emission levels). A sample calculation, configuration photographs and data tables of the emissions are included. All measurements were performed with peak detection unless otherwise specified.

The data in table 1-3 list the significant emission frequencies, the limit and the margin of compliance.

Judgement:

Passed by 5.1 dB margin

Test Report Number: 13111014HKG-001

Hong Kong Accreditation Service (HKAS) has accredited this laboratory under the Hong Kong Laboratory Accreditation Scheme (HOKLAS) for specific laboratory activities as listed in the HOKLAS directory of accredited laboratories. The results shown in this report were determined by this laboratory in accordance with its terms of accreditation



Mode: Transmission

#### Table 1

# Radiated Emissions Data Pursuant To FCC Part 15 Section 15.323 (d) / RSS-213 Clause 6.7.1 Emissions Requirements

#### **Lowest Channel**

Polarization	Frequency	Measured	Power	Margin
	(MHz)	Power	Limit	(dB)
		(dBm)	(dBm)	
V	1917.101	-51.6	-39.5	-12.1
V	1917.869	-46.7	-29.5	-17.2
V	1919.850	-41.7	-9.5	-32.2
Н	3843.072	-44.7	-39.5	-5.2
Н	5764.608	-44.9	-39.5	-5.4
Н	7686.144	-45.4	-39.5	-5.9
Н	9607.680	-45.7	-39.5	-6.2
Н	11529.216	-45.9	-39.5	-6.4

#### NOTES:

- 1. Peak detector is used for the emission measurement.
- 2. All measurements were made at 3 meters.
- 3. Negative value in the margin column shows emission below limit.

Test Report Number: 13111014HKG-001

Hong Kong Accreditation Service (HKAS) has accredited this laboratory under the Hong Kong Laboratory Accreditation Scheme (HOKLAS) for specific laboratory activities as listed in the HOKLAS directory of accredited laboratories. The results shown in this report were determined by this laboratory in accordance with its terms of



Mode: Transmission

#### Table 2

# **Radiated Emissions Data** Pursuant To FCC Part 15 Section 15.323 (d) / RSS-213 Clause 6.7.1 **Emissions Requirements**

#### **Highest Channel**

Polarization	Frequency (MHz)	Measured Power	Power Limit	Margin (dB)
		(dBm)	(dBm)	
V	1930.013	-41.8	-9.5	-32.3
V	1931.686	-46.6	-29.5	-17.1
V	1933.471	-52.8	-39.5	-13.3
Н	3856.896	-44.6	-39.5	-5.1
Н	5785.344	-45.1	-39.5	-5.6
Н	7713.792	-45.3	-39.5	-5.8
Н	9642.240	-45.6	-39.5	-6.1
Н	11570.688	-45.7	-39.5	-6.2

#### NOTES:

- Peak detector is used for the emission measurement.
- 2. All measurements were made at 3 meters.
- 3. Negative value in the margin column shows emission below limit.

Test Report Number: 13111014HKG-001 Page 15 of 21

Hong Kong Accreditation Service (HKAS) has accredited this laboratory under the Hong Kong Laboratory Accreditation Scheme (HOKLAS) for specific laboratory activities as listed in the HOKLAS directory of accredited laboratories. The results shown in this report were determined by this laboratory in accordance with its terms of accreditation.



Mode: Talk

Table 3

# Radiated Emissions Data Pursuant To FCC Part 15 Section 15.323 (d) / RSS-213 Clause 6.7.1 Emissions Requirements

Polarization	Frequency	Measured	Power	Margin
	(MHz)	Power	Limit	(dB)
	, ,	(dBm)	(dBm)	, ,
V	55.300	-63.6	-39.5	-24.1
V	110.600	-63.8	-39.5	-24.3
Н	165.900	-62.8	-39.5	-23.3
Н	221.200	-62.6	-39.5	-23.1
Н	276.500	-63.0	-39.5	-23.5
Н	331.800	-63.9	-39.5	-24.4

#### NOTES:

- 1. Peak detector is used for the emission measurement.
- 2. All measurements were made at 3 meters.
- 3. Negative value in the margin column shows emission below limit.

Test Report Number: 13111014HKG-001

# Issuing Laboratory:

# Intertek Testing Services Hong Kong Limited

Hong Kong Accreditation Service (HKAS) has accredited this laboratory under the Hong Kong Laboratory Accreditation Scheme (HOKLAS) for specific laboratory activities as listed in the HOKLAS directory of accredited laboratories. The results shown in this report were determined by this laboratory in accordance with its terms of accreditation



#### 4.1.3 Field Strength Calculation

The field strength is calculated by adding the reading on the Spectrum Analyzer to the factors associated with preamplifiers (if any), antennas, cables, pulse desensitization and average factors (when specified limit is in average and measurements are made with peak detectors). A sample calculation is included below.

$$FS = RA + AF + CF - AG + PD + AV$$

Where  $FS = Field Strength in dB\mu V/m$ 

RA = Receiver Amplitude (including preamplifier) in  $dB\mu V$ 

CF = Cable Attenuation Factor in dB

AF = Antenna Factor in dB AG = Amplifier Gain in dB

PD = Pulse Desensitization in dB AV = Average Factor in -dB

In the radiated emission table which follows, the reading shown on the data table may reflect the preamplifier gain. An example of the calculations, where the reading does not reflect the preamplifier gain, follows:

#### Example

Assume a receiver reading of 62.0 dB $\mu$ V is obtained. The antenna factor of 7.4 dB and cable factor of 1.6 dB is added. The amplifier gain of 29.0 dB is subtracted. The pulse desensitization factor of the spectrum analyzer is 0.0 dB, and the resultant average factor is -10.0 dB. The net field strength for comparison to the appropriate emission limit is 32.0 dB $\mu$ V/m. This value in dB $\mu$ V/m is converted to its corresponding level in  $\mu$ V/m.

 $RA = 62.0 dB\mu V$ 

AF = 7.4 dB

CF = 1.6 dB

 $AG = 29.0 \, dB$ 

PD = 0.0 dB

AV = -10 dB

 $FS = 62.0 + 7.4 + 1.6 - 29.0 + 0.0 + (-10.0) = 32.0 \text{ dB}\mu\text{V/m}$ 

Level in  $\mu$ V/m = Common Antilogarithm [(32.0 dB $\mu$ V/m)/20] = 39.8  $\mu$ V/m

Test Report Number: 13111014HKG-001

13111014HKG-(

Page 17 of 21



Hong Kong Accreditation Service (HKAS) has accredited this laboratory under the Hong Kong Laboratory Accreditation Scheme (HOKLAS) for specific laboratory activities as listed in the HOKLAS directory of accredited laboratories. The results shown in this report were determined by this laboratory in accordance with its terms of

4.1.4	Average Factor Calculation and Transmitter ON Time Measurements, FCC Rule 15.35(b, c) / RSS-Gen cl 4.5
[ ]	The EUT antenna output port was connected to the input of the spectrum analyzer. The analyzer center frequency was set to EUT RF channel carrier. The SPAN function on the analyzer was set to ZERO. The transmitter ON time was determined from the resultant time-amplitude display:
	Please refer to the attached plots for more details:
	The plots of Transmitter ON Time Measurements are as below.
[ ]	Please refer to the attached transmitter timing diagram that are provided by manufacturer
[×]	Not applicable - No average factor is required.
[ ]	Please refer to Technical Description (descri.pdf) for more details

Test Report Number: 13111014HKG-001 Page 18 of 21



Hong Kong Accreditation Service (HKAS) has accredited this laboratory under the Hong Kong Laboratory Accreditation Scheme (HOKLAS) for specific laboratory activities as listed in the HOKLAS directory of accredited laboratories. The results shown in this report were determined by this laboratory in accordance with its terms of accreditation.

4.2 AC Power Line Conducted Emissions, FCC Rule 15.315 / RSS-213 Clause 6.3:

The AC power line conducted emission shall not exceed the limits of FCC Rule 15.207 / Table 4 in RSS-Gen Clause 7.2.4.

Measurements are made in accordance with ANSI C63.4 sub-clause 7. Emissions that are directly caused by digital circuits in the transmit path and transmitter portion are measured.

[×]	Not applicable – EUT is only powered by battery for operation.
[ ]	EUT connects to AC power line. Emission Data is listed in following pages.
[ ]	Base Unit connects to AC power line and has transmission. Handset connects to AC power line (indirectly) but has no transmission. Emission Data of Base Unit is listed in following pages.
[ ]	Handset connects to AC power line (indirectly) only during charging. Emission Data is listed in following pages.

Test Report Number: 13111014HKG-001 Page 19 of 21

Hong Kong Accreditation Service (HKAS) has accredited this laboratory under the Hong Kong Laboratory Accreditation Scheme (HOKLAS) for specific laboratory activities as listed in the HOKLAS directory of accredited laboratories. The results shown in this report were determined by this laboratory in accordance with its terms of



# **EXHIBIT 5 EQUIPMENT LIST**

Test Report Number: 13111014HKG-001 Page 20 of 21

# Issuing Laboratory:

# Intertek Testing Services Hong Kong Limited

Hong Kong Accreditation Service (HKAS) has accredited this laboratory under the Hong Kong Laboratory Accreditation Scheme (HOKLAS) for specific laboratory activities as listed in the HOKLAS directory of accredited laboratories. The results shown in this report were determined by this laboratory in accordance with its terms of accreditation



# 5.0 **Equipment List**

#### 1) Radiated Emissions Test

,			
Equipment	EMI Test Receiver	Spectrum Analyzer	Double Ridged
			Guide Antenna
Registration No.	EW-2500	EW-2188	EW-1015
Manufacturer	R&S	AGILENTTECH	EMCO
Model No.	ESCI	E4407B	3115
Calibration Date	Mar. 22, 2013	Nov. 05, 2012	Mar. 05, 2013
Calibration Due Date	Feb. 28, 2014	Feb. 05, 2014	Sep 05, 2014

Equipment	Log Periodic	Biconical Antenna	Broad-Band Horn
	Antenna	20MHz to 200MHz	Antenna with
			frequency range
			14G - 40GHz
Registration No.	EW-0447	EW-2512	EW-1679
Manufacturer	EMCO	EMCO	SCHWARZBECK
Model No.	3146	3104C	BBHA9170
Calibration Date	Aug. 19, 2013	Jun. 25, 2013	Apr. 1, 2013
Calibration Due Date	Feb. 19, 2015	Dec. 25. 2014	Apr. 1. 2014

#### **END OF TEST REPORT**

Test Report Number: 13111014HKG-001