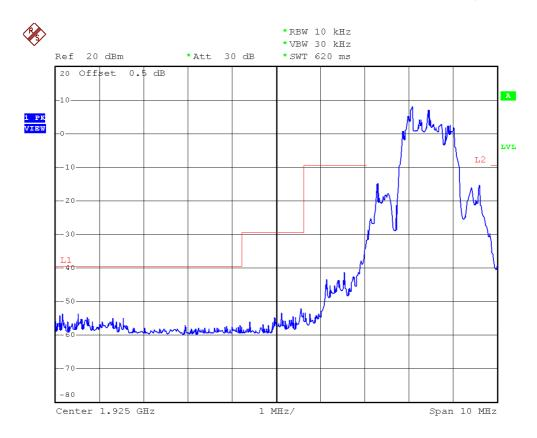
## INTERTEK TESTING SERVICES

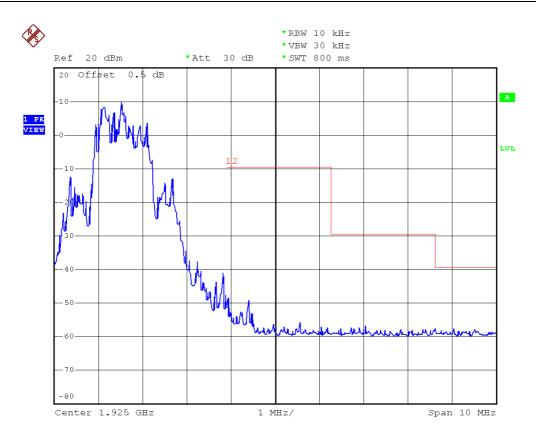


Plot 4A. Lowest Channel Unwanted Emission Inside the Sub-Band (Traffic Carrier)

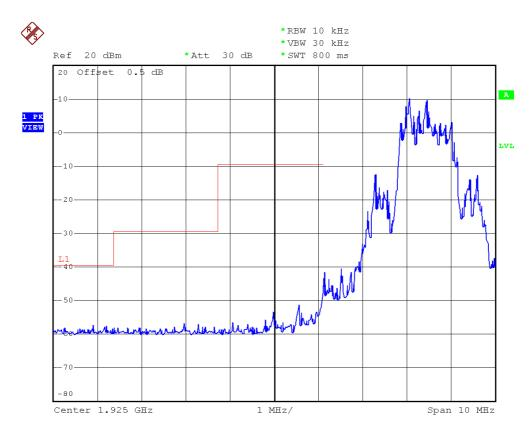


Plot 4B. Highest Channel Unwanted Emission Inside the Sub-Band (Traffic Carrier)

## INTERTEK TESTING SERVICES



Plot 4C. Lowest Channel Unwanted Emission Inside the Sub-Band (Dummy Carrier)



Plot 4D. Highest Channel Unwanted Emission Inside the Sub-Band (Dummy Carrier)