TEST SETUP PHOTOGRAPHS

Conducted Emissions Front View For Adapter GQ06-060040-ZU



Conducted Emissions Side View For Adapter GQ06-060040-ZU



Conducted Emissions Front View For Adapter VT05UUS06040



Conducted Emissions Side View For Adapter VT05UUS06040



Conducted Emissions Front View For Adapter A318-060040W-US1



Conducted Emissions Side View For Adapter A318-060040W-US1



Conducted Emissions Front View For Adapter E004-1A060040VU



Conducted Emissions Side View For Adapter E004-1A060040VU



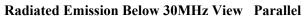
Conducted Emissions Front View For Adapter DSA-3PFM-05 BUS 060040




Conducted Emissions Side View For Adapter DSA-3PFM-05 BUS 060040




For Adapter GQ06-060040-ZU





Radiated Emission Below 30MHz View Perpendicular




Radiated Emission Below 30MHz View Ground-parallel



Radiated Emission Below 1GHz View



For Adapter VT05UUS06040
Radiated Emission Below 30MHz View Parallel





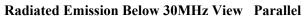
Radiated Emission Below 30MHz View Ground-parallel




Radiated Emission Below 1GHz View



For Adapter A318-060040W-US1





Radiated Emission Below 30MHz View Perpendicular



Radiated Emission Below 30MHz View Ground-parallel





Radiated Emission Below 1GHz View




For Adapter E004-1A060040VU

Radiated Emission Below 30MHz View Parallel






Radiated Emission Below 30MHz View Ground-parallel




Radiated Emission Below 1GHz View



For Adapter DSA-3PFM-05 BUS 060040 Radiated Emission Below 30MHz View Parallel





Radiated Emission Below 30MHz View Ground-parallel



Radiated Emission Below 1GHz View



