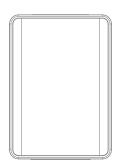
Model: iCVBT20 QSG - US English Model: ICVB120 das - US English size: 408mm(W) x 150mm(H) Folded Size: 102 x 150 mm Mat'l: 85gsm, W F paper, 1C + 1C Color: Black text on white background Oct. 22, 20.



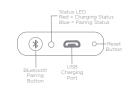
# iHome Beauty PORTABLE



iCVBT20 **Quick Start Guide** 

## Charging the Mirror

Connect the included USB charging cable to the micro USB Charging Port on the back of the unit, and the standard end to a powered USB port.





# Status LED

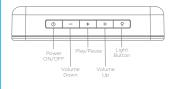
(BC)

BATTERY STATUS		
0	RED	charging
•	OFF	fully charged
.0,	RED	low battery (fast flash)

# BLUETOOTH STATUS BLUE pairing (fla

# Light Function

Press and hold the **Light Button** to turn the light ON or OFF. (Lights are independent from Power ON/OFF.)



· Press the Light Button to select a brightness level

Note: When not connected to the charger, the mirror light runs on a timer that will automatically power off after 60 minutes.

### **Audio Function**



Press and hold power button to turn speaker ON or OFF (located on top of mirror)



- pair manually:
  When mirror is ON, press and hold the
  Bluetooth Pairing Button (located on back
  of mirror) to enter pairing mode.
- Select 'iHome PORTABLE' on your device's Bluetooth menu to connect



Press to play / pause Bluetooth audio
Quick press twice for Next Track
Quick press three times for Previous Track

Press to lower or raise volume

Note: If no audio is playing for 60 minutes, the unit will automatically power off to conserve the battery.

To reset Bluetooth settings, press and hold the **Bluetooth Pairing Button** for 10 seconds.

### Adjusting the Mirror



### Reset

In the event of interrupted operation, use the extended wire of a paper clip or other thin tool to push in the **Reset Button** on the back of the unit.

### Maintenance

This unit comes with a cleaning cloth to keep the mirror smudge free. (If more cleaning is needed, unplug the uni and wipe down with a slightly damp cloth.)

### WARNING/DISPOSAL OF UNIT

# GENERAL BATTERY PRECAUTIONS Street fill annears to be leaking, discolored, deformed, or in any

The second and the second seco

# Always keep batteries out or one result. IMPORTANT SAFETY INSTRUCTIONS The resulting road and follow all instructions and keep

- uctions.

   This product should be situated away from heat sources such as radiators, registers, stoves or other appliances (including amplifiers) that produce heat. research required to the superior of the produce heat. The product during lightning storms or when suneed for long periods of time to the product during lightning storms or when suneed for long periods of time storms. The product during lightning storms or when suneed for long periods of time storms or the product during lightning storms or when suneed to be supported by qualified service and subsequently applied service and subsequently supported to the product during the product during the product storms or t

le. unit is to be unused for an extended period of time, such as a month or longer, the unit fully before storage. Is use a UL/ETL certified charging adapter (not included), and the supplied USB or cable.

harging cable.

Sullight: Never place the mirror in or expose the mirror to direct sunlight. The sun's rays an reflect to become focused and cause excessive heat and/or fire. Do not use mirror in incret sunlight as reflected sunlight could injure eyes.

FCC Information L. complies with Part 15 of the FCC Rules, operation is subject to the foll

This device complies with Part II of the PCE Rivies, operation is subject to the following box conditions: 
one conditions: 
one conditions: 
one of the condition of the condit

This equipment complex with IC RSS-102 radiation seposure limits set forth for an uncontrolled environment-excession. Limited Technologist Chat Congly with This device contain. Licenscience Conditions: Limited Season (1997) that congly with Operation is subject to the following two conditions: Limited Season (1997) that congly with (1) This device may not cause interference. (1) This device material accept any interference, including interference that may 10 This device material accept any interference, including interference that may the device comply with ISED RF exposure requirement, users can obtain Canadian Information on RF exposure or organization.

Tout changement ou modification non expressément approuvé par la partie responsable de la conformité pout annuler l'autorité de l'utilisateur à utiliser l'équipement.
CAN ICES-3(B) / NMB-3(B)

### Limited One Year Warranty

iHome Products, a division of SDI Technologies Inc. (hereafter referred to as SDI), warrants this product to be free from defects in workmanship and materials, under normal use and conditions, for a period of one (1) year from the date of original

normal use and conditions, for a period of one (1) year from the date of original purchase.

Journal of the property of the pr

© 2020 SDI Technologies, Inc. All rights reserved. Questions? Visit www.ihome.com