



## **TEST REPORT**

EUT Description	WLAN and BT, 2x2 PCle M.2 2230 adapter card
Brand Name	Intel® Wireless-AC 9560
Model Name	9560NGW
FCC ID IC ID	PD99560NG 1000M-9560NG
Date of Test Start/End	2017-06-28 / 2017-06-30
Features	802.11 a/b/g/n/ac Wireless LAN + Bluetooth 5 (see section 5)
Applicant	Intel Mobile Communications
Address	100 Center Point Circle, Suite 200 Columbia, South Carolina 29210 USA
Contact Person	Steven Hackett
Telephone/Fax/ Email	steven.c.hackett@intel.com
	500 050 Till (5 D ) (555
Reference Standards	FCC CFR Title 47 Part 15E RSS-247 issue 2 (see section 1)
Test Report identification	170524-02.TR06
Revision Control	Rev. 00 This test report revision replaces any previous test report revision (see section 8)
	ced in full, without written approval of the laboratory.
Issued by	Reviewed by

Gregory ROUSTAN (Test Engineer Lead)

Olivier FARGANT (Technical Manager)

Intel Mobile Communications France S.A.S – WRF Lab 425 rue de Goa – Le Cargo B6 - 06600, Antibes, France Tel. +33493001400 / Fax +33493001401

# **Table of Contents**

1.	Standards, reference documents and applicable test methods	3
2.	General conditions, competences and guarantees	3
3.	Environmental Conditions	3
4.	Test samples	3
5.	EUT Features	
6.	Remarks and comments	4
7.	Test Verdicts summary	5
	7.1. DYNAMIC FREQUENCY SELECTION	
8.	Document Revision History	5
	nex A. Test & System Description	
	A.1 MEASUREMENT SYSTEM	
Α	A.2 TEST EQUIPMENT LIST	7
Α	A.3 MEASUREMENT UNCERTAINTY EVALUATION	7
Anr	nex B. Test Results	8
В	3.1 TEST CONDITIONS	8
В	3.2 TEST RESULTS FOR DYNAMIC FREQUENCY SELECTION (DFS)	8
Anr	nex C. Photographs	11
С	C.1 TEST SAMPLE	11

#### 1. Standards, reference documents and applicable test methods

- 1. FCC 47 CFR part 15 Subpart E Unlicensed National Information Infrastructure Devices.
- 2. FCC OET KDB 905462 D02 UNII DFS Compliance Procedures New Rules v02 Compliance Measurement procedures for Unlicenced-National Information Infrastructure Devices Operating in the 5250-5350 MHz and 5470-5725 MHz Bands Incorporating Dynamic Frequency Selection.
- 3. RSS-247 Issue 2 Digital Transmission Systems (DTSs), Frequency Hopping Systems (FHSS) and Licence-Exempt Local Area Network (LE-LAN) Devices
- 4. ANSI C63.10-2013 American National Standard of Procedures for Compliance Testing of Unlicensed Wireless Devices.

#### 2. General conditions, competences and guarantees

- ✓ Intel Mobile Communications France SAS Wireless RF Lab (Intel WRF Lab) is an ISO/IEC 17025:2005 testing laboratory accredited by the American Association for Laboratory Accreditation (A2LA) with the certificate number 3478.01.
- ✓ Intel Mobile Communications France SAS Wireless RF Lab (Intel WRF Lab) is an Accredited Test Firm recognized by the FCC, with Designation Number FR0011.
- ✓ Intel Mobile Communications France SAS Wireless RF Lab (Intel WRF Lab) is a Registered Test Site listed by IC, with IC Assigned Code 1000Y.
- ✓ Intel WRF Lab only provides testing services and is committed to providing reliable, unbiased test results and interpretations.
- ✓ Intel WRF Lab is liable to the client for the maintenance of the confidentiality of all information related to the item under test and the results of the test.
- ✓ Intel WRF Lab has developed calibration and proficiency programs for its measurement equipment to ensure correlated and reliable results to its customers.
- ✓ This report is only referred to the item that has undergone the test.
- This report does not imply an approval of the product by the Certification Bodies or competent Authorities.

#### 3. Environmental Conditions

✓ At the site where the measurements were performed the following limits were not exceeded during the tests:

Temperature	23 °C ±3 °C
Humidity	50 % ± 20 %

#### 4. Test samples

Sample	Control #	Description	Model	Serial #	Date of receipt
	170524-02.S04	Module	9560NGW	WFM: 3413E8900F1F	2017-05-24
#01	170524-02.S15	Extender Board	PCB00609_01	6092416-442	2017-05-30
	170000-01.S14	Laptop	Latitude E5470	90LKMC2	2017-05-30

#### 5. EUT Features

Brand Name	Intel® Wireless-AC 9560		
Model Name	9560NGW		
FCC ID	PD99560NG		
IC ID	1000M-9560NG		
Software Version	Proset 19.70.0		
Driver Version	99.0.28.6		
Prototype / Production	Production		
Supported Radios	802.11b/g/n 802.11a/n/ac	2.4GHz (2400.0 – 2483.5 MHz) 5.2GHz (5150.0 – 5350.0 MHz) 5.6GHz (5470.0 – 5725.0 MHz) 5.8GHz (5725.0 – 5850.0 MHz)	
	Bluetooth 5	2.4GHz (2400.0 – 2483.5 MHz)	
Antenna Information	Main WLAN: Slot antenna. WiFi 2.4GHz & 5GHz (DRTU CHAIN B) Aux WLAN: Slot antenna. WiFi 2.4GHz & 5GHz and BT (DRTU CHAIN A)		
Additional Information			

### 6. Remarks and comments

- The operating mode of the sample is client only without radar detection.
   The maximum antenna gain is 5dBi.

## 7. Test Verdicts summary

## 7.1. Dynamic frequency selection

FCC part	RSS part	Test name	Verdict
		Non Occupancy Period	Р
		DFS Detection Threshold	NA
		Channel Availability Check Time	NA
15.407 (h) (2)		Uniform Spreading	NA
	RSS-247 part 6.3	U-NII Detection Bandwidth	NA
		DFS Detection Threshold	NA
		Channel Closing Transmission Time	Р
		Channel Move Time	Р
		U-NII Detection Bandwidth	NA

## 8. Document Revision History

Revision #	Date	Modified by	Revision Details
Rev. 00	2017-07-06	B.Lavenant	First Issue



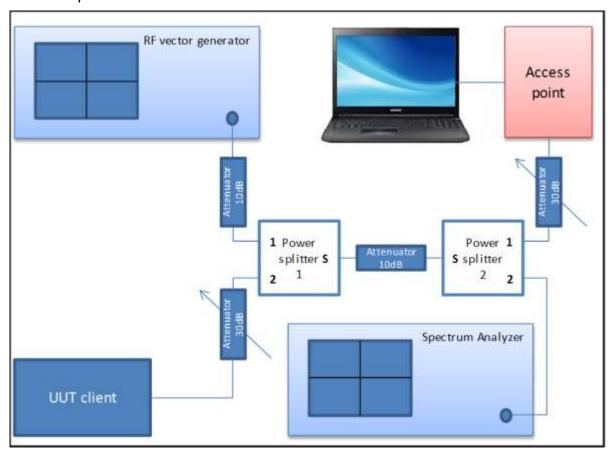
## Annex A. Test & System Description

#### A.1 Measurement System

Measurements were performed using the following setups, made in accordance to the general provisions of FCC KDB 905462 D02 UNII DFS Compliance Procedures New Rules v02.

The EUT was installed in a test fixture and this test fixture is connected to a laptop computer and AC/DC power adapter. A second laptop computer was used to configure the access point on the DFS channels; a channel was selected randomly by the access point. To enable channel loading, this second laptop computer is also used as a server host, a video was streamed on the EUT.

#### Conducted Setup



## A.2 Test Equipment List

### Conducted Setup

ID#	Device	Type/Model	Serial Number	Manufacturer	Cal. Date	Cal. Due Date
0318	Spectrum analyzer	FSV30	103310	Rohde & Schwarz	2016-09-19	2018-9-19
0017	Vector Signal Generator	SMJ100A	100458	Rohde & Schwarz	2015-10-21	2017-10-21
0261	Access point*	Aironet IOS	FTX134390GV	Cisco	NA	NA
	Laptop DELL	Lattitude E5440	-	DELL	NA	NA

### A.3 Measurement Uncertainty Evaluation

The system uncertainty evaluation is shown in the below table:

Measurement type	Uncertainty
Time domain	± 1 ms

## Annex B. Test Results

#### **B.1** Test Conditions

The EUT power supply was provided by the Extender test board,  $V_{nominal} = 3.3 \text{ V}_{DC}$ . The software PROSet/Wireless Intel® 19.70.0 was used to set the EUT in normal operation mode.

#### B.2 Test results for Dynamic Frequency Selection (DFS)

#### Test procedure

The conducted setup shown on *§A.2 Measurement system* was used to measure the Channel Closing Transmission Time and Channel Move Time.

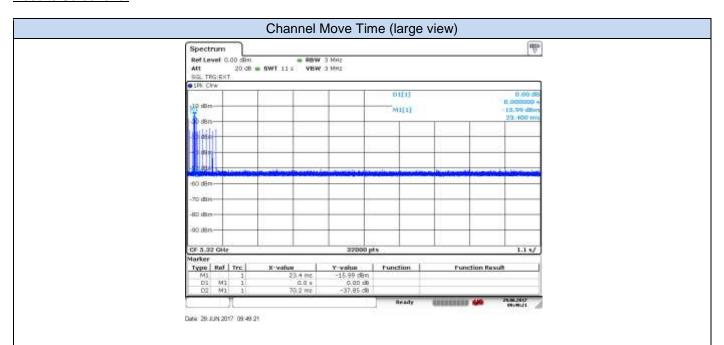
The Client Device (UUT) is set up to associate with the Master Device. The channel loading test file is streamed from the Master Device to the Client Device. Radar test waveforms generated with the vector signal generator are injected into the Master on the operating channel above the DFS detection threshold. Observations are done on the transmissions of the UUT at the end of the radar burst on the Operating Channel for a duration greater than 10 seconds. We measured the transmissions from the UUT during the observation time, after radar detection occurs the Channel Move Time and Channel Closing Transmission Time are recorded.

#### Results tables

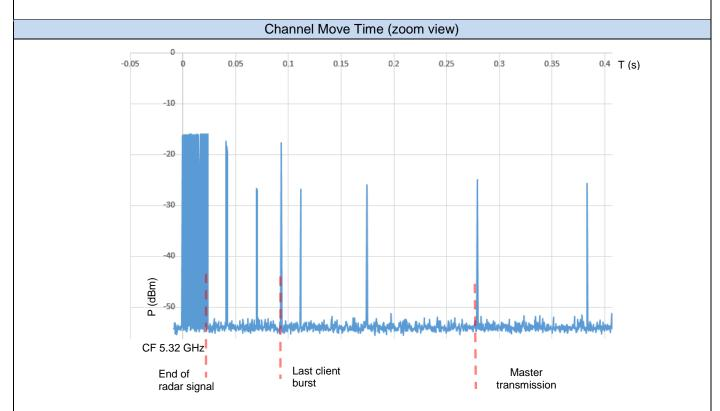
Tested Channel: 64, Frequency: 5320 MHz

Test item	Results	Limit
Channel Closing Transmission Time	< 70.2 ms	200 ms + an aggregate of 60ms over remaining 10 seconds period.
Channel Move Time	70.2 ms	10 seconds
Non-Occupancy Period	> 30 minutes	30 minutes

#### Results Screenshot



Marker M1 shows the end of the radar signal. Channel move time < 10s test PASS



This zoom picture is generated with MS Excel using post processing of the sampling trace.

Between end of radar signal and last client burst is the time to cease all transmissions on the current channel.

Channel closing transmission time < 70.2ms, test PASS Channel move time = 70.2ms, test PASS

