

PHOTOGRAPHS OF THE TEST CONFIGURATION

Conducted Emission Test Mode A





Reference No.: BDGE-WTW-P22031218_TSup Page No. 1 / 6



Mode B







Reference No.: BDGE-WTW-P22031218_TSup Page No. 2 / 6



Radiated Emission Test above 1GHz Mode A






Reference No.: BDGE-WTW-P22031218_TSup Page No. 3 / 6



Radiated Emission Test below 1GHz Mode A





Reference No.: BDGE-WTW-P22031218_TSup Page No. 4 / 6








Reference No.: BDGE-WTW-P22031218_TSup Page No. 5 / 6



DFS Test
Set UUT as Client without radar detection mode (Radar injected into Master)



Reference No.: BDGE-WTW-P22031218_TSup Page No. 6 / 6