EMC Test Lab

DOC. NO.: 577-500-976

FCC ID: EHAWANRIM802 REPORT NO: 20010120-1

Page 1 of 7

RIM R802D-2-O Radio, 6100, 6600, SAR Portable, Appendix C, Tablet Computer Photographs and Radio Installation

MEASUREMENT/TECHNICAL REPORT



Intermec Technologies Corporation Cellular Radio Module OEM From RIM 802

REPORT NO: 20010120-1

DATE: January 20, 2001

APPENDIX C

TABLET COMPUTER PHOTOGRAPHS AND RADIO INSTALLATION

EMC Test Lab

DOC. NO.: 577-500-976

FCC ID: EHAWANRIM802 REPORT NO: 20010120-1

Page 2 of 7

Photo 1: Shows a close-up view of the RIM802 radio installed within the 6100 tablet computer.




Photo 2: Shows the RIM802 radio within the 6100 showing the case back next to the opened unit.



EMC Test Lab

DOC. NO.: 577-500-976

FCC ID: EHAWANRIM802 REPORT NO: 20010120-1

Page 3 of 7

Photo 5: Shows the back view of the 6100 tablet computer.



Photo 6: Shows the top view of the 6100 with Mobile Mark antenna.



EMC Test Lab

DOC. NO.: 577-500-976


FCC ID: EHAWANRIM802 REPORT NO: 20010120-1

Page 4 of 7

Photo 7: Shows a close-up view of the RIM802 radio installed within the 6600 tablet computer.



Photo 8: Shows the RIM802 radio within the options compartment of the 6600, hard-drive lifted.



EMC Test Lab

DOC. NO.: 577-500-976

FCC ID: EHAWANRIM802 REPORT NO: 20010120-1

Page 5 of 7

Photo 9: Shows the 6600 hard-drive installed above the RIM802 radio.





Photo 10: Shows the back of the 6600 with the options compartment closed. Note, Centurion antenna is shown.



EMC Test Lab

DOC. NO.: 577-500-976

FCC ID: EHAWANRIM802 REPORT NO: 20010120-1

Page 6 of 7

Photo 11: Shows the back view of the 6600 tablet computer.



Photo 12: Shows the top view of the 6600, this unit also has the optional GPS antenna.



EMC Test Lab

DOC. NO.: 577-500-976

FCC ID: EHAWANRIM802 REPORT NO: 20010120-1

Page 7 of 7

Photo 13: Shows the 6600 within the vehicle dock and the remote antenna connected.

