
#### SAR TEST SETUP PHOTOS - HEAD

Left Cheek




Left Tilt




#### SAR TEST SETUP PHOTOS - HEAD

Mit 2011

Right Cheek



Right Tilt



#### SAR TEST SETUP PHOTOS - BODY

XMit 2011.0

Front Body



Full Front



(Mit 2011.01

Left Body



Full Left



XMit 2011.01

Right Body



Full Right



#### SAR TEST SETUP PHOTOS - BODY

XMit 2011.01

Body with Accessory



Full with Accessory





Rev 12/09/2010

#### EUT Photos



Keypad Side



Rev 12/09/2010



Right Side





Left Side





Top-end



Rev 12/09/2010



Bottom-end





Back Side




Rev 12/09/2010



Back side - battery cover removed



Rev 12/09/2010





Rev 12/09/2010







EUT in Holster with Audio Snap-on accessory and headset





EUT with audio snap-on accessory and headset





EUT in same holster but with holster cup attached on the right side. No audio snap-on accessory connected



Y-Belt with Holster Cup attached





V10 headset



Rev 12/09/2010



Standard Audio Snap-on accessory



Rev 12/09/2010



Battery 1001AB01