



Maximum Peak Output Power Measurement Setup



Conducted Emissions at Antenna Terminal Setup



AC Conducted Emissions Measurement (Front View) Setup



AC Conducted Emissions Measurement (Rear View) Setup




Radiated Emissions Measurement (30-1000 MHz) (Front View) Setup



Radiated Emissions Measurement (30-1000 MHz) (Rear View) Setup



Radiated Emissions Measurement (1-26.5 GHz) (Front View) Setup



Radiated Emissions Measurement (1-26.5 GHz) (Rear View) Setup