Dell Latitude E6230/E6330 Setup and Features Information

About Warnings

 \wedge

WARNING: A WARNING indicates a potential for property damage, personal injury, or death.

Latitude E6230 Front and Back View

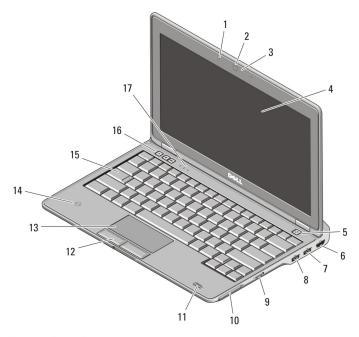


Figure 1. Front View

- 1. microphone
- 2. camera (optional)
- 3. camera status light (optional)
- 4. display

- 5. power button
- 6. HDMI connector
- 7. USB 3.0 connector
- 8. powered USB 3.0 connector





Regulatory Model : P14T, P19S Regulatory Type : P14T001, P19S001 2011 - 9

- 9. wireless switch
- 10. ExpressCard slot
- 11. fingerprint reader
- 12. touchpad buttons (2)
- 13. touchpad

- 14. contactless smart-card reader
- 15. keyboard
- 16. volume control buttons (3)
- 17. device status lights

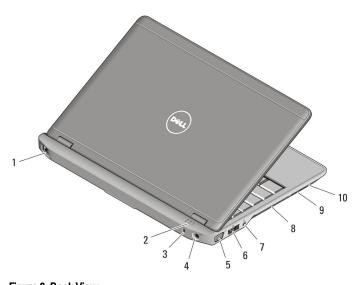


Figure 2. Back View

- 1. network connector
- 2. device status lights
- 3. security cable slot
- 4. power connector
- 5. VGA connector
- 6. eSATA/USB 2.0 connector

- 7. audio connector
- 8. cooling vents
- Secure Digital (SD) memory-card reader
- 10. smart card reader



WARNING: Do not block, push objects into, or allow dust to accumulate in the air vents. Do not store your Dell computer in a low-airflow environment, such as a closed briefcase, while it is running. Restricting the airflow can damage the computer or cause a fire. The computer turns on the fan when the computer gets hot. Fan noise is normal and does not indicate a problem with the fan or the computer.

Latitude E6330 Front and Back View

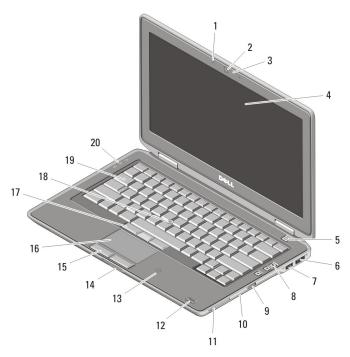


Figure 3. Front view

- 1. microphone
- 2. camera
- 3. camera status light
- 4. display
- 5. power button
- 6. eSATA/USB 2.0 connector
- 7. powered USB 3.0 connector
- 8. volume control buttons
- 9. wireless switch
- 10. optical drive
- 11. ExpressCard slot

- 12. fingerprint reader
- 13. contactless smart card reader
- 14. Secure Digital (SD) memory-card reader
- 15. touchpad buttons (2)
- 16. touchpad
- 17. trackstick buttons (3)
- 18. trackstick
- 19. keyboard
- 20. device status lights

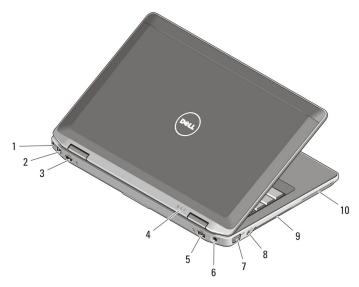


Figure 4. Back view

- 1. security cable slot
- 2. network connector
- 3. mini HDMI connector
- 4. device status lights
- 5. USB 3.0 connector

- 6. power connector
- 7. VGA connector
- 8. audio connector
- 9. cooling vents
- 10. smart card slot

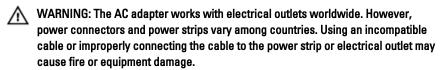


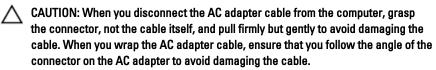
MARNING: Do not block, push objects into, or allow dust to accumulate in the air vents. Do not store your Dell computer in a low-airflow environment, such as a closed briefcase, while it is running. Restricting the airflow can damage the computer or cause a fire. The computer turns on the fan when the computer gets hot. Fan noise is normal and does not indicate a problem with the fan or the computer.

Quick Setup



MARNING: Before you begin any of the procedures in this section, read the safety information that shipped with your computer. For additional best practices information, see www.dell.com/regulatory_compliance.





NOTE: Some devices may not be included if you did not order them.

1. Connect the AC adapter to the AC adapter connector on the computer and to the electrical outlet.

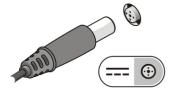


Figure 5. AC Adapter

2. Connect the network cable (optional).

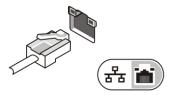


Figure 6. Network Connector

3. Connect USB devices, such as a mouse or keyboard (optional).

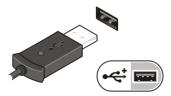


Figure 7. USB Connector

4. Open the computer display and press the power button to turn on the computer.



Figure 8. Power Button



NOTE: It is recommended that you turn on and shut down your computer at least once before you install any cards or connect the computer to a docking device or other external device, such as a printer.

Specifications



Power

NOTE: Offerings may vary by region. The following specifications are only those required by law to ship with your computer. For more information regarding the configuration of your computer, click $\mathbf{Start} \to \mathbf{Help}$ and $\mathbf{Support}$ and select the option to view information about your computer.

AC Adapter	65 W and 90 W	
	NOTE: 65 W AC adapter is available only for computers with integrated video card.	
Input voltage	100 VAC to 240 VAC	
Coin-cell battery	3 V CR2032 lithium coin cell	
Physical		
Latitude E6230		
Height	22.40 mm to 24.70 mm (0.88 inch to 0.97 inch)	
Width	309.00 mm (12.16 inches)	
Depth	226.00 mm (8.89 inches)	
Weight	1.70 kg (3.75 lbs)	

25.40 mm to 30.10 mm (1.00 inch to 1.19 inches)

Latitude E6330 Height

Physical		
Width	335.00 mm (13.19 inches)	
Depth	223.00 mm (8.78 inches)	
Weight	2.10 kg (4.63 lbs)	

Environmental

Operating Temperature:

Latitude E6230 10 °C to 35 °C (50 °F to 95 °F)

Latitude E6330 0 °C to 35 °C (32 °F to 95 °F)

Information para NOM (únicamente para México)

Voltaje de alimentación 100 V CA – 240 V CA

Frecuencia 50 Hz – 60 Hz
Consumo eléctrico 1,50 A~2,50 A
Voltaje de salida 19,50 V de CC
Intensidad de salida 3,34 A/4,62 A

Finding More Information and Resources

See the safety and regulatory documents that shipped with your computer and the regulatory compliance website at **www.dell.com/regulatory_compliance** for more information on:

- Safety best practices
- Regulatory certification
- Ergonomics

See www.dell.com for additional information on:

- Warranty
- Terms and Conditions (U.S. only)
- End User License Agreement

Additional information on your product is available at **support.dell.com/manuals**.

Information in this publication is subject to change without notice.

© 2011 Dell Inc. All rights reserved.

Reproduction of these materials in any manner whatsoever without the written permission of Dell Inc. is strictly forbidden.

Trademarks used in this text: Dell™, the DELL logo, Dell Precision™, Precision ON™, ExpressCharge™, Latitude™, Latitude ON™, OptiPlex™, Vostro™, and Wi-Fi Catcher™ are trademarks of Dell Inc. Intel®, Pentium®, Xeon®, Core™, Atom™, Centrino®, and Celeron® are registered trademarks or trademarks of Intel Corporation in the U.S. and other countries. AMD® is a registered trademark and AMD Opteron™, AMD Phenom™, AMD Sempron™, AMD Athlon™, ATI Radeon™, and ATI FirePro™ are trademarks of Advanced Micro Devices, Inc. Microsoft®, Windows®, MS-DOS®, Windows Vista®, the Windows Vista start button, and Office Outlook® are either trademarks or registered trademarks of Microsoft Corporation in the United States and/or other countries. Blu-ray Disc™ is a trademark owned by the Blu-ray Disc Association (BDA) and licensed for use on discs and players. The Bluetooth® word mark is a registered trademark and owned by the Bluetooth® SIG, Inc. and any use of such mark by Dell Inc. is under license. Wi-Fi® is a registered trademark of Wireless Ethernet Compatibility Alliance, Inc.

Other trademarks and trade names may be used in this publication to refer to either the entities claiming the marks and names or their products, Dell Inc. disclaims any proprietary interest in trademarks and trade names other than its own.