
### APPENDIX I PHOTOGRAPHS OF TEST SETUP


### **Conducted Emission Set Up Photo**





Radiated Emission Set up Photos For P40G 9kHz ~ 30MHz








# $30 MHz \sim 1 GHz$









For P22S 9kHz ~ 30MHz







#### $30 MHz \sim 1 GHz$







# **Powerline Conducted Emissions Setup Photos**



