

#### **12. SETUP PHOTOS**


## ANTENNA PORT CONDUCTED RF MEASUREMENT SETUP



FCC ID: DKNCR90


### **RADIATED RF MEASUREMENT SETUP**







#### RADIATED RF MEASUREMENT SETUP (BELOW 1 GHz)







#### POWERLINE CONDUCTED EMISSIONS MEASUREMENT SETUP





#### **DYNAMIC FREQUENCY SELECTION MEASUREMENT SETUP**





# **END OF REPORT**

Page 734 of 734