

17. SETUP PHOTOS

ANTENNA PORT CONDUCTED RF MEASUREMENT SETUP




RADIATED RF MEASUREMENT SETUP (BELOW 1 GHz)






RADIATED RF MEASUREMENT SETUP (ABOVE 1 GHz)




This report shall not be reproduced except in full, without the written approval of UL Verification Services Inc.



REPORT NO: 15U20962-E2V2 DATE: October 9, 2015 MODEL ID: ID:091 FCC:DKN-MJS79

POWERLINE CONDUCTED EMISSIONS MEASUREMENT SETUP





END OF REPORT