


Figure 2



Test Setup for RF Output Power Test



Figure 3




Test Setup for Frequency Stability Test



Test Setup for Frequency Stability Test











Test Setup for Radiated Emissions, 30MHz to 1GHz - Vertical Polarization





Test Setup for Radiated Emissions, Above 1GHz – Horizontal Polarization



Test Setup for Radiated Emissions, Above 1GHz – Vertical Polarization