FCC ID: CINUB-1000

## TABLE OF CONTENTS LIST

### TEST REPORT CONTAINING:

PAGE	1 GENERAL INFORMATION & TECHNICAL DESCRIPTION
PAGE	2TECHNICAL DESCRIPTION & RF OUTPUT POWER
PAGE	3MODULATION CHARACTERISTICS &
	AUDIO FREQUENCY RESPONSE GRAPH
	MODULATION LIMITING PLOT - 300 Hz
PAGE	4MODULATION LIMITING PLOT - 2500 Hz
	MODULATION LIMITING PLOT - 15000 Hz
PAGE	5OCCUPIED BANDWIDTH AND OCCUPIED BANDWIDTH PLOT
PAGE	6RADIATED EMISSIONS TEST DATA
PAGE	6METHOD OF MEASURING RADIATED SPURIOUS EMISSIONS
PAGE	7FREQUENCY STABILITY TEST DATA
PAGE	8-11EQUIPMENT LIST

### EXHIBITS CONTAINING:

EXHIBIT	1FCC ID LABEL SAMPLE & ID LABEL LOCATION
EXHIBIT	2BLOCK DIAGRAM
EXHIBIT	3SCHEMATICS
EXHIBIT	4ALIGNMENT PROCEDURE
EXHIBIT	5CIRCUIT DESCRIPTION
EXHIBIT	6USER'S MANUAL
EXHIBIT	7TEST SET UP PHOTOGRAPH
EXHIBIT	8EXTERNAL PHOTOGRAPHS
EXHIBIT	9INTERNAL PHOTOGRAPHS
EXHIBIT	10PARTS LIST

APPLICANT: CHIAYO ELECTRONICS CO., LTD.

FCCID: CINUB-1000

REPORT #: C\CHIAYOCIN\274UT3\274UT3TestReport.doc

TABLE OF CONTENTS

# $\frac{\texttt{GENERAL} \quad \texttt{INFORMATION} \quad \texttt{REQUIRED}}{\texttt{FOR} \quad \texttt{TYPE} \quad \texttt{ACCEPTANCE}}$

2.1033(c)(1) CHIAYO ELECTRONICS CO., LTD. will manufacture

2.1033(c)(2) the UB-1000 in quantity, for use under FCC RULES PART 74.801, LOW POWER AUXILIARY STATIONS.

CHIAYO ELECTRONICS CO., LTD. 30, LANE 27, SEC. 4, JEN AI ROAD TAIPEI, TAIWAN R.O.C.,

#### 2.1033 TECHNICAL DESCRIPTION

- (c)(3) Instruction book. The instruction manual is included as Exhibit 6.
- (c)(4) Type of Emission: 130K0F3E

Bn = 2M + 2DK

M = 20000

D = 45kHz(Peak Deviation)

K = 1

Bn = 2(20k) + 2(45k)(1) = 130k

ALLOWED AUTHORIZED BANDWIDTH = 200kHz. 74.861(e)(5)

- (c)(5) Frequency Range: Part 74: 614-806 MHz
- (c)(6) Power Range and Controls: UNIT has no controls.
- (c)(7) Maximum Output Power Rating: See Next Page.
- (c)(8) DC Voltages and Current into Final Amplifier:

FINAL AMPLIFIER ONLY

9.0V BATTERY

Vce = 9.0 Volts

Ice = 13.5 mA

- (c)(9) Tune-up procedure. The tune-up procedure is given in page 4.
- (c)(10) Complete Circuit Diagrams: The circuit diagram is included as EXHIBIT # 3. The block diagram is included as EXHIBIT #2.

APPLICANT: CHIAYO ELECTRONICS CO., LTD.

FCCID: CINUB-1000

REPORT #: C\CHIAYOCIN\274UT3\274UT3TestReport.doc

- 2.1033(c)11) Photo or Drawing of Label and sketch of location:
  See EXHIBIT # 1.
- 2.1033(c)12) Photos of Equipment: See EXHIBIT #'S 8-9.
  - (c)(13) Description of all circuitry and devices provided for determining and stabilizing frequency.

Description of any circuits or devices employed for suppression of spurious radiation, for limiting modulation, and for limiting power.

This circuitry is described on page 5.

Limiting Modulation:

The transmitter audio circuitry is contained in IC101, IC102 and IC103.

Limiting Power:

There is no provision for limiting power.

- (13) Digital modulation. This unit does not use digital modulation.
- 2.1033(c)(14) The data required by 2.1046 through 2.1057 is submitted below.
- 2.1046 RF power output.

RF power measured is:

OUTPUT POWER: .008 WATTS ERP

RF power output procedure is TIA/EIA 603 substitution method.

### AUDIO LOW PASS FILTER

The audio low pass filter is not required in this unit.

This unit has no modulation limiter and relies on the fact that the microphones physical properties limits the amplitude.

APPLICANT: CHIAYO ELECTRONICS CO., LTD.

FCCID: CINUB-1000

REPORT #: C\CHIAYOCIN\274UT3\274UT3TestReport.doc

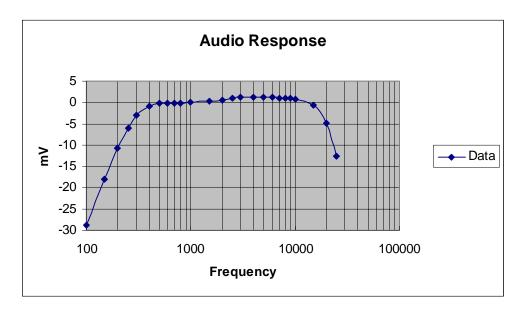
Page 2 of 11

### 2.1047(a)(b) Modulation characteristics:

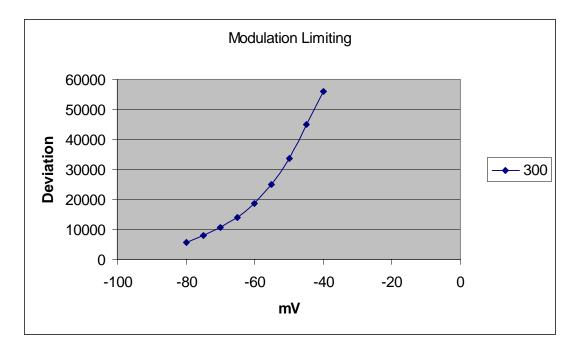
#### AUDIO FREQUENCY RESPONSE

The audio frequency response was measured in accordance with TIA/EIA Specification 603. The audio frequency response curve is shown below.

AUDIO FREQUENCY RESPONSE GRAPH



MODULATION LIMITING PLOT - 300 Hz



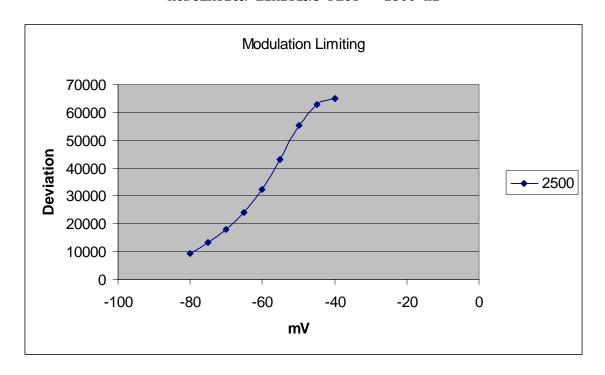
APPLICANT: CHIAYO ELECTRONICS CO., LTD.

FCCID: CINUB-1000

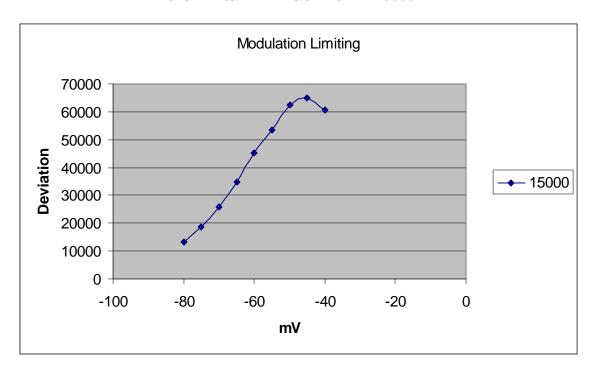
REPORT #: C\CHIAYOCIN\274UT3\274UT3TestReport.doc

Page 3 of 11

### MODULATION LIMITING PLOT - 2500 Hz



MODULATION LIMITING PLOT - 15000 Hz



APPLICANT: CHIAYO ELECTRONICS CO., LTD.

FCCID: CINUB-1000

REPORT #: C\CHIAYOCIN\274UT3\274UT3TestReport.doc

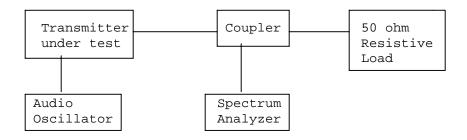
Page 4 of 11

#### 2.1049(c) Occupied Bandwidth:

Data in the plots show that all sidebands between 50 & 100% for the authorized bandwidth are attenuated by at least 25dB. From 100 to 250% of the authorize3d bandwidth they are attenuated by at least 35dB and beyond 250% 43 log (Po) dB. The plot shows the transmitter modulated with 15000 Hz(the highest modulation frequency), adjusted for 50% modulation plus 16 dB. The spectrum analyzer was set with the unmodulated carrier at the top of the screen. The test procedure diagram and occupied bandwidth plots follow.

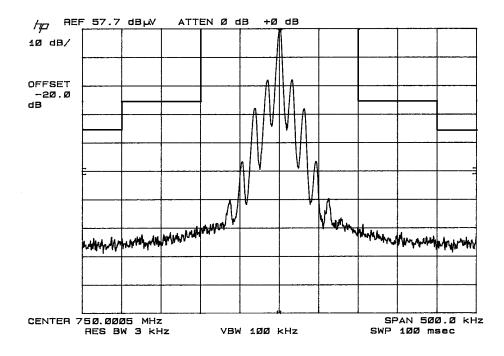
Wireless Microphone transmitter:

Test procedure diagram



REQUIREMENT: PART 74: 200kHz EMISSION BANDWIDTH.

#### OCCUPIED BANDWIDTH PLOT



APPLICANT: CHIAYO ELECTRONICS CO., LTD.

FCCID: CINUB-1000

REPORT #: C\CHIAYOCIN\274UT3\274UT3TestReport.doc

Page 5 of 11

2.1051 Spurious emissions at antenna terminals (conducted):
Not Applicable no antenna connector.

2.1053(a)(b) Field strength of spurious emissions:

NAME OF TEST: RADIATED SPURIOUS EMISSIONS

REQUIREMENTS: Emissions must be 43 +10log(Po) dB below the

mean power output of the transmitter.

 $43 + 10 \log(0.008) = 22.03 \text{ dB}$ 

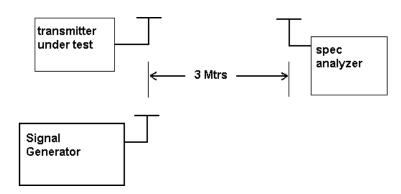
TEST DATA:

Emission	dВ	
Frequency	Below	dBm
$\mathtt{MHz}$	Carrier	
740.00	0	9
1,480.00	42	-33
2,220.00	33	-24
2,960.00	57	-48
3,700.00	57	-48
4,440.00	55	-46
750.00	0	9
1,500.00	43	-34
2,250.00	31	-22
3,000.00	59	-50
763.00	0	9
1,526.00	48	-39
2,289.00	28	-19
3,052.00	60	-51

NOTE: Several channels of the wireless microphone were examined from 614-806 MHz and the worst case channels are reported above.

METHOD OF MEASUREMENT: This test was conducted per TIA/EIA STANDARD 603 using the substitution method. The spectrum was scanned from 30 to at least the tenth harmonic of the fundamental using a HP model 8566B spectrum receiver and an appropriate antenna. Measurements were made at the open field test site of TIMCO ENGINEERING INC. located at 849 NW SR 45 Newberry, Florida 32669.

Method of Measuring Radiated Spurious Emissions



APPLICANT: CHIAYO ELECTRONICS CO., LTD.

FCCID: CINUB-1000

REPORT #: C\CHIAYOCIN\274UT3\274UT3TestReport.doc

Page 6 of 11

\_\_\_\_\_\_

Temperature and voltage tests were performed to verify that the frequency remains within the .0050%,(50 ppm)(74.861 e.4) specification limit.

The test was conducted as follows: The transmitter was placed in the temperature chamber at 25 degrees C and allowed to stabilize for one hour. The transmitter was keyed ON for one minute during which four frequency readings were recorded at 15-second intervals. The worse case number was taken for temperature plotting. The assigned channel frequency was considered to be the reference frequency. The temperature was then reduced to -30 degrees C after which the transmitter was again allowed to stabilize for one hour. The transmitter was keyed ON for one minute, and again frequency readings were noted at 15-second intervals. The worst-case number was recorded for temperature plotting. This procedure was repeated in 10-degree increments up to +50 degrees C.

#### MEASUREMENT DATA:

Assigned Frequency (Ref. Frequency): 759.000 139

TE	CMPERAT	URE 9	°C	FREQUEN	CY MHz	PPM
	-30			758.998	451	-2.22
	-20			759.001	073	+1.23
	-10			759.003	379	+4.27
	0			759.003	952	+5.02
	10			759.003	456	+4.37
	20			759.001	136	+1.31
	30			758.999	515	-0.82
	40			758.997	280	-3.77
	50			758.994	887	-6.92
END	POINT	2.55	VDC	759.000	166	0.04

APPLICANT: CHIAYO ELECTRONICS CO., LTD.

FCCID: CINUB-1000

REPORT #: C\CHIAYOCIN\274UT3\274UT3TestReport.doc

Page 7 of 11

# **EMC Equipment List**

	DEVICE	MFGR	MODEL	SERNO	CAL/CHAR DATE	DUE DATE or STATUS
X	3-Meter OATS	TEI	N/A	N/A	Listed 1/13/03	1/13/06
	3/10-Meter OATS	TEI	N/A	N/A	Listed 3/26/01	3/26/04
	Receiver, Beige Tower Spectrum Analyzer	НР	8566B Opt 462	3138A07786 3144A20661	CAL 8/31/01	8/31/03
	RF Preselector	НР	85685A	3221A01400	CAL 8/31/01	8/31/03
	Quasi-Peak Adapter	НР	85650A	3303A01690	CAL 8/31/01	8/31/03
X X	Receiver, Blue Tower Spectrum Analyzer	НР	8568B	2928A04729 2848A18049	CAL 4/15/03	4/15/05
X	RF Preselector	НР	85685A	2926A00983	CAL 4/15/03	4/15/05
X	Quasi-Peak Adapter	НР	85650A	2811A01279	CAL 4/15/03	4/15/05
	Receiver, Silver/Grey Tower					
	Spectrum Analyzer	НР	8566B Opt 462	3552A22064 3638A08608	CAL 10/14/02	10/14/04
	RF Preselector	HP	85685A	2620A00294	CAL 10/14/02	10/14/04
	Quasi-Peak Adapter	HP	85650A	3303A01844	CAL 10/14/02	10/14/04
	Preamplifier	НР	8449B	3008A01075	CHAR 1/28/02	1/28/04
X	Biconnical Antenna	Electro-Metrics	BIA-25	1171	CAL 4/26/01	4/26/03
	Biconnical Antenna	Eaton	94455-1	1096	CAL 10/1/01	10/1/03
	Biconnical Antenna	Eaton	94455-1	1057	CAL 3/18/03	3/18/05
	BiconiLog Antenna	EMCO	3143	9409-1043		
X	Log-Periodic Antenna	Electro-Metrics	LPA-25	1122	CAL 10/2/01	10/2/03
	Log-Periodic Antenna	Electro-Metrics	EM-6950	632	CHAR 10/15/01	10/15/03

APPLICANT: CHIAYO ELECTRONICS CO., LTD.

FCCID: CINUB-1000

REPORT #: C\CHIAYOCIN\274UT3\274UT3TestReport.doc

Page 8 of 11

	DEVICE	MFGR	MODEL	SERNO	CAL/CHAR DATE	DUE DATE or STATUS
	Log-Periodic Antenna	Electro-Metrics	LPA-30	409	CAL 3/4/03	3/4/05
	Dipole Antenna Kit	Electro-Metrics	TDA-30/1-4	152	CAL 3/21/01	3/21/04
	Dipole Antenna Kit	Electro-Metrics	TDA-30/1-4	153	CAL 9/26/02	9/26/05
	Double-Ridged Horn Antenna	Electro-Metrics	RGA-180	2319	CAL 2/17/03	2/17/05
	Horn Antenna	Electro-Metrics	EM-6961	6246	CAL 3/31/03	3/31/05
	Horn Antenna	ATM	19-443-6R	None	No Cal Required	
	Passive Loop Antenna	EMC Test Systems	EMCO 6512	9706-1211	CHAR 7/10/01	7/10/03
	Line Impedance Stabilization	Electro-Metrics	ANS-25/2	2604	CAL 10/9/01	10/9/03
	Line Impedance Stabilization	Electro-Metrics	EM-7820	2682	CAL 3/12/03	3/12/05
	Termaline Wattmeter	Bird Electronic Corporation	611	16405	CAL 5/25/99	5/25/01
	Termaline Wattmeter	Bird Electronic Corporation	6104	1926	CHAR 12/12/01	12/12/03
	Oscilloscope	Tektronix	2230	300572	CHAR 2/1/01	2/1/03
	System One	Audio Precision	System One	SYS1-45868	CHAR 4/25/02	4/25/04
	Temperature Chamber	Tenney Engineering	TTRC	11717-7	CHAR 1/22/02	1/22/04
	AC Voltmeter	HP	400FL	2213A14499	CAL 10/9/01	10/9/03
	AC Voltmeter	HP	400FL	2213A14261	CHAR 10/15/01	10/15/03
	AC Voltmeter	HP	400FL	2213A14728	CHAR 10/15/01	10/15/03
X	Digital Multimeter	Fluke	77	35053830	CHAR 1/8/02	1/8/04
	Digital Multimeter	Fluke	77	43850817	CHAR 1/8/02	1/8/04
	Digital Multimeter	HP	E2377A	2927J05849	CHAR 1/8/02	1/8/04
	Multimeter	Fluke	FLUKE-77-3	79510405	CHAR 9/26/01	9/26/03

FCCID: CINUB-1000

REPORT #: C\CHIAYOCIN\274UT3\274UT3TestReport.doc

Page 9 of 11

	DEVICE	MFGR	MODEL	SERNO	CAL/CHAR DATE	DUE DATE or STATUS
	Peak Power Meter	НР	8900C	2131A00545	CHAR 1/26/01	1/26/03
	Power Meter	HP	432A	1141A07655	CAL 4/15/03	4/15/05
	Power Meter And Sensor	Bird	4421-107 4022	0166 0218	CAL 4/16/03	4/16/05
	Power Sensor	HP	478A	72129	CAL 4/15/03	4/15/05
	Digital Thermometer	Fluke	2166A	42032	CAL 1/16/02	1/16/04
	Thermometer	Traulsen	SK-128		CHAR 1/22/02	1/22/04
	Thermometer	Extech	4028	14871-2	CAL 3/7/03	3/7/05
X	Hygro-Thermometer	Extech	445703	0602	CAL 10/4/02	10/4/04
	Frequency Counter	HP	5352B	2632A00165	CAL 11/28/01	11/28/03
	Frequency Counter	HP	5385A	2730A03025	CAL 3/7/03	3/7/05
	Power Sensor	Agilent Technologies	84811A	2551A02705	CHAR 1/26/01	1/26/03
	Service Monitor	IFR	FM/AM 500A	5182	CAL 11/22/00	11/22/02
	Comm. Serv. Monitor	IFR	FM/AM 1200S	6593	CAL 5/12/02	5/12/04
	Signal Generator	HP	8640B	2308A21464	CAL 2/15/02	2/15/04
	Sweep Generator	Wiltron	6648	101009	CAL 4/15/03	4/15/05
	Sweep Generator	Wiltron	6669M	007005	CAL 3/3/03	3/3/05
	Modulation Analyzer	HP	8901A	3435A06868	CAL 9/5/01	9/5/03
	Modulation Meter	Boonton	8220	10901AB	CAL 4/15/03	4/15/05
	Near Field Probe	HP	HP11940A	2650A02748	CHAR 2/1/01	2/1/03
	Band Reject Filter	Lorch Microwave	5BR4-2400/ 60-N	Z1	CHAR 3/2/01	3/2/03
	Band Reject Filter	Lorch Microwave	6BR6-2442/ 300-N	Z1	CHAR 3/2/01	3/2/03

FCCID: CINUB-1000

REPORT #: C\CHIAYOCIN\274UT3\274UT3TestReport.doc

Page 10 of 11

DEVICE	MFGR	MODEL	SERNO	CAL/CHAR DATE	DUE DATE or STATUS
Band Reject Filter	Lorch Microwave	5BR4-10525/ 900-S	Z1	CHAR 3/2/01	3/2/03
High Pass Filter	Microlab	HA-10N		CHAR 10/4/01	10/4/03
High Pass Filter	Microlab	HA-20N		CHAR 2/7/03	2/7/05
Audio Oscillator	HP	653A	832-00260	CHAR 3/1/01	3/1/03
Frequency Counter	НР	5382A	1620A03535	CHAR 3/2/01	3/2/03
Frequency Counter	НР	5385A	3242A07460	CAL 3/7/03	3/7/05
Preamplifier	HP	8449B-H02	3008A00372	CHAR 3/4/01	3/4/03
Amplifier	HP	11975A	2738A01969	CHAR 3/1/01	3/1/03
Egg Timer	Unk			CHAR 8/31/01	8/31/03
Measuring Tape, 20M	Kraftixx	0631-20		CHAR 2/1/02	2/1/04
Measuring Tape, 7.5M	Kraftixx	7.5M PROFI		2/1/02	2/1/04
Coaxial Cable #51	Insulated Wire Inc.	NPS 2251- 2880	Timco #51	CHAR 1/23/02	1/23/04
Coaxial Cable #64	Semflex Inc.	60637	Timco #64	CHAR 1/24/02	1/24/04
Coaxial Cable #65	General Cable Co.	E9917 RG233/U	Timco #65	CHAR 1/23/02	1/23/04
Coaxial Cable #106	Unknown	Unknown	Timco #106	CHAR 1/23/02	1/23/04

FCCID: CINUB-1000

REPORT #: C\CHIAYOCIN\274UT3\274UT3TestReport.doc

Page 11 of 11