


APPENDIX B – PHOTOGRAPHS OF TEST SET-UP

The **Conducted Test Picture** and **Radiated Test Picture** and show the worst-case configuration and cable placement.



• Radiation hazard Test Picture



Daewoo Electronics Corporation FCC ID: C5F7NF9GMO900N

Page 44 of 66











Daewoo Electronics Corporation FCC ID: C5F7NF9GMO900N

Page 45 of 66



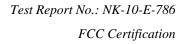


Radiated Test Picture – 30 MHz ~ 1 GHz (Front)

• Radiated Test Picture – 30 MHz ~ 1 GHz (Rear)



Daewoo Electronics Corporation FCC ID: C5F7NF9GMO900N








Radiated Test Picture (0.15 MHz~30 MHz)

• Radiated Test Picture (1 GHz~18 GHz)



Daewoo Electronics Corporation FCC ID: C5F7NF9GMO900N