


## **APPENDIX B – PHOTOGRAPHS OF TEST SET-UP**

The **Conducted Test Picture** and **Radiated Test Picture** and show the worst-case configuration and cable placement.




• Radiation hazard Test Picture



Daewoo Electronics Corporation FCC ID: C5F7NF86MO900P


Page 44 of 62





• Conducted Test Picture (Front)



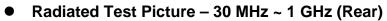


Daewoo Electronics Corporation FCC ID: C5F7NF86MO900P





## Radiated Test Picture – 30 MHz ~ 1 GHz (Front)






Daewoo Electronics Corporation FCC ID: C5F7NF86MO900P





• Radiated Test Picture (0.15 MHz~30 MHz)





Daewoo Electronics Corporation FCC ID: C5F7NF86MO900P