


# APPENDIX B - PHOTOGRAPHS OF TEST SET-UP

The **Conducted Test Picture** and **Radiated Test Picture** and show the worst-case configuration and cable placement.





### Operating Frequency Test Picture





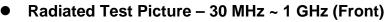
### Conducted Test Picture (Front)



## • Conducted Test Picture (Rear)










## Radiated Test Picture – 30 MHz ~ 1 GHz (Rear)










## Radiated Test Picture (1 GHz~25 GHz)



Daewoo Electronics Corporation FCC ID: C5F7NF6LMO700N