


APPENDIX B - PHOTOGRAPHS OF TEST SET-UP

The **Conducted Test Picture** and **Radiated Test Picture** and show the worst-case configuration and cable placement.






• Operating Frequency Test Picture










• Conducted Test Picture (Rear)



Daewoo Electronics Corporation FCC ID:C5F7NF6LMO600N







■ Radiated Test Picture – 30MHz ~ 1GHz (Rear)



Daewoo Electronics Corporation FCC ID:C5F7NF6LMO600N





