

APPENDIX B – PHOTOGRAPHS OF TEST SET-UP

The **Conducted Test Picture** and **Radiated Test Picture** and show the worst-case configuration and cable placement.



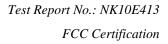
Radiation hazard Test Picture






Daewoo Electronics Corporation FCC ID: C5F7NF1MMO110N


Page 44 of 62





• Conducted Test Picture (Front)





Daewoo Electronics Corporation FCC ID: C5F7NF1MM0110N


Page 45 of 62





Radiated Test Picture – 30 MHz ~ 1 GHz (Front)

• Radiated Test Picture – 30 MHz ~ 1 GHz (Rear)




Daewoo Electronics Corporation FCC ID: C5F7NF1MMO110N Page 46 of 62





• Radiated Test Picture (0.15 MHz~30 MHz)



Daewoo Electronics Corporation FCC ID: C5F7NF1MMO110N