


APPENDIX B - PHOTOGRAPHS OF TEST SET-UP

The **Conducted Test Picture** and **Radiated Test Picture** and show the worst-case configuration and cable placement.

Radiation hazard Test Picture



Frequency measurement Test Picture





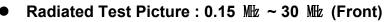
• Conducted Test Picture (Front)



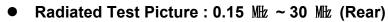
















● Radiated Test Picture: 30 Mb ~ 1 Gb (Front)



● Radiated Test Picture: 30 Mb ~ 1 Gb (Rear)







