


APPENDIX B – PHOTOGRAPHS OF TEST SET-UP

The **Conducted Test Picture** and **Radiated Test Picture** and show the worst-case configuration and cable placement.

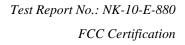



Radiation hazard Test Picture



Daewoo Electronics Corporation FCC ID: C5F7NF1CM0800N

Page 44 of 62





• Conducted Test Picture (Front)





• Conducted Test Picture (Rear)


Daewoo Electronics Corporation FCC ID: C5F7NF1CM0800N

Page 45 of 62



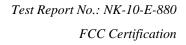


Radiated Test Picture – 30 MHz ~ 1 GHz (Front)



Daewoo Electronics Corporation FCC ID: C5F7NF1CM0800N

Page 46 of 62








Radiated Test Picture (0.15 MHz~30 MHz)

• Radiated Test Picture (1 GHz~18 GHz)



Daewoo Electronics Corporation FCC ID: C5F7NF1CM0800N